INTERSCHOLASTIC ATHLETIC OPP 2012 - 201	PORTUNI 13 School Y		FORM 5.1									
Page 1 - Section 1:	General I	nformation			Ver 5	5.1						
LEA & Scho	ool Inform	ation										
LEA Name:			Erie City Sl	D								
LEA Address:		148 W	21st St Erie,	PA 16502								
LEA AUN:			105252602	2								
School Name:			Central HS	;								
School Address:		3325 Che	ry St Erie, PA	16508-260	6							
School Number:			7294									
School En	rollment	Data										
		Grade	Boys	Girls	Total							
		7th	0	0	0							
		8th	0	0	0							
		9th	177	136	313							
		10th	148	158	306							
		11th	130	99	229							
		12th	131	110	241							
Total 586 503 1089 Contact Information												
Name of LEAs Title IX Compliance Officer:	mormati	511										
Telephone Number:					Extension:							
Email Address:												
Email Address: Gregory Holland												
Telephone Number: 814-874-6245 Extension:												
Email Address:	gholland	eriesd.org										
Interscholastic Team Sponsorship												
Does This School Sponsor Any Interscholastic Athletic Teams? (Yes or No) Yes												
If Your Answer To The Above Question Is No, Stop! If You Have Athletes Playing For Another School, Please Explain On Page 4. Otherwise, You Do Not Need To Complete The Remainder Of The Survey For This School. Please Submit Per The Instructions Provided.												

	School: C	entral HS - 7	7294							Page 2 ·	Section 1	Team Info	rmatio	n							LEA: Erie	City SD - 1	05252602				
						TEA	Page 2 - Section 1: Team Information EAM MEMBERSHIP ason(s) Team Competes Total Number of Competitions Scheduled Per Season Total Number of Competitions Played Season														COACHES	& TRAINE	RS				
Sport	s/Girls	Level	(As Of The	umber of Par Day Of The Fir am Competiti	st Scheduled						-		Compe	etitions S	chedul	ed C	Competit	ons Play			ABER OF CO			ATHL	ETIC TRAINE	IME SPENT BY R WITH EACH	TEAM
	Boys/	Ĕ	Boys	Girls	TOTAL	F	w	s	Year Established ¹	Year of Demotion	Year of Elimination	Year of Reinstatement	F	w	S To	otal	FW	s	Total		ead Part Time		stant Part Time	Trainer 1 100.00%	Trainer 2 0.00%	Trainer 3 0.00%	Trainer 4 0.00%
Baseball	Boys	Varsity	22		22			Yes	1960	Demotion	Limitation	Remstatement			18 1	8		16	16	1		1		10.00%	0.00%	0.00%	0.00%
Basketball	Boys	Varsity	16		16		Yes		1960					22	2	22	22		22	1		1		10.00%	0.00%	0.00%	0.00%
Bowling	Boys	Varsity			0											0			0					0.00%	0.00%	0.00%	0.00%
Cross Country	Boys	Varsity	9		9	Yes			1960				9			9	9		9	1				1.00%	0.00%	0.00%	0.00%
Football	Boys	Varsity	44		44	Yes			1960				10		1	0	10		10	1		3		20.00%	0.00%	0.00%	0.00%
Golf	Boys	Varsity	7		7	Yes							6			6	6		6	1				0.00%	0.00%	0.00%	0.00%
Lacrosse	Boys	Varsity			0											0			0					0.00%	0.00%	0.00%	0.00%
Rifle	Boys	Varsity			0											0			0					0.00%	0.00%	0.00%	0.00%
Soccer	Boys	Varsity	24		24	Yes			1985				18		1	.8	18		18	1		1		5.00%	0.00%	0.00%	0.00%
Swimming and Diving	Boys	Varsity	9		9		Yes		1960					16	1	16	16		16	1				1.00%	0.00%	0.00%	0.00%
Tennis	Boys	Varsity			0											0			0					0.00%	0.00%	0.00%	0.00%
Track & Field (Indoor)	Boys	Varsity			0											0			0					0.00%	0.00%	0.00%	0.00%
Track & Field (Outdoor)	Boys	Varsity	26		26			Yes	1960					1	14 1	4		14	14	1		1		5.00%	0.00%	0.00%	0.00%
Volleyball	Boys	Varsity			0										1	0			0					0.00%	0.00%	0.00%	0.00%
Water Polo	Boys	Varsity			0											0			0					0.00%	0.00%	0.00%	0.00%
Wrestling	Boys	Varsity	18		18		Yes		1960					20	2	20	20		20	1		1		5.00%	0.00%	0.00%	0.00%
Baseball	Boys	Jr Varsity	13		13			Yes						-	15 1	.5		18	18	1				0.00%	0.00%	0.00%	0.00%
Basketball	Boys	Jr Varsity	12		12		Yes							22	2	22	22		22	1				0.00%	0.00%	0.00%	0.00%
Bowling	Boys	Jr Varsity			0											0			0					0.00%	0.00%	0.00%	0.00%
Cross Country	Boys	Jr Varsity			0									_		0			0					0.00%	0.00%	0.00%	0.00%
Football	Boys	Jr Varsity	18		18	Yes								8		8	8		8	1		1		0.00%	0.00%	0.00%	0.00%
Golf	Boys	Jr Varsity			0										1	0			0					0.00%	0.00%	0.00%	0.00%
Lacrosse	Boys	Jr Varsity			0											0			0	ļ				0.00%	0.00%	0.00%	0.00%
Rifle	Boys	Jr Varsity			0											0			0	I				0.00%	0.00%	0.00%	0.00%
Soccer	Boys	Jr Varsity	14		14	Yes								12			12		12	1				0.00%	0.00%	0.00%	0.00%
Swimming and Diving	Boys	Jr Varsity			0											0			0					0.00%	0.00%	0.00%	0.00%
Tennis	Boys	Jr Varsity			0											0			0	<u> </u>				0.00%	0.00%	0.00%	0.00%
Track & Field (Indoor)	Boys	Jr Varsity			0											0			0					0.00%	0.00%	0.00%	0.00%
Track & Field (Outdoor)	Boys	Jr Varsity			0										1				0					5.00%	0.00%	0.00%	0.00%
Volleyball	Boys	Jr Varsity			0											0			0					0.00%	0.00%	0.00%	0.00%
Water Polo	Boys	Jr Varsity			0									42		0			0					0.00%	0.00%	0.00%	0.00%
Wrestling	Boys	Jr Varsity	6		6		Yes							12	1	2	12		12					0.00%	0.00%	0.00%	0.00%
Baseball	Boys	Freshman			0											0			0					0.00%	0.00%	0.00%	0.00%
Basketball	Boys	Freshman	11		11		Yes		2010					15	1	15	15		15	1				0.00%	0.00%	0.00%	0.00%
Bowling	Boys	Freshman			0											0			0					0.00%	0.00%	0.00%	0.00%
Cross Country	Boys	Freshman			0											0			0					0.00%	0.00%	0.00%	0.00%
Football	Boys	Freshman	16		16	Yes			2010					8		8	8		8					0.00%	0.00%	0.00%	0.00%

School: Central HS - 729	School	: Central	HS - 729
--------------------------	--------	-----------	----------

	School: C	entral HS - 7	7294							Page 2	- Section 1	: Team Info	ormati	ion								LEA: Erie	e City SD - 1	105252602	1			
	School: Central HS - 7294 Page 2 - Section 1: Team Information TEAM MEMBERSHIP Total Number of Participants (As Of The Day Of The First Scheduled Team Competition) Season(s) Team Competes Team History (Format =YYYY, e.g. 1955) Total Number of Competitions Scheduled Per Season Competition																				S & TRAINE	RS						
Sport	Boys/Girls	Level	(As Of The	Day Of The Fir	st Scheduled									petitio	ns Sche	-		otal Nu petition Sea	s Playe		NUN		ACHES PER 1	ream istant		ENTAGE OF TI ETIC TRAINEI Trainer 2		
	Boy		Boys	Girls	TOTAL	F	w	s	Year Established ¹	Year of Demotion	Year of Elimination	Year of Reinstatement	F	w	S	Total	F	w	s	Total			Full Time			0.00%	0.00%	0.00%
Golf	Boys	Freshman			0											0				0					0.00%	0.00%	0.00%	0.00%
Lacrosse	Boys	Freshman			0											0				0					0.00%	0.00%	0.00%	0.00%
Rifle	Boys	Freshman			0											0				0					0.00%	0.00%	0.00%	0.00%
Soccer	Boys	Freshman			0											0				0					0.00%	0.00%	0.00%	0.00%
Swimming and Diving	Boys	Freshman			0											0				0					0.00%	0.00%	0.00%	0.00%
Tennis	Boys	Freshman			0											0				0					0.00%	0.00%	0.00%	0.00%
Track & Field (Indoor)	Boys	Freshman			0											0				0					0.00%	0.00%	0.00%	0.00%
Track & Field (Outdoor)	Boys	Freshman			0											0				0					0.00%	0.00%	0.00%	0.00%
Volleyball	Boys	Freshman			0											0				0					0.00%	0.00%	0.00%	0.00%
Water Polo	Boys	Freshman			0											0				0					0.00%	0.00%	0.00%	0.00%
Wrestling	Boys	Freshman			0											0				0					0.00%	0.00%	0.00%	0.00%
Baseball	Boys	8th Grade			0											0				0					0.00%	0.00%	0.00%	0.00%
Basketball	Boys	8th Grade			0											0				0					0.00%	0.00%	0.00%	0.00%
Bowling	Boys	8th Grade			0											0				0					0.00%	0.00%	0.00%	0.00%
Cross Country	Boys	8th Grade			0											0				0					0.00%	0.00%	0.00%	0.00%
Football	Boys	8th Grade			0											0				0					0.00%	0.00%	0.00%	0.00%
Golf	Boys	8th Grade			0											0				0					0.00%	0.00%	0.00%	0.00%
Lacrosse	Boys	8th Grade			0											0				0					0.00%	0.00%	0.00%	0.00%
Rifle	Boys	8th Grade			0											0				0					0.00%	0.00%	0.00%	0.00%
Soccer	Boys	8th Grade			0											0				0					0.00%	0.00%	0.00%	0.00%
Swimming and Diving	Boys	8th Grade			0											0				0					0.00%	0.00%	0.00%	0.00%
Tennis	Boys	8th Grade			0											0				0					0.00%	0.00%	0.00%	0.00%
Track & Field (Indoor)	Boys	8th Grade			0											0				0					0.00%	0.00%	0.00%	0.00%
Track & Field (Outdoor)	Boys	8th Grade			0											0				0					0.00%	0.00%	0.00%	0.00%
Volleyball	Boys	8th Grade			0											0				0					0.00%	0.00%	0.00%	0.00%
Water Polo	Boys	8th Grade			0											0				0					0.00%	0.00%	0.00%	0.00%

School: Central HS - 729	Schoo	l: Cer	ntral F	I S - 7	29
--------------------------	-------	--------	---------	--------------------	----

	School: C	entral HS	7294							Page 2	Section 1	· Team Info	rmatie	on								City SD - 1	05252602				
	- School. C	Season(s) Team Team History																									
						Season(s) Team Team History Total Number of Total Number of Competes (Format = YYYY, e.g. 1955) Competitions Scheduled Competitions Played															COACHES	S & TRAINE	RS				
Sport	s/Girls	Level	(As Of The I		st Scheduled								Comp		Scheduled		petitior					ACHES PER T		ATHL	NTAGE OF TI ETIC TRAINEF	R WITH EACH	TEAM
	Boys/	Ľ	Boys	Girls	TOTAL	F	w	s	Year Established ¹	Year of Demotion	Year of Elimination	Year of Reinstatement	F	w	S Tota	il F	w	s	Total	Hea Full Time	ad Part Time		stant Part Time	Trainer 1 100.00%	Trainer 2 0.00%	Trainer 3 0.00%	Trainer 4 0.00%
Wrestling	Boys	8th Grade			0										0				0					0.00%	0.00%	0.00%	0.00%
Baseball	Boys	7th Grade			0										0				0					0.00%	0.00%	0.00%	0.00%
Basketball	Boys	7th Grade			0										0				0					0.00%	0.00%	0.00%	0.00%
Bowling	Boys	7th Grade			0										0				0					0.00%	0.00%	0.00%	0.00%
Cross Country	Boys	7th Grade			0										0				0					0.00%	0.00%	0.00%	0.00%
Football	Boys	7th Grade			0										0				0					0.00%	0.00%	0.00%	0.00%
Golf	Boys	7th Grade			0										0				0					0.00%	0.00%	0.00%	0.00%
Lacrosse	Boys	7th Grade			0										0				0					0.00%	0.00%	0.00%	0.00%
Rifle	Boys	7th Grade			0										0				0					0.00%	0.00%	0.00%	0.00%
Soccer	Boys	7th Grade			0										0				0					0.00%	0.00%	0.00%	0.00%
Swimming and Diving	Boys	7th Grade			0										0				0					0.00%	0.00%	0.00%	0.00%
Tennis	Boys	7th Grade			0										0				0					0.00%	0.00%	0.00%	0.00%
Track & Field (Indoor)	Boys	7th Grade			0										0				0					0.00%	0.00%	0.00%	0.00%
Track & Field (Outdoor)	Boys	7th Grade			0										0				0					0.00%	0.00%	0.00%	0.00%
Volleyball	Boys	7th Grade			0										0				0					0.00%	0.00%	0.00%	0.00%
Water Polo	Boys	7th Grade			0										0				0					0.00%	0.00%	0.00%	0.00%
Wrestling	Boys	7th Grade			0										0				0					0.00%	0.00%	0.00%	0.00%
Basketball	Girls	Varsity		14	14		Yes		1960					22	22		22		22	1		1		10.00%	0.00%	0.00%	0.00%
Bowling	Girls	Varsity		12	12		Yes			•				11	11		11		11	1				0.00%	0.00%	0.00%	0.00%
Competitive Spirit	Girls	Varsity			0										0				0					0.00%	0.00%	0.00%	0.00%
Cross Country	Girls	Varsity		11	11	Yes			1960				9		9	9			9	1				1.00%	0.00%	0.00%	0.00%
Field Hockey	Girls	Varsity			0										0				0					0.00%	0.00%	0.00%	0.00%
Golf	Girls	Varsity			0										0				0					0.00%	0.00%	0.00%	0.00%
Gymnastics	Girls	Varsity			0										0				0					0.00%	0.00%	0.00%	0.00%
Lacrosse	Girls	Varsity			0					·					0				0					0.00%	0.00%	0.00%	0.00%
Rifle	Girls	Varsity			0										0				0					0.00%	0.00%	0.00%	0.00%
Soccer	Girls	Varsity		18	18	Yes			1985				18		18				18	1		1		5.00%	0.00%	0.00%	0.00%
Softball, Fast Pitch	Girls	Varsity		16	16			Yes					16		16		-		16	1		1		5.00%	0.00%	0.00%	0.00%
Swimming and Diving	Girls	Varsity		11	11		Yes		1960		L			16	16		16		16	1				1.00%	0.00%	0.00%	0.00%
Tennis	Girls	Varsity		21	21	Yes							14		14	14			14	1				1.00%	0.00%	0.00%	0.00%
Track & Field (Indoor)	Girls	Varsity			0					l	,				0				0					0.00%	0.00%	0.00%	0.00%

	School: C	entral HS - 7	7294							Page 2 ·	Section 1	: Team Info	rmatio	on								LEA: Erie	City SD - 1	.05252602				
	Image: Season (s) Team Season (s) Team Team History Image: Season (s) Team Season (s) Team Competitions Scheduled Image: Season (s) Team Competes (Format = YYYY, e.g. 1955)																	COACHES	S & TRAINE	RS								
Sport	/s/Girls	Level	(As Of The		st Scheduled						-				Schedu				-	Per		ABER OF CO	•	'EAM stant			ME SPENT B WITH EACH Trainer 3	
	Boys/		Boys	Girls	TOTAL	F	w	s	Year Established ¹	Year of Demotion	Year of Elimination	Year of Reinstatement	F	w	S T	otal	F	w	S T	otal	Full Time			Part Time	100.00%	0.00%	0.00%	0.00%
Track & Field (Outdoor)	Girls	Varsity		19	19			Yes	1960						14	14		14		14	1		1		5.00%	0.00%	0.00%	0.00%
Volleyball	Girls	Varsity		18	18	Yes							20			20	20			20	1				10.00%	0.00%	0.00%	0.00%
Water Polo	Girls	Varsity			0											0				0					0.00%	0.00%	0.00%	0.00%
Basketball	Girls	Jr Varsity		12	12		Yes							22		22		22		22	1				0.00%	0.00%	0.00%	0.00%
Bowling	Girls	Jr Varsity			0											0				0					0.00%	0.00%	0.00%	0.00%
Competitive Spirit	Girls	Jr Varsity			0											0				0					0.00%	0.00%	0.00%	0.00%
Cross Country	Girls	Jr Varsity			0											0				0					0.00%	0.00%	0.00%	0.00%
Field Hockey Golf	Girls Girls	Jr Varsity Jr Varsity			0	_										0				0					0.00%	0.00%	0.00% 0.00%	0.00%
Gymnastics	Girls	Jr Varsity Jr Varsity			0											0				0					0.00%	0.00%	0.00%	0.00%
Lacrosse	Girls	Jr Varsity			0											0				0					0.00%	0.00%	0.00%	0.00%
Rifle	Girls	Jr Varsity			0											0		-		0					0.00%	0.00%	0.00%	0.00%
Soccer	Girls	Jr Varsity		13	13	Yes							14			14	14			14	1				0.00%	0.00%	0.00%	0.00%
Softball, Fast Pitch	Girls	Jr Varsity		10	10			Yes								12				12	1				0.00%	0.00%	0.00%	0.00%
Swimming and Diving	Girls	Jr Varsity			0											0				0					0.00%	0.00%	0.00%	0.00%
Tennis	Girls	Jr Varsity			0											0				0					0.00%	0.00%	0.00%	0.00%
Track & Field (Indoor)	Girls	Jr Varsity			0											0				0					0.00%	0.00%	0.00%	0.00%
Track & Field (Outdoor)	Girls	Jr Varsity			0											0				0					0.00%	0.00%	0.00%	0.00%
Volleyball	Girls	Jr Varsity		9	9	Yes							18			18	18			18					0.00%	0.00%	0.00%	0.00%
Water Polo	Girls	Jr Varsity			0											0				0					0.00%	0.00%	0.00%	0.00%
Basketball	Girls	Freshman			0											0				0					0.00%	0.00%	0.00%	0.00%
Bowling	Girls	Freshman			0									_		0	_	_		0					0.00%	0.00%	0.00%	0.00%
Competitive Spirit	Girls	Freshman			0											0				0					0.00%	0.00%	0.00%	0.00%
Cross Country	Girls	Freshman			0											0				0					0.00%	0.00%	0.00%	0.00%
Field Hockey	Girls	Freshman			0											0				0					0.00%	0.00%	0.00%	0.00%
Golf	Girls	Freshman			0											0				0					0.00%	0.00%	0.00%	0.00%
Gymnastics	Girls	Freshman Freshman			0											0				0					0.00%	0.00%	0.00%	0.00%
Lacrosse	Girls	Freshman			0											0				0					0.00%	0.00%	0.00%	0.00%
Soccer	Girls	Freshman			0											0				0					0.00%	0.00%	0.00%	0.00%
Softball, Fast Pitch	Girls	Freshman			0											0				0					0.00%	0.00%	0.00%	0.00%
Swimming and Diving	Girls	Freshman			0											0				0					0.00%	0.00%	0.00%	0.00%
Tennis	Girls	Freshman			0											0				0					0.00%	0.00%	0.00%	0.00%

	Schoo	I: Central	HS - 7294
--	-------	------------	-----------

	School: C	Central HS - 7	7294						Page 2	- Section 1	: Team Info	ormatio	on							LEA: Erie	City SD - 1	05252602				
	School: Central HS - 7294 Page 2 - Section 1: Team Information TEAM MEMBERSHIP Total Number of Participants (As Of The Day Of The First Scheduled Team Competition) Season(s) Team Competes Team History (Format =YYYY, e.g. 1955) Total Number of Competitions Scheduled Per Season Total Number of Competition																	COACHES	S & TRAINE	RS						
Sport	Boys/Girls	Level	(As Of The I	Day Of The Fir	st Scheduled							Comp		Scheduled		Total Nu petition Sea	is Playe		NUM He		ACHES PER 1	ream istant		ENTAGE OF TI ETIC TRAINEF Trainer 2		
	Boy		Boys	Girls	TOTAL	F	w s	Year Established ¹	Year of Demotion	Year of Elimination	Year of Reinstatement	F	w	S Total	F	w	s	Total			Full Time	1		0.00%	0.00%	0.00%
Track & Field (Indoor)	Girls	Freshman			0									0				0					0.00%	0.00%	0.00%	0.00%
Track & Field (Outdoor)	Girls	Freshman			0									0				0					0.00%	0.00%	0.00%	0.00%
Volleyball	Girls	Freshman			0									0				0					0.00%	0.00%	0.00%	0.00%
Water Polo	Girls	Freshman			0									0				0					0.00%	0.00%	0.00%	0.00%
Basketball	Girls	8th Grade			0									0				0					0.00%	0.00%	0.00%	0.00%
Bowling	Girls	8th Grade			0									0				0					0.00%	0.00%	0.00%	0.00%
Competitive Spirit	Girls	8th Grade			0									0				0					0.00%	0.00%	0.00%	0.00%
Cross Country	Girls	8th Grade			0									0				0					0.00%	0.00%	0.00%	0.00%
Field Hockey	Girls	8th Grade			0									0				0					0.00%	0.00%	0.00%	0.00%
Golf	Girls	8th Grade			0									0				0					0.00%	0.00%	0.00%	0.00%
Gymnastics	Girls	8th Grade			0									0				0					0.00%	0.00%	0.00%	0.00%
Lacrosse	Girls	8th Grade			0									0				0					0.00%	0.00%	0.00%	0.00%
Rifle	Girls	8th Grade			0									0				0					0.00%	0.00%	0.00%	0.00%
Soccer	Girls	8th Grade			0									0				0					0.00%	0.00%	0.00%	0.00%
Softball, Fast Pitch	Girls	8th Grade			0									0				0					0.00%	0.00%	0.00%	0.00%
Swimming and Diving	Girls	8th Grade			0									0				0					0.00%	0.00%	0.00%	0.00%
Tennis	Girls	8th Grade			0									0				0					0.00%	0.00%	0.00%	0.00%
Track & Field (Indoor)	Girls	8th Grade			0									0				0					0.00%	0.00%	0.00%	0.00%
Track & Field (Outdoor)	Girls	8th Grade			0									0				0					0.00%	0.00%	0.00%	0.00%
Volleyball	Girls	8th Grade			0									0				0					0.00%	0.00%	0.00%	0.00%
Water Polo	Girls	8th Grade			0									0				0					0.00%	0.00%	0.00%	0.00%
Basketball	Girls	7th Grade			0									0				0					0.00%	0.00%	0.00%	0.00%
Bowling	Girls	7th Grade			0									0				0					0.00%	0.00%	0.00%	0.00%
Competitive Spirit	Girls	7th Grade			0									0				0					0.00%	0.00%	0.00%	0.00%
Cross Country	Girls	7th Grade			0									0				0					0.00%	0.00%	0.00%	0.00%
Field Hockey	Girls	7th Grade			0									0				0					0.00%	0.00%	0.00%	0.00%

2012 - 2013 School Year


	School: C	entral HS - 7	7294						Page 2 -	Section 1:	Team Info	rmation							LEA: Erie	City SD - 1	05252602				
						TEA		ERSHIP													COACHES	& TRAINE	RS		
Sport	Boys/Girls	Level	(As Of The	umber of Par Day Of The Fir am Competition	st Scheduled		on(s) Team ompetes			History YY, e.g. 1955)		Competit	Number of ons Schedu Season			al Numbe titions Pla Season				ACHES PER T		ATHI	ENTAGE OF TI ETIC TRAINEF	WITH EACH	TEAM
·	Boys	Ĕ	Boys	Girls	TOTAL	F	w s	Year Established ¹	Year of Demotion	Year of Elimination	Year of Reinstatement	F W	S 1	Total	F	w s	Total		ead Part Time	Assi Full Time	stant Part Time	Trainer 1 100.00%	Trainer 2 0.00%	Trainer 3 0.00%	Trainer 4 0.00%
Golf	Girls	7th Grade			0									0			0					0.00%	0.00%	0.00%	0.00%
Gymnastics	Girls	7th Grade			0									0			0					0.00%	0.00%	0.00%	0.00%
Lacrosse	Girls	7th Grade			0									0			0					0.00%	0.00%	0.00%	0.00%
Rifle	Girls	7th Grade			0									0			0					0.00%	0.00%	0.00%	0.00%
Soccer	Girls	7th Grade			0									0			0					0.00%	0.00%	0.00%	0.00%
Softball, Fast Pitch	Girls	7th Grade			0									0			0					0.00%	0.00%	0.00%	0.00%
Swimming and Diving	Girls	7th Grade			0									0			0					0.00%	0.00%	0.00%	0.00%
Tennis	Girls	7th Grade			0									0			0					0.00%	0.00%	0.00%	0.00%
Track & Field (Indoor)	Girls	7th Grade			0									0			0					0.00%	0.00%	0.00%	0.00%
Track & Field (Outdoor)	Girls	7th Grade			0									0			0					0.00%	0.00%	0.00%	0.00%
Volleyball	Girls	7th Grade			0									0			0					0.00%	0.00%	0.00%	0.00%
Water Polo	Girls	7th Grade			0									0			0					0.00%	0.00%	0.00%	0.00%
Enter Additional Team(s) Below:					0	$\overline{}$	11/11					111	<u>h</u>	0	111	<u>M</u>	0	1111	$\left(111\right) $	11111		0.00%	0.00%	0.00%	0.00%
					0									0			0					0.00%	0.00%	0.00%	0.00%
					0									0			0					0.00% 0.00%	0.00% 0.00%	0.00% 0.00%	0.00% 0.00%
					0									0			0					0.00%	0.00%	0.00%	0.00%
¹ For initial submission and for interscholastic athletic teams that were newly established.																									

Page 2 - Team Information

2012 - 2013 School Year

School: Central HS - 7294

Feam Solution Solution Solution Solution Solution Solution Solution Solution spectable Basehall Son Son <td< th=""><th></th><th></th><th></th><th></th><th></th><th></th><th></th><th>ATHLET</th><th>IC EXPENDI</th><th>TURES</th><th></th><th></th><th></th></td<>								ATHLET	IC EXPENDI	TURES			
Partial Partial <t< th=""><th></th><th></th><th></th><th>E</th><th></th><th></th><th>S</th><th>CHOOL'S ANNU</th><th>JAL EXPENDITU</th><th>IRES FOR EACH</th><th>TEAM</th><th></th><th></th></t<>				E			S	CHOOL'S ANNU	JAL EXPENDITU	IRES FOR EACH	TEAM		
TeshshallTeshsTeshs51.00.0052.00.0052.200.0052.200.0052.200.0052.00.00<	Team	Boys/Girls	Level	Total Annual Tea Expenditures	Travel ¹	Uniforms ²		Facilities ⁴	Other				Co
Baskethall Boys Vareity \$11,27.00 \$11,25.00 \$500.00 \$1,08.00 \$13,08.00 \$13,08.00 Baskethall Boys Varity \$1,08.00 \$10,08.00 \$1,08													
BaskiballBoysYarity\$17,33.00\$1,134.00\$925.00\$1,08.00\$13,08.00\$10.00BowlingBoysYarity\$58,88.00\$1,1154.00\$100.00\$100.00\$1,000.00\$100.00 <t< th=""><th></th><th></th><th></th><th></th><th></th><th>\$5,000.00</th><th></th><th>\$2,990.00</th><th></th><th>\$62,656.00</th><th>\$56,616.00</th><th></th><th></th></t<>						\$5,000.00		\$2,990.00		\$62,656.00	\$56,616.00		
Bowing Bowing Yarsty Status Image: Status Image												\$8,837.00	\mathbb{N}
CrossCountry Fby Varialy \$\$1,000 \$1,0000 \$3,000 \$3,000 \$3,000 \$3,000 \$3,000 \$3,000 \$3,000 \$3,000 \$3,000 \$3,000 \$3,000 \$3,000 \$3,000 \$3,000 \$3,000 \$3,000 \$3,000					\$1,154.00		\$625.00		\$1,608.00		\$13,948.00		-\\
Fotball Boys Versity \$21,22.00 \$1,184.00 \$1,000.00 \$20,000 \$4,003.00 \$1,00.00 \$1,000.00<		-			¢4.454.00	ć100.00			ć 400.00	¢2.450.00			-
Goff Boys Variaty 53,32.00 S100.00 S75.00 S139.00 S1 Bartosse Boys Variaty 53.00 Image: S139.00 Image: S120.00 S120.00 S120.00 S120.00 S120.00 S120.00 S120.00 S133.00 Image: S139.00 Image: S	-							¢4,000,00					-
Larcosse Boys Varsity Study					\$1,154.00			\$1,000.00	\$4,003.00				-N
Rife Boys Varity S000 Image: Constraint of the second seco						\$100.00	\$75.00			\$3,150.00			-\`
Soccer Boys Varity 51.74.80 51.34.00 5350.00 5250.00 512.00.00 58.224.00 0 58.224.00 0 58.224.00 0 58.224.00 0 58.224.00 0 58.224.00 0 58.224.00 0 58.224.00													-
Swimming and Diving Boys Varity 54,82.00 51,54.00 C \$1,055.00 \$2,662.00 C Track & Field (Indoor) Boys Varity \$1,154.00 S1,554.00 S250.00 \$2,158.00 S2,662.00 S2,887.00 Track & Field (Indoor) Boys Varity \$1,171.00 \$1,154.00 \$250.00 \$275.00 \$1,135.00 S8,887.00 Volleyball Boys Varity \$10,000 S1,550.00 \$275.00 \$1,136.00 S1,348.00 S1,154.00 S28,887.00 Ware Polo Boys Varity \$51,350.00 S1 S1,348.00 S1,348.00 <th></th> <th></th> <th></th> <th></th> <th>\$1.1F4.00</th> <th>¢250.00</th> <th>¢250.00</th> <th>¢E00.00</th> <th>\$1.20C.00</th> <th>¢0.224.00</th> <th></th> <th></th> <th>-</th>					\$1.1F4.00	¢250.00	¢250.00	¢E00.00	\$1.20C.00	¢0.224.00			-
Tenis Boys Varialy \$1,154.00 S1,154.00 S1,154.00 S1						\$350.00	\$250.00	Ş500.00		əð,324.00	\$2,662,00		-
Track & Field (Indoor) Boys Varsity \$0.00 S1,154.00 \$250.00 \$1,135.00 \$3,887.00 Track & Field (Outcor) Boys Varsity \$1,01.00 \$1,154.00 \$257.00 \$1,135.00 \$3,887.00 Water Polo Boys Varsity \$1,02.00 \$250.00 \$1,136.00 \$1,124.00 \$3,887.00 Wrestling Boys Varsity \$14,388.00 \$1,154.00 \$60.00 \$11,24.00 \$3,368.00 \$11,24.00 \$3,368.00 \$11,24.00 \$3,368.00 \$11,24.00 \$3,368.00 \$11,24.00 \$3,368.00 \$11,24.00 \$3,368.00 \$11,24.00 \$3,368.00 \$11,24.00 \$3,368.00 \$11,24.00 \$3,368.00 \$11,24.00 \$3,368.00 \$11,24.00<			· · · · · · · · · · · · · · · · · · ·						\$1,005.00		\$2,662.00		-\
Track & Field (Outdoor) Boys Varsity \$11.701.00 \$1.154.00 \$2250.00 \$21.135.00 M S8.887.00 Voleyball Boys Varsity \$0.00					\$1,154.00								
Volleyball Boys Varsity S0.00 Image: solution of the solution of th		· · · · · ·			¢1 154 00	\$250.00	\$275.00		\$1 125 00			¢8 887 00	-N
Water Polo Boys Varsity S0.00 m					\$1,154.00	3230.00	\$275.00		Ş1,133.00			<i>30,001.00</i>	-1/
Wrestling Boys Varsity \$14,388.00 \$1,154.00 \$650.00 \$1,336.00 \$11,248.00 \$11,248.00 Basketball Boys Ir Varsity \$49,000 \$390.00 Basketball Boys Ir Varsity \$49,900 \$4,99.00 \$4,99.00 \$4,99.00 \$4,99.00 \$4,99.00 \$4,99.00 \$573.00 \$573.00 <	-												-
Baseball Boys Jr Varsity \$4,99.00 S4,99.00 S4,99.00 S4,99.00 S4,99.00 S4,99.00 S4,499.00 S4,400.10 S5,60.00 S4,499.00<					\$1.154.00	\$650.00			\$1,336,00		\$11 248 00		-N
Basketball Boys Jr Varsity \$4,499.00 Image: Construct of the state of					Ş1,134.00	JUJU.00					Ş11,240.00		Ż
Bowling Boys Jr Varsity \$000 Image: state									9490.00		\$4,499,00		
Cross CountryBoysJr Varsity\$735.00SS											Ş , , , ,,,,,,,,,,,,,,,,,,,,,,,,,,,,,,,		╢
Football Boys Jr Varsity \$8,436.00 \$8,436.00 \$8,436.00 Golf Boys Jr Varsity \$0.00 \$8 \$8,436.00 \$8 Lacrosse Boys Jr Varsity \$0.00 \$8 \$8 \$8 \$8 Rifle Boys Jr Varsity \$0.00 \$8 \$8 \$8 \$8 Soccer Boys Jr Varsity \$50.00 \$784.00 \$784.00 \$10 \$10 Swimming and Diving Boys Jr Varsity \$0.00 \$10 \$10 \$10 \$10 Track & Field (Indoor) Boys Jr Varsity \$0.00 \$10 \$10 \$10 \$10 Track & Field (Outdoor) Boys Jr Varsity \$0.00 \$10 \$10 \$10 \$10 Volleyball Boys Jr Varsity \$0.00 \$10 \$10 \$10 \$10 Baseball Boys Jr Varsity \$0.00 \$10 \$10 \$10 \$10 Basketball </th <th></th> <th></th> <th></th> <th></th> <th></th> <th></th> <th></th> <th></th> <th>\$735.00</th> <th></th> <th></th> <th></th> <th>-N</th>									\$735.00				-N
Golf Boys Jr Varsity \$0.00 Image: constraint of the state									<i>9133.00</i>	\$8,436.00			\neg
Lacrosse Boys Jr Varsity S0.00 Image: style sty			-							<i></i>			\mathbb{N}
Rifle Boys Jr Varsity \$0.00 Image: constraint of the state of the stat													N
SoccerBoysJr Varsity\$784.00\$784.00\$784.00\$784.00Swimming and DivingBoysJr Varsity\$0.00Image: Constraint of the second secon													N
Swimming and DivingBoysJr Varsity\$0.00Image: constraint of the systemSome interfactor of the systemTennisBoysJr Varsity\$0.00Image: constraint of the systemImage: constraint of the systemImage: constraint of the systemTrack & Field (Indoor)BoysJr Varsity\$0.00Image: constraint of the systemImage: constraint of the systemImage: constraint of the systemTrack & Field (Outdoor)BoysJr Varsity\$0.00Image: constraint of the systemImage: constraint of the systemImage: constraint of the systemVolleyballBoysJr Varsity\$0.00Image: constraint of the systemImage: constraint of the systemImage: constraint of the systemWater PoloBoysJr Varsity\$0.00Image: constraint of the systemImage: constraint of the systemImage: constraint of the systemBaseballBoysJr Varsity\$0.00Image: constraint of the systemImage: constraint of the systemImage: constraint of the systemBowlingBoysFreshman\$0.00Image: constraint of the systemImage: constraint of the systemImage: constraint of the systemFootballBoysFreshman\$0.00Image: constraint of the systemImage: constraint of the systemImage: constraint of the systemGolfBoysFreshman\$0.00Image: constraint of the systemImage: constraint of the systemImage: constraint of the systemSoccerBoysFreshman\$0.00Image: constraint of the systemImage: constraint of									\$784.00				N
TennisBoysJr Varsity\$0.00Image: constraint of the second secon													ħ
Track & Field (Indoor)BoysJr Varsity\$0.00Image: Constraint of the second sec													
VolleyballBoysJr Varsity\$0.00Image: constraint of the state of the sta	Track & Field (Indoor)		Jr Varsity										N
Water PoloBoysJr Varsity\$0.00Image: constraint of the second s	Track & Field (Outdoor)	Boys	Jr Varsity	\$0.00									N
WrestlingBoysJr Varsity\$0.00Image: constraint of the system of	Volleyball	Boys	Jr Varsity	\$0.00									N
WrestlingBoysJr Varsity\$0.00Image: constraint of the system of			Jr Varsity										
BaseballBoysFreshman\$0.00Image: Solar of the systemSolar of the systemBasketballBoysFreshman\$560.00Image: Solar of the system\$560.00Image: Solar of the systemBowlingBoysFreshman\$0.00Image: Solar of the systemImage: Solar of the systemImage: Solar of the systemCross CountryBoysFreshman\$0.00Image: Solar of the systemImage: Solar of the systemImage: Solar of the systemFootballBoysFreshman\$468.00Image: Solar of the systemImage: Solar of the systemImage: Solar of the systemGolfBoysFreshman\$0.00Image: Solar of the systemImage: Solar of the systemImage: Solar of the systemGolfBoysFreshman\$0.00Image: Solar of the systemImage: Solar of the systemImage: Solar of the systemRifleBoysFreshman\$0.00Image: Solar of the systemImage: Solar of the systemImage: Solar of the systemSoccerBoysFreshman\$0.00Image: Solar of the systemImage: Solar of the systemImage: Solar of the systemSwimming and DivingBoysFreshman\$0.00Image: Solar of the systemImage: Solar of the systemImage: Solar of the systemSwimming and DivingBoysFreshman\$0.00Image: Solar of the systemImage: Solar of the systemImage: Solar of the systemSwimming and DivingBoysFreshman\$0.00Image: Solar of the systemImage: Solar of the systemImage	Wrestling		Jr Varsity										N
BowlingBoysFreshman\$0.00Image: state of the	Baseball	Boys	Freshman	\$0.00									N
Cross CountryBoysFreshman\$0.00Image: Constraint of the system	Basketball	Boys	Freshman	\$560.00					\$560.00				N
FootballBoysFreshman\$468.00Image: Section of the section of	Bowling	Boys	Freshman	\$0.00									N
GolfBoysFreshman\$0.00Image: Section of the s	Cross Country	Boys	Freshman	\$0.00									
LacrosseBoysFreshman\$0.00Image: Constraint of the symbolImage: Constraint of the symbolImage: Constraint of the symbolImage: Constraint of the symbolRifleBoysFreshman\$0.00Image: Constraint of the symbolImage: Constraint of the symbolImage: Constraint of the symbolImage: Constraint of the symbolImage: Constraint of the symbolSoccerBoysFreshman\$0.00Image: Constraint of the symbolImage: Constraint of the symbolImage: Constraint of the symbolImage: Constraint of the symbolSwimming and DivingBoysFreshman\$0.00Image: Constraint of the symbolImage: Constraint of the symbolImage: Constraint of the symbol	Football	Boys	Freshman	\$468.00					\$468.00				N
RifleBoysFreshman\$0.00Image: Constraint of the systemFreshman\$0.00Image: Constraint of the systemImage: Constraint of	Golf	Boys	Freshman	\$0.00									N
Soccer Boys Freshman \$0.00 Image: Constraint of the second	Lacrosse	Boys	Freshman	\$0.00									\mathbb{N}
Swimming and Diving Boys Freshman \$0.00 Image: Constraint of the second	Rifle	Boys	Freshman	\$0.00									
	Soccer	Boys	Freshman	\$0.00									
Tennis Boys Freshman \$0.00	Swimming and Diving	Boys	Freshman	\$0.00									
		Boys	Freshman	\$0.00									N
Track & Field (Indoor) Boys Freshman \$0.00		Boys		\$0.00									
Track & Field (Outdoor) Boys Freshman \$0.00 Image: Control of the second		Boys	Freshman	\$0.00									
Volleyball Boys Freshman \$0.00	Volleyball	Boys	Freshman	\$0.00									




2012 - 2013 School Year

School: Central HS - 7294

	ETIC	EXPEN	ודוחו	IDEC
АІПЬ	ETIC.	EAPEN		INES.

			F			s	CHOOL'S ANNU	UAL EXPENDITU	IRES FOR EACH	TEAM		
Team	Boys/Girls	Level	Total Annual Team Expenditures	Travel ¹	Uniforms ²	Supplies and Equipment ³	Facilities ⁴	Other		ing Staff Compe r Sport per Sea		C
									Fall	Winter	Spring	
			Totals	\$16,156.00	\$5,000.00	\$5,000.00	\$2,990.00	\$22,994.00	\$62,656.00	\$56,616.00	\$34,935.00	
Water Polo	Boys	Freshman	\$0.00									
Wrestling	Boys	Freshman	\$0.00									-N
Baseball	Boys	8th Grade	\$0.00									\mathbb{R}
Basketball	Boys	8th Grade	\$0.00								<u> </u>	-N
Bowling	Boys	8th Grade	\$0.00									-
Cross Country	Boys	8th Grade	\$0.00								<u> </u>	-
Football	Boys	8th Grade	\$0.00									-
Golf	Boys	8th Grade	\$0.00									-N
Lacrosse	Boys	8th Grade	\$0.00									-\^
Rifle	Boys	8th Grade	\$0.00									-
Soccer	Boys	8th Grade	\$0.00									-
Swimming and Diving	Boys	8th Grade	\$0.00									-N
Tennis	Boys	8th Grade	\$0.00									-
Track & Field (Indoor)	Boys	8th Grade	\$0.00									-
Track & Field (Outdoor)	Boys	8th Grade	\$0.00									-N
Volleyball Water Polo	Boys	8th Grade	\$0.00								<u> </u>	-[\`
	Boys	8th Grade	\$0.00									-
Wrestling	Boys	8th Grade	\$0.00								<u> </u>	-N
Baseball	Boys	7th Grade	\$0.00									-N
Basketball	Boys	7th Grade	\$0.00								<u> </u>	-
Bowling	Boys	7th Grade	\$0.00									-
Cross Country Football	Boys	7th Grade 7th Grade	\$0.00									-N
Golf	Boys		\$0.00									-\
	Boys	7th Grade 7th Grade	\$0.00									-
Lacrosse Rifle	Boys	7th Grade 7th Grade	\$0.00									-N
	Boys	7th Grade	\$0.00									-N
Soccer Swimming and Diving	Boys	7th Grade	\$0.00							-		-
Tennis	Boys Boys	7th Grade	\$0.00 \$0.00									-
Track & Field (Indoor)		7th Grade	\$0.00									-N
Track & Field (Outdoor)	Boys Boys	7th Grade	\$0.00									-\
Volleyball		7th Grade	\$0.00									+
Water Polo	Boys Boys	7th Grade	\$0.00									-
Wrestling	Boys	7th Grade	\$0.00								<u> </u>	
Basketball	Girls	Varsity	\$18,260.00	\$1,154.00	\$900.00	\$650.00		\$1,608.00		\$13,948.00		-
Bowling	Girls	Varsity	\$18,260.00	JI,IJ4.00	\$900.00 \$125.00	2020.00	\$990.00	91,000.00		\$13,948.00	<u> </u>	-
Competitive Spirit	Girls	Varsity	\$4,205.00		\$125.00		\$990.00			\$3,130.00		-N
Cross Country	Girls	Varsity	\$3,650.00		\$100.00			\$400.00	\$3,150.00		<u> </u>	
Field Hockey	Girls	Varsity	\$3,030.00		\$100.00			\$400.00	\$3,130.00			-
Golf	Girls	Varsity	\$0.00									-
Gymnastics	Girls	Varsity	\$0.00								<u> </u>	
Lacrosse	Girls	Varsity	\$0.00								<u> </u>	t
Rifle	Girls	Varsity	\$0.00									
Soccer	Girls	Varsity	\$11,984.00	\$1,154.00	\$375.00	\$425.00	\$500.00	\$1,206.00	\$8,324.00		<u> </u>	
Softball, Fast Pitch	Girls	Varsity	\$11,334.00	\$1,154.00	JJ/J.00	\$650.00	,JUU.UU	\$1,206.00	J0,324.00		\$8,324.00	-
Swimming and Diving	Girls	Varsity	\$11,334.00	91,10 1 .00	\$225.00			Υ <u>1</u> ,200.00		\$2,662.00	₽0,5 2+ .00	-
Tennis	Girls	Varsity	\$4,504.00	\$1,154.00	<i>7223.</i> 00	\$200.00			\$3,150.00	<i>92,002.00</i>		
i ciniis	Giris	varsity	J4,J04.00	JT,TJ4.00		J200.00			JJ,1J0.00			`




2012 - 2013 School Year

School: Central HS - 7294

ATHLETIC EXPENDITURES

			F			s	CHOOL'S ANNU	JAL EXPENDITU	RES FOR EACH	TEAM		
Team	Boys/Girls	Level	Total Annual Team Expenditures	Travel ¹	Uniforms ²	Supplies and Equipment ³	Facilities ⁴	Other	pe	ng Staff Compe r Sport per Sea	son	Co
			Totals	\$16,156.00	\$5,000.00	\$5,000.00	\$2,990.00	\$22,994.00	Fall \$62,656.00	Winter \$56,616.00	Spring \$34,935.00	
Track & Field (Indoor)	Girls	Varsity	\$0.00	<i>\</i> 10,150.00	<i>\$3,000.00</i>	<i>\$3,000.00</i>	<i>\$2,550.00</i>	<i>QL,)331</i> .00	<i>\$02,030.00</i>	<i>\$30,010.00</i>	<i>\$</i> 51,555.00	
Track & Field (Outdoor)	Girls	Varsity	\$10,212.00		\$350.00	\$475.00		\$500.00			\$8,887.00	
Volleyball	Girls	Varsity	\$8,446.00	\$1,154.00	\$475.00	\$225.00		\$1,080.00	\$5,512.00			N
Water Polo	Girls	Varsity	\$0.00									
Basketball	Girls	Jr Varsity	\$5,283.00					\$784.00		\$4,499.00		N
Bowling	Girls	Jr Varsity	\$0.00									N
Competitive Spirit	Girls	Jr Varsity	\$0.00									
Cross Country	Girls	Jr Varsity	\$0.00									
Field Hockey	Girls	Jr Varsity	\$0.00									
Golf	Girls	Jr Varsity	\$0.00									
Gymnastics	Girls	Jr Varsity	\$0.00									
Lacrosse	Girls	Jr Varsity	\$0.00									
Rifle	Girls	Jr Varsity	\$0.00								L	-N
Soccer	Girls	Jr Varsity	\$784.00					\$784.00				
Softball, Fast Pitch	Girls	Jr Varsity	\$490.00					\$490.00			L	_N
Swimming and Diving	Girls	Jr Varsity	\$0.00									\mathbb{R}
Tennis	Girls	Jr Varsity	\$0.00									-N
Track & Field (Indoor)	Girls	Jr Varsity	\$0.00									
Track & Field (Outdoor)	Girls	Jr Varsity	\$0.00									-N
Volleyball	Girls	Jr Varsity	\$0.00									
Water Polo	Girls	Jr Varsity	\$0.00									-N
Basketball	Girls	Freshman	\$0.00									
Bowling	Girls	Freshman	\$0.00									$-\lambda$
Competitive Spirit	Girls	Freshman Freshman	\$0.00									-
Cross Country Field Hockey	Girls Girls	Freshman	\$0.00 \$0.00									-N
Golf	Girls	Freshman	\$0.00									-
Gymnastics	Girls	Freshman	\$0.00									-
Lacrosse	Girls	Freshman	\$0.00									-
Rifle	Girls	Freshman	\$0.00									N
Soccer	Girls	Freshman	\$0.00								<u> </u>	
Softball, Fast Pitch	Girls	Freshman	\$0.00									
Swimming and Diving	Girls	Freshman	\$0.00									
Tennis	Girls	Freshman	\$0.00									
Track & Field (Indoor)	Girls	Freshman	\$0.00									N
Track & Field (Outdoor)	Girls	Freshman	\$0.00									N
Volleyball	Girls	Freshman	\$0.00									N
Water Polo	Girls	Freshman	\$0.00									
Basketball	Girls	8th Grade	\$0.00									N
Bowling	Girls	8th Grade	\$0.00									N
Competitive Spirit	Girls	8th Grade	\$0.00									
Cross Country	Girls	8th Grade	\$0.00									
Field Hockey	Girls	8th Grade	\$0.00									
Golf	Girls	8th Grade	\$0.00									
Gymnastics	Girls	8th Grade	\$0.00									
Lacrosse	Girls	8th Grade	\$0.00									
Rifle	Girls	8th Grade	\$0.00									



2012 - 2013 School Year

School: Central HS - 7294

Page 3 - Section 1: Financial Information

ATHLETIC	EVDENIN	ITLIDEC
AIRLEIIC	EAPEIND	IIUNES
/		U.L.

			E			S	CHOOL'S ANNU	JAL EXPENDITU	RES FOR EACH	TEAM		
Team	Boys/Girls	Level	Total Annual Team Expenditures	Travel ¹	Uniforms ²	Supplies and Equipment ³	Facilities ⁴	Other		ng Staff Compe r Sport per Sea		Co
									Fall	Winter	Spring	T
			Totals	\$16,156.00	\$5,000.00	\$5,000.00	\$2,990.00	\$22,994.00	\$62,656.00	\$56,616.00	\$34,935.00	
Soccer	Girls	8th Grade	\$0.00									
Softball, Fast Pitch	Girls	8th Grade	\$0.00									N
Swimming and Diving	Girls	8th Grade	\$0.00									N
Tennis	Girls	8th Grade	\$0.00									\mathbb{R}
Track & Field (Indoor)	Girls	8th Grade	\$0.00									N
Track & Field (Outdoor)	Girls	8th Grade	\$0.00									N
Volleyball	Girls	8th Grade	\$0.00									N
Water Polo	Girls	8th Grade	\$0.00									N
Basketball	Girls	7th Grade	\$0.00									N
Bowling	Girls	7th Grade	\$0.00									K
Competitive Spirit	Girls	7th Grade	\$0.00									N
Cross Country	Girls	7th Grade	\$0.00									N
Field Hockey	Girls	7th Grade	\$0.00									N
Golf	Girls	7th Grade	\$0.00									
Gymnastics	Girls	7th Grade	\$0.00									N
Lacrosse	Girls	7th Grade	\$0.00									N
Rifle	Girls	7th Grade	\$0.00									\mathbb{N}
Soccer	Girls	7th Grade	\$0.00									N
Softball, Fast Pitch	Girls	7th Grade	\$0.00									N
Swimming and Diving	Girls	7th Grade	\$0.00									N
Tennis	Girls	7th Grade	\$0.00									N
Track & Field (Indoor)	Girls	7th Grade	\$0.00									N
Track & Field (Outdoor)	Girls	7th Grade	\$0.00									\mathbb{N}
Volleyball	Girls	7th Grade	\$0.00	-								N
Water Polo	Girls	7th Grade	\$0.00									N
Enter Additional Team(s) Below:	11111			<u>//////</u>	MIII		MIIII	VIIII	VIIII	VIIII	MIII	N
			\$0.00	*****								
			\$0.00									N
			\$0.00									N
			\$0.00									N
			\$0.00									N

¹ Travel (transportation, housing furnished during travel & per diem dining allowances).


Purchase and/or Replacement of Athletic Uniforms (clothing for practice & competition).

³ Purchase and/or Replacement of Equipment and Supplies.

⁴ Expenditures for Construction, Renovation, Maintenance, Rental, Expansion and Repair of Athletic Facilities.

Note: For a facility shared by multiple teams, calculate per team cost by dividing total facility expenditures by number of teams using facility or by using the percentage of time used by each team.

⁵ Non-school funding will be reportable in 2014 (2013 - 2014 school year).



2012 - 2013 School Year

School: Central HS - 7294

Page 4 - Section 1: Comments

LEA: Erie City SD - 105252602

Please Provide All Applicable Comments Below	
For Best Results, Compose In A Word Processor, Copy And Paste To The Formula Bar Above, Then Press Enter. Input Is Limited To 100 Characters	
The following sports Travel together and costs only reflect under boys sport. Cross Country Track and Field Swimming and Diving	
The following JV/Varsity teams travel as on unit and transportation costs reflect under the varsity sport. Boys soccer Girls soccer Boys basketball Girls Basketball Boys Baseball Girls Softball	
JV or assistant coaches work with and coach 9th grade teams where needed. Boys Basketball Football	

INTERSCHOLASTIC ATHLETIC OPP 2012 - 201			FORM 5.1	L								
Page 1 - Section 1:	General I	nformation			Ver	5.1						
LEA & Scho	ol Inform	nation										
LEA Name:			Erie City SI	D								
LEA Address:		148 W 2	21st St Erie,	PA 16502								
LEA AUN:			105252602	2								
School Name:			Connell El S	ch								
School Address:		1820 E 38ti	h St Erie, PA	16510-354	2							
School Number:			2021									
School En	rollment	Data										
		Grade	Boys	Girls	Total							
		7th	40	38	78							
		8th	40	43	83							
		9th	0	0	0							
		10th	0	0	0							
		11th	0	0	0							
		12th	0	0	0							
		Total	80	81	161							
Contact	Informati	on										
Name of LEAs Title IX Compliance Officer:												
Telephone Number:					Extension:							
Email Address:												
Name of Individual Completing This Form:	Gregory	Holland										
Telephone Number:	814-874-	6245			Extension:							
Email Address:	gholland	@eriesd.org										
Interscholastic Team Sponsorship												
Does This School Sponsor Any Interscholastic Athletic Teams? (Yes or No) Yes												
If Your Answer To The A If You Have Athletes Playing For And Otherwise, You Do Not Need To Complete T Please Submit Per Tr	other Schoo The Remain	I, Please Explain On Pa der Of The Survey For 1										

Page 1 - General Information

	School: C	onnell El Scl	h - 2021							Page 2 ·	Section 1	: Team Info	ormatic	on							LEA: Erie	City SD - 10	05252602				
						TEA	MM	EMBE	RSHIP															& TRAINE	RS		
Sport	oys/Girls	Level	(As Of The I	umber of Par Day Of The Fir am Competiti	rst Scheduled		on(s) Te ompete				History 'YY, e.g. 1955)		Comp	otal Numb etitions So Per Seaso	cheduled		Total Nu npetition Sea			NUN		ACHES PER T				IME SPENT BY R WITH EACH Trainer 3	
	Boy		Boys	Girls	TOTAL	F	w	s	Year Established ¹	Year of Demotion	Year of Elimination	Year of Reinstatement	F	w s	S Tota	I F	w	s	Total	Full Time	Part Time		Part Time	0.00%	0.00%	0.00%	0.00%
Baseball	Boys	Varsity			0				Lotablished						0				0					0.00%	0.00%	0.00%	0.00%
Basketball	Boys	Varsity			0										0				0					0.00%	0.00%	0.00%	0.00%
Bowling	Boys	Varsity			0										0				0					0.00%	0.00%	0.00%	0.00%
Cross Country	Boys	Varsity			0										0				0					0.00%	0.00%	0.00%	0.00%
Football	Boys	Varsity			0										0				0					0.00%	0.00%	0.00%	0.00%
Golf	Boys	Varsity			0										0				0					0.00%	0.00%	0.00%	0.00%
Lacrosse	Boys	Varsity			0										0				0					0.00%	0.00%	0.00%	0.00%
Rifle	Boys	Varsity			0										0				0					0.00%	0.00%	0.00%	0.00%
Soccer	Boys	Varsity			0										0				0					0.00%	0.00%	0.00%	0.00%
Swimming and Diving	Boys	Varsity			0										0				0					0.00%	0.00%	0.00%	0.00%
Tennis	Boys	Varsity			0										0				0					0.00%	0.00%	0.00%	0.00%
Track & Field (Indoor)	Boys	Varsity			0										0	_			0					0.00%	0.00%	0.00%	0.00%
Track & Field (Outdoor)	Boys	Varsity			0										0	_			0					0.00%	0.00%	0.00%	0.00%
Volleyball	Boys	Varsity			0									_	0				0					0.00%	0.00%	0.00%	0.00%
Water Polo	Boys	Varsity			0										0	_			0					0.00%	0.00%	0.00%	0.00%
Wrestling	Boys	Varsity			0									_	0				0					0.00%	0.00%	0.00%	0.00%
Baseball	Boys	Jr Varsity			0										0	_			0					0.00%	0.00%	0.00%	0.00%
Basketball	Boys	Jr Varsity			0										0				0					0.00%	0.00%	0.00%	0.00%
Bowling	Boys	Jr Varsity			0										0	_			0					0.00%	0.00%	0.00%	0.00%
Cross Country	Boys	Jr Varsity			0									_	0	_			0					0.00%	0.00%	0.00%	0.00%
Football	Boys	Jr Varsity			0										0	_			0					0.00%	0.00%	0.00%	0.00%
Golf	Boys	Jr Varsity			0									_	0				0					0.00%	0.00%	0.00%	0.00%
	Boys	Jr Varsity			0	┨───┤									0	_	_		0					0.00%	0.00%	0.00%	0.00%
Rifle	Boys	Jr Varsity			0									_	0		-		0					0.00%	0.00%	0.00%	0.00%
Soccer	Boys	Jr Varsity			0										0				0					0.00%	0.00%	0.00%	0.00%
Swimming and Diving	Boys	Jr Varsity			0										0				0					0.00%	0.00%	0.00%	0.00%
Tennis Track & Field (Indoor)	Boys	Jr Varsity			0										0				0					0.00%	0.00%	0.00%	0.00%
Track & Field (Indoor)	Boys	Jr Varsity			0										0				0					0.00%	0.00%	0.00%	0.00%
	Boys	Jr Varsity			0										0		-		0					0.00%	0.00%	0.00%	0.00%
Volleyball Water Polo	Boys	Jr Varsity Jr Varsity			0										0				0					0.00%	0.00%	0.00%	0.00%
Wrestling	Boys Boys	Jr Varsity Jr Varsity			0										0				0					0.00%	0.00%	0.00%	0.00%
wresting																			-					0.00%	0.00%	0.00%	0.00%
Baseball	Boys	Freshman			0										0				0					0.00%	0.00%	0.00%	0.00%
Basketball	Boys	Freshman			0										0				0					0.00%	0.00%	0.00%	0.00%
Bowling	Boys	Freshman			0										0				0					0.00%	0.00%	0.00%	0.00%
Cross Country	Boys	Freshman			0										0				0					0.00%	0.00%	0.00%	0.00%
Football	Boys	Freshman			0										0				0	1				0.00%	0.00%	0.00%	0.00%

School:	Connell	El Sch	- 2021
---------	---------	--------	--------

	School C	onnell El Scl	h - 2021							Page 2	- Section 1	: Team Info	rmati	on								IFA: Frie	City SD - 1	05252602				
						TE		IFMRE	RSHIP				innetti	511											S & TRAINE	RS		
Sport	Boys/Girls	Level	(As Of The	umber of Par Day Of The Fir am Competiti	st Scheduled	Sea	son(s) T Compet	Team			History (YY, e.g. 1955)				imber o Is Schec eason			otal Nu petition Sea	s Playe		NUM		ACHES PER T		PERCI	ENTAGE OF TI ETIC TRAINEI Trainer 2		
	Boy		Boys	Girls	TOTAL	F	w	s	Year Established ¹	Year of Demotion	Year of Elimination	Year of Reinstatement	F	w	s	Total	F	w	s	Total		Part Time		Part Time		0.00%	0.00%	0.00%
Golf	Boys	Freshman			0											0				0					0.00%	0.00%	0.00%	0.00%
Lacrosse	Boys	Freshman			0											0				0					0.00%	0.00%	0.00%	0.00%
Rifle	Boys	Freshman			0											0				0					0.00%	0.00%	0.00%	0.00%
Soccer	Boys	Freshman			0											0				0					0.00%	0.00%	0.00%	0.00%
Swimming and Diving	Boys	Freshman			0											0				0					0.00%	0.00%	0.00%	0.00%
Tennis	Boys	Freshman			0											0				0					0.00%	0.00%	0.00%	0.00%
Track & Field (Indoor)	Boys	Freshman			0											0				0					0.00%	0.00%	0.00%	0.00%
Track & Field (Outdoor)	Boys	Freshman			0											0				0					0.00%	0.00%	0.00%	0.00%
Volleyball	Boys	Freshman			0											0				0					0.00%	0.00%	0.00%	0.00%
Water Polo	Boys	Freshman			0											0				0					0.00%	0.00%	0.00%	0.00%
Wrestling	Boys	Freshman			0											0				0					0.00%	0.00%	0.00%	0.00%
Baseball	Boys	8th Grade			0											0				0					0.00%	0.00%	0.00%	0.00%
Basketball	Boys	8th Grade	7		7		Yes							12		12		12		12	1				0.00%	0.00%	0.00%	0.00%
Bowling	Boys	8th Grade			0											0				0					0.00%	0.00%	0.00%	0.00%
Cross Country	Boys	8th Grade	5		5	Yes								6		6	6			6	1				0.00%	0.00%	0.00%	0.00%
Football	Boys	8th Grade			0											0				0					0.00%	0.00%	0.00%	0.00%
Golf	Boys	8th Grade 8th Grade			0											0				0					0.00%	0.00%	0.00%	0.00%
Lacrosse Rifle	Boys Boys	8th Grade			0											0				0					0.00%	0.00%	0.00%	0.00%
Soccer	Boys	8th Grade			0										12	12			12	12	1				0.00%	0.00%	0.00%	0.00%
Swimming and Diving	Boys	8th Grade			0											0				0					0.00%	0.00%	0.00%	0.00%
Tennis	Boys	8th Grade			0											0				0					0.00%	0.00%	0.00%	0.00%
Track & Field (Indoor)	Boys	8th Grade			0											0				0					0.00%	0.00%	0.00%	0.00%
Track & Field (Outdoor)	Boys	8th Grade			0											0				0					0.00%	0.00%	0.00%	0.00%
Volleyball	Boys	8th Grade			0											0				0					0.00%	0.00%	0.00%	0.00%
Water Polo	Boys	8th Grade			0											0				0					0.00%	0.00%	0.00%	0.00%

	School:	Connell	El Sch	- 2021
--	---------	---------	--------	--------

	School C	onnell El Scl	h - 2021							Page 2	- Section 1	: Team Info	rmati	on									City SD - 1	05252602				
	- <u>School.</u> -C									T uge 2			Annau															
								EIVIBE	RSHIP															COACHE	S & TRAINE	KS		
Sport	Boys/Girls	Level	(As Of The	Imber of Par Day Of The Firs am Competitio	st Scheduled		son(s) T Compete				History (YY, e.g. 1955)				mber of s Schedu ason		Tot Compe	al Num titions F Seaso	Played				ACHES PER T		ATHI	ENTAGE OF TI ETIC TRAINEI	WITH EACH	TEAM
- Port	Boys	Ĕ	Boys	Girls	TOTAL	F	w	s	Year	Year of	Year of	Year of	F	w	s T	Total	F	w	S T	Total F		ead Part Time		stant Part Time	Trainer 1 0.00%	Trainer 2 0.00%	Trainer 3 0.00%	Trainer 4 0.00%
Wrestling	Boys	8th Grade			0				Established ¹	Demotion	Elimination	Reinstatement				0				0					0.00%	0.00%	0.00%	0.00%
Baseball	Boys	7th Grade			0											0				0								
	Boys	7th Grade	5		5		Yes							12		12		12		12	1				0.00%	0.00%	0.00%	0.00%
Basketball	Boys		5		5		Tes							12		12		12		12	1				0.00%	0.00%	0.00%	0.00%
Bowling	Boys	7th Grade			0											0				0					0.00%	0.00%	0.00%	0.00%
Cross Country	Boys	7th Grade	2		2	Yes							6			6	6			6	1				0.00%	0.00%	0.00%	0.00%
Football	Boys	7th Grade			0											0				0					0.00%	0.00%	0.00%	0.00%
Golf	Boys	7th Grade			0											0				0					0.00%	0.00%	0.00%	0.00%
Lacrosse	Boys	7th Grade			0											0				0					0.00%	0.00%	0.00%	0.00%
Rifle	Boys	7th Grade			0											0				0					0.00%	0.00%	0.00%	0.00%
Soccer	Boys	7th Grade	8		8			Yes							12	12			12	12	1				0.00%	0.00%	0.00%	0.00%
Swimming and Diving	Boys	7th Grade			0											0				0					0.00%	0.00%	0.00%	0.00%
Tennis	Boys	7th Grade			0											0				0					0.00%			
Track & Field (Indoor)	Boys	7th Grade			0											0				0					0.00%	0.00%	0.00%	0.00%
Track & Field (Outdoor)	Boys	7th Grade			0	-										0				0					0.00%	0.00%	0.00%	0.00%
Volleyball	Boys	7th Grade			0											0				0					0.00%	0.00%	0.00%	0.00%
Water Polo	Boys	7th Grade			0											0				0					0.00%	0.00%	0.00%	0.00%
Wrestling	Boys	7th Grade			0											0				0					0.00%	0.00%	0.00%	0.00%
Basketball	Girls	Varsity			0											0				0					0.00%	0.00%	0.00%	0.00%
Bowling	Girls	Varsity			0								1			0				0					0.00%	0.00%	0.00%	0.00%
Competitive Spirit	Girls	Varsity			0											0				0					0.00%	0.00%	0.00%	0.00%
Cross Country	Girls	Varsity			0											0				0					0.00%	0.00%	0.00%	0.00%
Field Hockey	Girls	Varsity			0											0				0					0.00%	0.00%	0.00%	0.00%
Golf	Girls	Varsity			0											0				0					0.00%	0.00%	0.00%	0.00%
Gymnastics	Girls	Varsity			0											0				0					0.00%	0.00%	0.00%	0.00%
Lacrosse	Girls	Varsity			0											0				0					0.00%	0.00%	0.00%	0.00%
Rifle	Girls	Varsity			0											0				0					0.00%	0.00%	0.00%	0.00%
Soccer	Girls	Varsity			0											0				0					0.00%	0.00%	0.00%	0.00%
Softball, Fast Pitch	Girls	Varsity			0											0				0					0.00%	0.00%	0.00%	0.00%
Swimming and Diving	Girls	Varsity			0											0				0					0.00%	0.00%	0.00%	0.00%
Tennis Track & Field (Indoor)	Girls	Varsity Varsity			0											0				0					0.00%	0.00%	0.00%	0.00%
Track & Field (Indoor)	Girls	Varsity			0											0				0					0.00%	0.00%	0.00%	0.00%

	School: C	onnell El Scł	h - 2021							Page 2		: Team Info	rmatic	n								City SD - 1	05252602				
			n-2021			TEA							mauc								LLA. LITE						
			1					EIVIBE	RSHIP				1			П			_				COACHES	& TRAINE	RS		
Snort	/Girls	vel	(As Of The	umber of Pa Day Of The Fir eam Competit	rst Scheduled		on(s) T ompete				History YY, e.g. 1955)		Comp	etitions So Per Seaso	cheduled			mber of s Played	Per	NUM	IBER OF CO	ACHES PER T	EAM			ME SPENT BY R WITH EACH	
Sport	Boys/	Level												Per Seas			Jeas	5011		He	ad	Assis	stant	Trainer 1	Trainer 2	Trainer 3	Trainer 4
	B		Boys	Girls	TOTAL	F	w	s	Year Established ¹	Year of Demotion	Year of Elimination	Year of Reinstatement	F	w s	S Total	F	w	S T	otal	Full Time	Part Time	Full Time	Part Time	0.00%	0.00%	0.00%	0.00%
Track & Field (Outdoor)	Girls	Varsity			0										0				0					0.00%	0.00%	0.00%	0.00%
Volleyball	Girls	Varsity			0										0				0					0.00%	0.00%	0.00%	0.00%
Water Polo	Girls	Varsity			0										0				0					0.00%	0.00%	0.00%	0.00%
Basketball	Girls	Jr Varsity			0										0				0					0.00%	0.00%	0.00%	0.00%
Bowling	Girls	Jr Varsity			0										0				0					0.00%	0.00%	0.00%	0.00%
Competitive Spirit	Girls	Jr Varsity			0										0				0					0.00%	0.00%	0.00%	0.00%
Cross Country	Girls Girls	Jr Varsity			0										0				0					0.00%	0.00%	0.00%	0.00%
Field Hockey Golf	Girls	Jr Varsity Jr Varsity			0	-									0				0					0.00%	0.00%	0.00% 0.00%	0.00%
Gymnastics	Girls	Jr Varsity Jr Varsity			0										0				0					0.00%	0.00%	0.00%	0.00%
Lacrosse	Girls	Jr Varsity			0										0				0					0.00%	0.00%	0.00%	0.00%
Rifle	Girls	Jr Varsity			0										0				0					0.00%	0.00%	0.00%	0.00%
Soccer	Girls	Jr Varsity			0										0				0					0.00%	0.00%	0.00%	0.00%
Softball, Fast Pitch	Girls	Jr Varsity			0										0				0					0.00%	0.00%	0.00%	0.00%
Swimming and Diving	Girls	Jr Varsity			0										0				0					0.00%	0.00%	0.00%	0.00%
Tennis	Girls	Jr Varsity			0										0				0					0.00%	0.00%	0.00%	0.00%
Track & Field (Indoor)	Girls	Jr Varsity			0										0				0					0.00%	0.00%	0.00%	0.00%
Track & Field (Outdoor)	Girls	Jr Varsity			0										0				0					0.00%	0.00%	0.00%	0.00%
Volleyball	Girls	Jr Varsity			0										0				0					0.00%	0.00%	0.00%	0.00%
Water Polo	Girls	Jr Varsity			0										0				0					0.00%	0.00%	0.00%	0.00%
Basketball	Girls	Freshman			0										0				0					0.00%	0.00%	0.00%	0.00%
Bowling	Girls	Freshman			0										0				0					0.00%	0.00%	0.00%	0.00%
Competitive Spirit	Girls	Freshman			0										0				0					0.00%	0.00%	0.00%	0.00%
Cross Country	Girls	Freshman			0										0				0					0.00%	0.00%	0.00%	0.00%
Field Hockey	Girls	Freshman			0										0				0					0.00%	0.00%	0.00%	0.00%
Golf	Girls	Freshman			0										0				0					0.00%	0.00%	0.00%	0.00%
Gymnastics	Girls	Freshman			0										0				0					0.00%	0.00%	0.00%	0.00%
Lacrosse	Girls	Freshman			0										0				0					0.00%	0.00%	0.00%	0.00%
Rifle	Girls	Freshman			0										0				0					0.00%	0.00%	0.00%	0.00%
Soccer	Girls	Freshman			0										0				0					0.00%	0.00%	0.00%	0.00%
Softball, Fast Pitch	Girls	Freshman			0										0				0					0.00%	0.00%	0.00%	0.00%
Swimming and Diving	Girls	Freshman			0										0				0					0.00%	0.00%	0.00%	0.00%
Tennis	Girls	Freshman			0										0				0					0.00%	0.00%	0.00%	0.00%

School:	Connell	El Sch -	- 2021
---------	---------	----------	--------


	School: Co	onnell El Sc	ch - 2021						Page 2		: Team Info	rmation_							LEA: Erie	e City SD - 1	.05252602				
						TEAM I	MEMB	ERSHIP														S & TRAINE	RS		
Sport	Boys/Girls	Level	(As Of The	umber of Par Day Of The Fir eam Competiti	st Scheduled	Season(s Comp) Team			History (YY, e.g. 1955)		Total N Competitio Per S				otal Nun etitions Seaso	Played Pe	r	MBER OF CO	DACHES PER 1	EAM	PERCI ATHI	ENTAGE OF TI ETIC TRAINEI	R WITH EACH	TEAM
	Boy	-	Boys	Girls	TOTAL	F W	s	Year Established ¹	Year of Demotion	Year of Elimination	Year of Reinstatement	F W	s	Total	F	w	S Tot		Part Time		stant Part Time	Trainer 1 0.00%	Trainer 2 0.00%	Trainer 3 0.00%	Trainer 4 0.00%
Track & Field (Indoor)	Girls	Freshman			0									0			0					0.00%	0.00%	0.00%	0.00%
Track & Field (Outdoor)	Girls	Freshman			0									0			0					0.00%	0.00%	0.00%	0.00%
Volleyball	Girls	Freshman			0									0			0					0.00%	0.00%	0.00%	0.00%
Water Polo	Girls	Freshman			0									0			0					0.00%	0.00%	0.00%	0.00%
Basketball	Girls	8th Grade		7	7	Yes						12		12	12		12	1				0.00%	0.00%	0.00%	0.00%
Bowling	Girls	8th Grade			0									0			0					0.00%	0.00%	0.00%	0.00%
Competitive Spirit	Girls	8th Grade			0									0			0					0.00%	0.00%	0.00%	0.00%
Cross Country	Girls	8th Grade		5	5	Yes						6		6	6		6	1				0.00%	0.00%	0.00%	0.00%
Field Hockey	Girls	8th Grade			0									0			0					0.00%	0.00%	0.00%	0.00%
Golf	Girls	8th Grade			0									0			0					0.00%	0.00%	0.00%	0.00%
Gymnastics	Girls	8th Grade			0									0			0					0.00%	0.00%	0.00%	0.00%
Lacrosse	Girls	8th Grade			0									0			0					0.00%	0.00%	0.00%	0.00%
Rifle	Girls	8th Grade			0									0			0					0.00%	0.00%	0.00%	0.00%
Soccer	Girls	8th Grade		8	8		Yes						12	12			12 12	1				0.00%	0.00%	0.00%	0.00%
Softball, Fast Pitch	Girls	8th Grade			0									0			0					0.00%	0.00%	0.00%	0.00%
Swimming and Diving	Girls	8th Grade			0									0			0					0.00%	0.00%	0.00%	0.00%
Tennis	Girls	8th Grade			0									0			0					0.00%	0.00%	0.00%	0.00%
Track & Field (Indoor)	Girls	8th Grade			0									0			0					0.00%	0.00%	0.00%	0.00%
Track & Field (Outdoor)	Girls	8th Grade			0									0			0					0.00%	0.00%	0.00%	0.00%
Volleyball	Girls	8th Grade		8	8	Yes	5					12		12		12	12	1				0.00%	0.00%	0.00%	0.00%
Water Polo	Girls	8th Grade			0									0			0					0.00%	0.00%	0.00%	0.00%
Basketball	Girls	7th Grade		5	5	Yes						12		12	12		12					0.00%	0.00%	0.00%	0.00%
Bowling	Girls	7th Grade			0									0			0					0.00%	0.00%	0.00%	0.00%
Competitive Spirit	Girls	7th Grade			0									0			0					0.00%	0.00%	0.00%	0.00%
Cross Country	Girls	7th Grade		4	4	Yes						6		6	6		6	1				0.00%	0.00%	0.00%	0.00%
Field Hockey	Girls	7th Grade			0									0			0					0.00%	0.00%	0.00%	0.00%

	School: C	onnell El Scl	h - 2021							Page 2 -	Section 1:	Team Info	rmatio	on							LEA: Erie	City SD - 1	.05252602				
						TEA	AM M	IEMBE	RSHIP														COACHES	& TRAINE	RS		
Sport	s/Girls	Level	(As Of The	umber of Par Day Of The Firs eam Competitio	st Scheduled		son(s) T ompete				History YY, e.g. 1955)				mber of Scheduled ason	I Co	ompetiti	Numbe ons Play eason				ACHES PER 1		ATHL	ENTAGE OF TI ETIC TRAINEF	WITH EACH	TEAM
	Boys/	Ľ	Boys	Girls	TOTAL	F	w	s	Year Established ¹	Year of Demotion	Year of Elimination	Year of Reinstatement	F	w	S Tota	al F	= w	s	Total		Part Time	Assi Full Time	stant Part Time	Trainer 1 0.00%	Trainer 2 0.00%	Trainer 3 0.00%	Trainer 4 0.00%
Golf	Girls	7th Grade			0										0				0					0.00%	0.00%	0.00%	0.00%
Gymnastics	Girls	7th Grade			0										0				0					0.00%	0.00%	0.00%	0.00%
Lacrosse	Girls	7th Grade			0										0				0					0.00%	0.00%	0.00%	0.00%
Rifle	Girls	7th Grade			0										0				0					0.00%	0.00%	0.00%	0.00%
Soccer	Girls	7th Grade		6	6			Yes						12	12		12		12	1				0.00%	0.00%	0.00%	0.00%
Softball, Fast Pitch	Girls	7th Grade			0										0				0					0.00%	0.00%	0.00%	0.00%
Swimming and Diving	Girls	7th Grade			0										0				0					0.00%	0.00%	0.00%	0.00%
Tennis	Girls	7th Grade			0										0				0					0.00%	0.00%	0.00%	0.00%
Track & Field (Indoor)	Girls	7th Grade			0										0				0					0.00%	0.00%	0.00%	0.00%
Track & Field (Outdoor)	Girls	7th Grade			0										0				0					0.00%	0.00%	0.00%	0.00%
Volleyball	Girls	7th Grade		7	7		Yes							12	12		12		12	1				0.00%	0.00%	0.00%	0.00%
Water Polo	Girls	7th Grade			0										0				0					0.00%	0.00%	0.00%	0.00%
Enter Additional Team(s) Below:	1111	$\overline{\prime \prime \prime \prime \prime}$		VIII	0									111		1	M	M		1111	VIII	1111		0.00%	0.00%	0.00%	0.00%
					0										0				0					0.00%	0.00%	0.00%	0.00%
					0										0			-	0					0.00% 0.00%	0.00% 0.00%	0.00% 0.00%	0.00% 0.00%
					0										0				0					0.00%	0.00%	0.00%	0.00%
¹ For initial submission and for interscho	blastic athletic	teams that w	ere newly est	tablished.																							

2012 - 2013 School Year

School: Connell El Sch - 2021


							ATHLET	IC EXPENDI	TURES			
			Ε			S	CHOOL'S ANNU	JAL EXPENDITU	RES FOR EACH	ΓΕΑΜ		
Team	Boys/Girls	Level	Total Annual Team Expenditures	Travel ¹	Uniforms ²	Supplies and Equipment ³	Facilities ⁴	Other		ng Staff Compei r Sport per Seas		Co
									Fall	Winter	Spring	
			Totals	\$4,750.00	\$1,700.00	\$4,400.00	\$0.00	\$1,900.00	\$6,750.00	\$4,500.00	\$4,500.00	
Baseball	Boys	Varsity	\$0.00									-
Basketball	Boys	Varsity	\$0.00									-N
Bowling	Boys	Varsity Varsity	\$0.00 \$0.00							<u> </u>		
Cross Country Football	Boys Boys	Varsity	\$0.00							 		-
Golf	Boys	Varsity	\$0.00									-N
Lacrosse	Boys	Varsity	\$0.00									-1
Rifle	Boys	Varsity	\$0.00									
Soccer	Boys	Varsity	\$0.00									\neg
Swimming and Diving	Boys	Varsity	\$0.00									
Tennis	Boys	Varsity	\$0.00									N
Track & Field (Indoor)	Boys	Varsity	\$0.00									K
Track & Field (Outdoor)	Boys	Varsity	\$0.00									\neg
Volleyball	Boys	Varsity	\$0.00									-1/`
Water Polo	Boys	Varsity	\$0.00									N
Wrestling	Boys	, Varsity	\$0.00									-1
Baseball	Boys	Jr Varsity	\$0.00									N
Basketball	Boys	, Jr Varsity	\$0.00									N
Bowling	Boys	Jr Varsity	\$0.00									N
Cross Country	Boys	Jr Varsity	\$0.00									7
Football	Boys	Jr Varsity	\$0.00									
Golf	Boys	Jr Varsity	\$0.00									N
Lacrosse	Boys	Jr Varsity	\$0.00									N
Rifle	Boys	Jr Varsity	\$0.00									N
Soccer	Boys	Jr Varsity	\$0.00									
Swimming and Diving	Boys	Jr Varsity	\$0.00									N
Tennis	Boys	Jr Varsity	\$0.00									N
Track & Field (Indoor)	Boys	Jr Varsity	\$0.00									
Track & Field (Outdoor)	Boys	Jr Varsity	\$0.00									
Volleyball	Boys	Jr Varsity	\$0.00									
Water Polo	Boys	Jr Varsity	\$0.00									
Wrestling	Boys	Jr Varsity	\$0.00									
Baseball	Boys	Freshman	\$0.00									
Basketball	Boys	Freshman	\$0.00									_\`
Bowling	Boys	Freshman	\$0.00									\mathbb{N}
Cross Country	Boys	Freshman	\$0.00							ļ!	 	_\
Football	Boys	Freshman	\$0.00									N
Golf	Boys	Freshman	\$0.00									
	Boys	Freshman	\$0.00									
Rifle	Boys	Freshman	\$0.00									-
Soccer	Boys	Freshman	\$0.00								<u> </u>	
Swimming and Diving	Boys	Freshman	\$0.00									$-\lambda$
Tennis	Boys	Freshman	\$0.00									
Track & Field (Indoor)	Boys	Freshman	\$0.00									-
Track & Field (Outdoor)	Boys	Freshman	\$0.00									
Volleyball	Boys	Freshman	\$0.00								L	



2012 - 2013 School Year

School: Connell El Sch - 2021

			ε			S	CHOOL'S ANNU	JAL EXPENDITU	RES FOR EACH	ΓΕΑΜ		
Team	Boys/Girls	Level	Total Annual Team Expenditures	Travel ¹	Uniforms ²	Supplies and Equipment ³	Facilities ⁴	Other		ng Staff Compei r Sport per Seas		Co
									Fall	Winter	Spring	
Weter Dele	Davia	Freehreen	Totals	\$4,750.00	\$1,700.00	\$4,400.00	\$0.00	\$1,900.00	\$6,750.00	\$4,500.00	\$4,500.00	-
Water Polo	Boys	Freshman	\$0.00									-N
Wrestling	Boys	Freshman 8th Grade	\$0.00									-1
Baseball Basketball	Boys	8th Grade	\$0.00	¢1.000.00	¢500.00	¢000.00		¢200.00		¢2.250.00		-
Bowling	Boys Boys	8th Grade	\$4,950.00	\$1,000.00	\$500.00	\$900.00		\$300.00		\$2,250.00		-
Cross Country	Boys	8th Grade	\$0.00 \$3,100.00	\$450.00	\$100.00	\$100.00		\$200.00	\$2,250.00			-N
Football	Boys	8th Grade	\$3,100.00	\$450.00	\$100.00	\$100.00		\$200.00	\$2,230.00			-1/
Golf	Boys	8th Grade	\$0.00									-
Lacrosse	Boys	8th Grade	\$0.00 \$0.00									-
Rifle	Boys	8th Grade	\$0.00									-N
Soccer	Boys	8th Grade	\$0.00	\$1,000.00	\$200.00	\$800.00		\$300.00			\$2,250.00	
Swimming and Diving	Boys	8th Grade	\$0.00	\$1,000.00	Ş200.00	\$800.00		\$300.00			ŞZ,ZJU.UU	-
Tennis	Boys	8th Grade	\$0.00									-N
Track & Field (Indoor)	Boys	8th Grade	\$0.00									-1\
Track & Field (Outdoor)	Boys	8th Grade	\$0.00									-
Volleyball	Boys	8th Grade	\$0.00									-
Water Polo	Boys	8th Grade	\$0.00									-1\`
Wrestling	Boys	8th Grade	\$0.00									+
Baseball	Boys	7th Grade	\$0.00									-
Basketball	Boys	7th Grade	\$0.00									-N
Bowling	Boys	7th Grade	\$0.00									Ż
Cross Country	Boys	7th Grade	\$0.00									┺
Football	Boys	7th Grade	\$0.00									\neg
Golf	Boys	7th Grade	\$0.00									-1/
Lacrosse	Boys	7th Grade	\$0.00									\uparrow
Rifle	Boys	7th Grade	\$0.00									-
Soccer	Boys	7th Grade	\$0.00									\neg
Swimming and Diving	Boys	7th Grade	\$0.00									N
Tennis	Boys	7th Grade	\$0.00									\uparrow
Track & Field (Indoor)	Boys	7th Grade	\$0.00									\mathbb{N}
Track & Field (Outdoor)	Boys	7th Grade	\$0.00									
Volleyball	Boys	7th Grade	\$0.00									Ż
Water Polo	Boys	7th Grade	\$0.00									
Wrestling	Boys	7th Grade	\$0.00									N
Basketball	Girls	Varsity	\$0.00									
Bowling	Girls	Varsity	\$0.00									\mathbb{N}
Competitive Spirit	Girls	Varsity	\$0.00									
Cross Country	Girls	Varsity	\$0.00									N
Field Hockey	Girls	Varsity	\$0.00									Ż
Golf	Girls	Varsity	\$0.00									N
Gymnastics	Girls	Varsity	\$0.00									
Lacrosse	Girls	Varsity	\$0.00									N
Rifle	Girls	Varsity	\$0.00									\mathbb{N}
Soccer	Girls	, Varsity	\$0.00									N
Softball, Fast Pitch	Girls	Varsity	\$0.00									N
Swimming and Diving	Girls	Varsity	\$0.00									ľ
Tennis	Girls	Varsity	\$0.00									N
			÷3100									<u>_</u> ^




2012 - 2013 School Year

School: Connell El Sch - 2021

	ETIC E	VDENI	
АІПЬ	ETIUE	APENI	DITURES

			ε			S	CHOOL'S ANNU	JAL EXPENDITU	RES FOR EACH T	EAM		
Team	Boys/Girls	Level	Total Annual Team Expenditures	Travel ¹	Uniforms ²	Supplies and Equipment ³	Facilities ⁴	Other	per	ng Staff Compe Sport per Seas	son	Co
			Tatala	Ć4 750 00	ć1 700 00	ć 1 100 00	¢0.00	¢1 000 00	Fall	Winter	Spring	4
Track & Field (Indoor)	Girls	Varsity	Totals \$0.00	\$4,750.00	\$1,700.00	\$4,400.00	\$0.00	\$1,900.00	\$6,750.00	\$4,500.00	\$4,500.00	
Track & Field (Outdoor)	Girls	Varsity	\$0.00									-
Volleyball	Girls	Varsity	\$0.00									-
Water Polo	Girls	Varsity	\$0.00									
Basketball	Girls	Jr Varsity	\$0.00									1
Bowling	Girls	Jr Varsity	\$0.00									\mathbb{N}
Competitive Spirit	Girls	Jr Varsity	\$0.00									\sim
Cross Country	Girls	Jr Varsity	\$0.00									\mathbb{N}
Field Hockey	Girls	Jr Varsity	\$0.00									
Golf	Girls	Jr Varsity	\$0.00									N
Gymnastics	Girls	Jr Varsity	\$0.00									\mathbb{N}
Lacrosse	Girls	Jr Varsity	\$0.00									N
Rifle	Girls	Jr Varsity	\$0.00									N
Soccer	Girls	Jr Varsity	\$0.00									N
Softball, Fast Pitch	Girls	Jr Varsity	\$0.00									N
Swimming and Diving	Girls	Jr Varsity	\$0.00									N
Tennis	Girls	Jr Varsity	\$0.00									N
Track & Field (Indoor)	Girls	Jr Varsity	\$0.00									\mathbb{N}
Track & Field (Outdoor)	Girls	Jr Varsity	\$0.00									\mathcal{N}
Volleyball	Girls	Jr Varsity	\$0.00									N
Water Polo	Girls	Jr Varsity	\$0.00									
Basketball	Girls	Freshman	\$0.00									\mathbb{N}
Bowling	Girls	Freshman	\$0.00									
Competitive Spirit	Girls	Freshman	\$0.00									\mathbb{N}
Cross Country	Girls	Freshman	\$0.00									\mathbb{N}
Field Hockey	Girls	Freshman	\$0.00									\mathbb{N}
Golf	Girls	Freshman	\$0.00									\sim
Gymnastics	Girls	Freshman	\$0.00									\mathbb{N}
Lacrosse	Girls	Freshman	\$0.00									-N
Rifle	Girls	Freshman	\$0.00									
Soccer	Girls	Freshman	\$0.00									-//-
Softball, Fast Pitch	Girls	Freshman	\$0.00									-1
Swimming and Diving	Girls	Freshman	\$0.00									-
Tennis	Girls	Freshman	\$0.00									
Track & Field (Indoor)	Girls	Freshman	\$0.00									-//-
Track & Field (Outdoor)	Girls	Freshman	\$0.00									-1
Volleyball	Girls	Freshman	\$0.00									-
Water Polo	Girls	Freshman	\$0.00	64 000 CT	AF00.00	4000 CT		4000 CT	62.050.05			\sim
Basketball	Girls	8th Grade	\$4,950.00	\$1,000.00	\$500.00	\$900.00		\$300.00	\$2,250.00			-/
Bowling	Girls	8th Grade	\$0.00									-
Competitive Spirit	Girls	8th Grade	\$0.00		6400.00	6400.00		ć200.00	ća 250.00			-
Cross Country	Girls	8th Grade	\$2,650.00		\$100.00	\$100.00		\$200.00	\$2,250.00			-
Field Hockey	Girls	8th Grade	\$0.00									-\^
Golf	Girls	8th Grade	\$0.00									-
Gymnastics	Girls	8th Grade	\$0.00									-
Lacrosse	Girls	8th Grade	\$0.00									-\
Rifle	Girls	8th Grade	\$0.00	L								$ \bot $



2012 - 2013 School Year

School: Connell El Sch - 2021

Page 3 - Section 1: Financial Information

ATHLETIC EXPENDITURES

	NUMERICAL CALCULAR CAL												
			Ε			S	CHOOL'S ANNU	JAL EXPENDITU	RES FOR EACH	TEAM			
Team	Boys/Girls	Level	Total Annual Tea Expenditures	Travel ¹	Uniforms ²		Facilities ⁴	Other					
									Fall	Winter	Spring		
			Totals	\$4,750.00	\$1,700.00	\$4,400.00	\$0.00	\$1,900.00					
Soccer	Girls	8th Grade	\$4,450.00	\$1,000.00	\$100.00	\$800.00		\$300.00			\$2,250.00		
Softball, Fast Pitch	Girls	8th Grade	\$0.00										
Swimming and Diving	Girls	8th Grade	\$0.00										
Tennis	Girls	8th Grade	\$0.00										
Track & Field (Indoor)	Girls	8th Grade											
Track & Field (Outdoor)	Girls	8th Grade											
Volleyball	Girls	8th Grade		\$300.00	\$200.00	\$800.00		\$300.00		\$2,250.00			
Water Polo	Girls	8th Grade											
Basketball	Girls	7th Grade											
Bowling	Girls	7th Grade											
Competitive Spirit	Girls	7th Grade											
Cross Country	Girls	7th Grade	\$0.00										
Field Hockey	Girls	7th Grade	\$0.00										
Golf	Girls	7th Grade	\$0.00										
Gymnastics	Girls	7th Grade	\$0.00										
Lacrosse	Girls	7th Grade	\$0.00										
Rifle	Girls	7th Grade	\$0.00										
Soccer	Girls	7th Grade	\$0.00										
Softball, Fast Pitch	Girls	7th Grade	\$0.00										
Swimming and Diving	Girls	7th Grade	\$0.00	-									
Tennis	Girls	7th Grade	\$0.00										
Track & Field (Indoor)	Girls	7th Grade	\$0.00	-									
Track & Field (Outdoor)	Girls	7th Grade	\$0.00										
Volleyball	Girls	7th Grade	\$0.00										
Water Polo	Girls	7th Grade	\$0.00										
Enter Additional Team(s) Below:	/////			//////	VIIII	MIII	MIII	((((()	MIII	MIII	VIIII		
			\$0.00										
			\$0.00										
			\$0.00										
			\$0.00										
			\$0.00										

¹ Travel (transportation, housing furnished during travel & per diem dining allowances).


Purchase and/or Replacement of Athletic Uniforms (clothing for practice & competition).

³ Purchase and/or Replacement of Equipment and Supplies.

⁴ Expenditures for Construction, Renovation, Maintenance, Rental, Expansion and Repair of Athletic Facilities.

Note: For a facility shared by multiple teams, calculate per team cost by dividing total facility expenditures by number of teams using facility or by using the percentage of time used by each team.

⁵ Non-school funding will be reportable in 2014 (2013 - 2014 school year).



2012 - 2013 School Year

School: Connell El Sch - 2021

Page 4 - Section 1: Comments

LEA: Erie City SD - 105252602

Please Provide All Applicable Comments Below

For Best Results, Compose In A Word Processor, Copy And Paste To The Formula Bar Above, Then Press Enter. Input Is Limited To 100 Characters


Middle School that does not have participation may participate at the nearest school to their home.

Boys at any of the Middle School may participate in the district wide wrestling program at Roosevelt.

Middle School student may participate in the district wide Middle School swimming program held at Central Tech H.S.

All programs are 7th and 8th grade teams combined.

7th and 8th grade boys are permitted to participate on the 9th grade football program at the high school closest to their home.



INTERSCHOLASTIC ATHLETIC OPPORTUNITIES DISCLOSURE FORM 5.1 2012 - 2013 School Year												
Page 1 - Section 1:	General I	nformation			Ver	5.1						
LEA & Scho	ol Inform	ation										
LEA Name:			Erie City Sl	D								
LEA Address:		148 W	21st St Erie,	PA 16502								
LEA AUN:			105252602	2								
School Name:			Diehl El Sc	h								
School Address:		2327 Fairmou	int Pkwy Erie,	PA 16510-	1401							
School Number:			2003									
School Enrollment Data												
		Grade	Boys	Girls	Total							
7th 23 22 45												
		8th	20	17	37							
		9th	0	0	0							
		10th	0	0	0							
		11th 12th	0	0	0							
		Total	43	39	0 82							
Contact	Informati		10									
Name of LEAs Title IX Compliance Officer:				_								
Telephone Number:					Extension:							
Email Address:												
Name of Individual Completing This Form:	Gregory	Holland										
Telephone Number:	814-874-0	6245			Extension:							
Email Address:	gholland	periesd.org										
Interscholastic	Team Spo	onsorship										
Does This School Sponsor Any Interscholastic Athletic Teams? (Yes or No)			Yes									
If Your Answer To The Above Question Is No, Stop! If You Have Athletes Playing For Another School, Please Explain On Page 4. Otherwise, You Do Not Need To Complete The Remainder Of The Survey For This School. Please Submit Per The Instructions Provided.												

	School: D	iehl El Sch -	2003							Page 2	Section 1	: Team Info	rmatic	on						LEA: Erie	City SD - 1	05252602				
						TEA	M ME	MBER	SHIP													COACHES	& TRAINE	RS		
Sport	soys/Girls	evel	(As Of The	umber of Pa Day Of The Fin eam Competit	rst Scheduled		n(s) Te mpetes				History YY, e.g. 1955)		Comp	otal Numbo etitions Sc Per Seasc	heduled		al Num itions F Seaso	layed Per		MBER OF CO			ATHL	ETIC TRAINE	IME SPENT BY R WITH EACH	TEAM
	Boy	Ľ	Boys	Girls	TOTAL	F	w	s	Year Established ¹	Year of Demotion	Year of Elimination	Year of Reinstatement	F	w s	Total	F	w	S Tota		ead Part Time	Assis Full Time	Part Time	Trainer 1 0.00%	Trainer 2 0.00%	Trainer 3 0.00%	Trainer 4 0.00%
Baseball	Boys	Varsity			0				Established	Demotion	Elimination	Reinstatement			0			0	1		1		0.00%	0.00%	0.00%	0.00%
Basketball	Boys	Varsity			0										0			0	1		1		0.00%	0.00%	0.00%	0.00%
Bowling	Boys	Varsity			0										0			0					0.00%	0.00%	0.00%	0.00%
Cross Country	Boys	Varsity			0										0			0	1				0.00%	0.00%	0.00%	0.00%
Football	Boys	Varsity			0										0			0	1		3		0.00%	0.00%	0.00%	0.00%
Golf	Boys	Varsity			0										0			0	1				0.00%	0.00%	0.00%	0.00%
Lacrosse	Boys	Varsity			0										0			0					0.00%	0.00%	0.00%	0.00%
Rifle	Boys	Varsity			0										0			0					0.00%	0.00%	0.00%	0.00%
Soccer	Boys	Varsity			0										0			0	1		1		0.00%	0.00%	0.00%	0.00%
Swimming and Diving	Boys	Varsity			0										0			0	1				0.00%	0.00%	0.00%	0.00%
Tennis	Boys	Varsity			0										0			0					0.00%	0.00%	0.00%	0.00%
Track & Field (Indoor)	Boys	Varsity			0										0			0					0.00%	0.00%	0.00%	0.00%
Track & Field (Outdoor)	Boys	Varsity			0										0			0	1		1		0.00%	0.00%	0.00%	0.00%
Volleyball	Boys	Varsity			0										0			0					0.00%	0.00%	0.00%	0.00%
Water Polo	Boys	Varsity			0										0			0					0.00%	0.00%	0.00%	0.00%
Wrestling	Boys	Varsity			0										0			0	1		1		0.00%	0.00%	0.00%	0.00%
Baseball	Boys	Jr Varsity			0										0			0	1				0.00%	0.00%	0.00%	0.00%
Basketball	Boys	Jr Varsity			0										0			0	1				0.00%	0.00%	0.00%	0.00%
Bowling	Boys	Jr Varsity			0										0			0	_				0.00%	0.00%	0.00%	0.00%
Cross Country	Boys	Jr Varsity			0										0			0					0.00%	0.00%	0.00%	0.00%
Football	Boys	Jr Varsity			0										0			0	1		1		0.00%	0.00%	0.00%	0.00%
Golf	Boys	Jr Varsity			0										0		_	0					0.00%	0.00%	0.00%	0.00%
	Boys	Jr Varsity			0										0			0	_				0.00%	0.00%	0.00%	0.00%
Rifle	Boys	Jr Varsity			0									12	0		_	0					0.00%	0.00%	0.00%	0.00%
Soccer	Boys	Jr Varsity			0									12	12	12		12					0.00%	0.00%	0.00%	0.00%
Swimming and Diving Tennis	Boys	Jr Varsity			0										0			0					0.00%	0.00%	0.00%	0.00%
Track & Field (Indoor)	Boys Boys	Jr Varsity Jr Varsity			0										0			0	-				0.00%	0.00% 0.00%	0.00% 0.00%	0.00%
Track & Field (Indoor)	Boys	Jr Varsity			0										0			0					0.00%	0.00%	0.00%	0.00%
Volleyball	Boys	Jr Varsity			0										0			0					0.00%	0.00%	0.00%	0.00%
Water Polo	Boys	Jr Varsity			0										0			0					0.00%	0.00%	0.00%	0.00%
Wrestling	Boys	Jr Varsity			0										0			0	1				0.00%	0.00%	0.00%	0.00%
Baseball	Boys	Freshman			0										0			0					0.00%	0.00%	0.00%	0.00%
Basketball	Boys	Freshman			0										0			0	1				0.00%	0.00%	0.00%	0.00%
Bowling	Boys	Freshman			0										0			0					0.00%	0.00%	0.00%	0.00%
Cross Country	Boys	Freshman			0										0			0					0.00%	0.00%	0.00%	0.00%
Football	Boys	Freshman			0										0			0	1				0.00%	0.00%	0.00%	0.00%

School: Diehl El Sch - 20)C)
---------------------------	----	---

	School: D	iehl El Sch ·	- 2003							Page 2	- Section 1	: Team Info	rmati	on							LEA: Erie	e City SD - 1	105252602				
						TE	AM N	IEMBE	ERSHIP														COACHES	5 & TRAINE	RS		
Sport	Boys/Girls	Level	(As Of The	umber of Par Day Of The Fir eam Competition	st Scheduled		ason(s) ⁻ Compet				History YYY, e.g. 1955)			otal Nu petition Per Se	is Schec		Tot Compe	al Numb itions Pl Season	ayed Pe	r		DACHES PER T		ATHI	ENTAGE OF TI ETIC TRAINER	R WITH EACH	TEAM
	Boy	Ľ	Boys	Girls	TOTAL	F	w	s	Year Established ¹	Year of Demotion	Year of Elimination	Year of Reinstatement	F	w	s	Total	F	w s	5 Tota		ead Part Time	Full Time	istant Part Time	Trainer 1 0.00%	Trainer 2 0.00%	Trainer 3 0.00%	Trainer 4 0.00%
Golf	Boys	Freshman			0											0			0					0.00%	0.00%	0.00%	0.00%
Lacrosse	Boys	Freshman			0											0			0					0.00%	0.00%	0.00%	0.00%
Rifle	Boys	Freshman			0											0			0					0.00%	0.00%	0.00%	0.00%
Soccer	Boys	Freshman			0											0			0					0.00%	0.00%	0.00%	0.00%
Swimming and Diving	Boys	Freshman			0											0			0					0.00%	0.00%	0.00%	0.00%
Tennis	Boys	Freshman			0											0			0					0.00%	0.00%	0.00%	0.00%
Track & Field (Indoor)	Boys	Freshman			0											0			0					0.00%	0.00%	0.00%	0.00%
Track & Field (Outdoor)	Boys	Freshman			0											0			0					0.00%	0.00%	0.00%	0.00%
Volleyball	Boys	Freshman			0											0			0					0.00%	0.00%	0.00%	0.00%
Water Polo	Boys	Freshman			0											0			0					0.00%	0.00%	0.00%	0.00%
Wrestling	Boys	Freshman			0											0			0					0.00%	0.00%	0.00%	0.00%
Baseball	Boys	8th Grade			0											0			0					0.00%	0.00%	0.00%	0.00%
Basketball	Boys	8th Grade	6		6		Yes							12		12		12	12	1				0.00%	0.00%	0.00%	0.00%
Bowling	Boys	8th Grade			0											0			0					0.00%	0.00%	0.00%	0.00%
Cross Country	Boys	8th Grade			0											0			0					0.00%	0.00%	0.00%	0.00%
Football	Boys	8th Grade			0											0			0					0.00%	0.00%	0.00%	0.00%
Golf	Boys	8th Grade			0											0			0					0.00%	0.00%	0.00%	0.00%
Lacrosse	Boys	8th Grade			0											0			0					0.00%	0.00%	0.00%	0.00%
Rifle	Boys	8th Grade			0											0			0					0.00%	0.00%	0.00%	0.00%
Soccer	Boys	8th Grade	9		9			Yes							10	10		1	0 10	1				0.00%	0.00%	0.00%	0.00%
Swimming and Diving	Boys	8th Grade			0											0			0					0.00%	0.00%	0.00%	0.00%
Tennis	Boys	8th Grade			0											0			0					0.00%	0.00%	0.00%	0.00%
Track & Field (Indoor)	Boys	8th Grade			0											0			0					0.00%	0.00%	0.00%	0.00%
Track & Field (Outdoor)	Boys	8th Grade			0											0			0					0.00%	0.00%	0.00%	0.00%
Volleyball	Boys	8th Grade			0											0			0					0.00%	0.00%	0.00%	0.00%
Water Polo	Boys	8th Grade			0											0			0					0.00%	0.00%	0.00%	0.00%

	School	: D	iehl	El	Sch		20	0
--	--------	-----	------	----	-----	--	----	---

	School: D	iehl El Sch -	200 <u>3</u>							Page 2	- Section 1	: Team Info	ormatio	on							LEA: Erie	e City SD - 1	105252602	·			
						TE	AM M	EMBE	RSHIP															S & TRAINE	RS		
Sport	Boys/Girls	Level	(As Of The	umber of Par Day Of The Fir am Competiti	st Scheduled		son(s) T Compete				History (YY, e.g. 1955)			otal Numb oetitions S Per Seas	chedule		Total Nu petition Sea				MBER OF CO ead	DACHES PER 1	TEAM istant		ETIC TRAINE	IME SPENT B R WITH EACH Trainer 3	
	Boy		Boys	Girls	TOTAL	F	w	s	Year Established ¹	Year of Demotion	Year of Elimination	Year of Reinstatement	F	w	S Tot	al F	w	s	Total			Full Time			Trainer 2 0.00%	0.00%	0.00%
Wrestling	Boys	8th Grade			0										0				0					0.00%	0.00%	0.00%	0.00%
Baseball	Boys	7th Grade			0										0				0					0.00%	0.00%	0.00%	0.00%
Basketball	Boys	7th Grade	8		8		Yes							12	12		12		12	1				0.00%	0.00%	0.00%	0.00%
Bowling	Boys	7th Grade			0										0				0					0.00%	0.00%	0.00%	0.00%
Cross Country	Boys	7th Grade			0										0				0					0.00%	0.00%	0.00%	0.00%
Football	Boys	7th Grade			0										0				0					0.00%	0.00%	0.00%	0.00%
Golf	Boys	7th Grade			0										0				0					0.00%	0.00%	0.00%	0.00%
Lacrosse	Boys	7th Grade			0										0				0					0.00%	0.00%	0.00%	0.00%
Rifle	Boys	7th Grade			0										0				0					0.00%	0.00%	0.00%	0.00%
Soccer	Boys	7th Grade	7		7			Yes						1	12 12	2		12	12	1				0.00%	0.00%	0.00%	0.00%
Swimming and Diving	Boys	7th Grade			0										0				0					0.00%	0.00%	0.00%	0.00%
Tennis	Boys	7th Grade			0										0				0					0.00%	0.00%	0.00%	0.00%
Track & Field (Indoor)	Boys	7th Grade			0										0				0					0.00%	0.00%	0.00%	0.00%
Track & Field (Outdoor)	Boys	7th Grade			0										0				0					0.00%	0.00%	0.00%	0.00%
Volleyball	Boys	7th Grade			0										0				0					0.00%	0.00%	0.00%	0.00%
Water Polo	Boys	7th Grade			0										0				0					0.00%	0.00%	0.00%	0.00%
Wrestling	Boys	7th Grade			0										0				0					0.00%	0.00%	0.00%	0.00%
Basketball	Girls	Varsity			0										0				0					0.00%	0.00%	0.00%	0.00%
Bowling	Girls	Varsity			0										0				0		1			0.00%	0.00%	0.00%	0.00%
Competitive Spirit	Girls	Varsity			0										0				0					0.00%	0.00%	0.00%	0.00%
Cross Country	Girls	Varsity			0										0				0					0.00%	0.00%	0.00%	0.00%
Field Hockey	Girls	Varsity			0										0				0					0.00%	0.00%	0.00%	0.00%
Golf	Girls	Varsity			0										0				0					0.00%	0.00%	0.00%	0.00%
Gymnastics	Girls	Varsity			0										0				0					0.00%	0.00%	0.00%	0.00%
Lacrosse	Girls	Varsity			0										0				0					0.00%	0.00%	0.00%	0.00%
Rifle	Girls	Varsity			0										0				0					0.00%	0.00%	0.00%	0.00%
Soccer	Girls	Varsity			0										0				0					0.00%	0.00%	0.00%	0.00%
Softball, Fast Pitch	Girls	Varsity			0										0				0					0.00%	0.00%	0.00%	0.00%
Swimming and Diving	Girls	Varsity			0										0				0					0.00%	0.00%	0.00%	0.00%
Tennis	Girls	Varsity			0										0				0					0.00%	0.00%	0.00%	0.00%
Track & Field (Indoor)	Girls	Varsity			0										0				0					0.00%	0.00%	0.00%	0.00%

	School D	iehl El Sch -	2003							Page 2		: Team Info	rmatic	on						LFA: Frie	e City SD - 1	05252602				
						TEA	MM	EMBE	RSHIP				innettic										& TRAINE	RS		
Sport	Boys/Girls	Level	(As Of The	umber of Par Day Of The Fir eam Competiti	rst Scheduled	Seaso	on(s) Te ompete	eam			History YY, e.g. 1955)		Comp	otal Numb etitions So Per Seaso	cheduled		tal Num etitions Seaso	Played Pe	er	JMBER OF CO	OACHES PER T		PERCE	ENTAGE OF T	ME SPENT BY R WITH EACH ⁻ Trainer 3	
	Bo		Boys	Girls	TOTAL	F	w	s	Year Established ¹	Year of Demotion	Year of Elimination	Year of Reinstatement	F	w	S Total	F	w	S Tot	al Full Time	e Part Time	Full Time	Part Time	0.00%	0.00%	0.00%	0.00%
Track & Field (Outdoor)	Girls	Varsity			0				Lotabilorica						0			C					0.00%	0.00%	0.00%	0.00%
Volleyball	Girls	Varsity			0										0			C					0.00%	0.00%	0.00%	0.00%
Water Polo	Girls	Varsity			0										0			C					0.00%	0.00%	0.00%	0.00%
Basketball	Girls	Jr Varsity			0										0			C					0.00%	0.00%	0.00%	0.00%
Bowling	Girls	Jr Varsity			0										0			C					0.00%	0.00%	0.00%	0.00%
Competitive Spirit	Girls	Jr Varsity			0	╢──┤									0	\parallel		0					0.00%	0.00%	0.00%	0.00%
Cross Country	Girls	Jr Varsity			0	╢──┤									0	╢──┤		0					0.00%	0.00%	0.00%	0.00%
Field Hockey Golf	Girls Girls	Jr Varsity Jr Varsity			0										0			0					0.00%	0.00%	0.00%	0.00%
Gon Gymnastics	Girls	Jr Varsity Jr Varsity			0										0								0.00%	0.00% 0.00%	0.00% 0.00%	0.00%
Lacrosse	Girls	Jr Varsity			0										0			0					0.00%	0.00%	0.00%	0.00%
Rifle	Girls	Jr Varsity			0										0			0					0.00%	0.00%	0.00%	0.00%
Soccer	Girls	Jr Varsity			0										0			0					0.00%	0.00%	0.00%	0.00%
Softball, Fast Pitch	Girls	Jr Varsity			0										0			C					0.00%	0.00%	0.00%	0.00%
Swimming and Diving	Girls	Jr Varsity			0										0			C					0.00%	0.00%	0.00%	0.00%
Tennis	Girls	Jr Varsity			0										0			C					0.00%	0.00%	0.00%	0.00%
Track & Field (Indoor)	Girls	Jr Varsity			0										0			C					0.00%	0.00%	0.00%	0.00%
Track & Field (Outdoor)	Girls	Jr Varsity			0										0			C					0.00%	0.00%	0.00%	0.00%
Volleyball	Girls	Jr Varsity			0										0			C					0.00%	0.00%	0.00%	0.00%
Water Polo	Girls	Jr Varsity			0									_	0			C					0.00%	0.00%	0.00%	0.00%
Basketball	Girls	Freshman			0										0			C					0.00%	0.00%	0.00%	0.00%
Bowling	Girls	Freshman			0										0			C					0.00%	0.00%	0.00%	0.00%
Competitive Spirit	Girls	Freshman			0										0			C					0.00%	0.00%	0.00%	0.00%
Cross Country	Girls	Freshman			0										0			C					0.00%	0.00%	0.00%	0.00%
Field Hockey	Girls	Freshman			0										0			C					0.00%	0.00%	0.00%	0.00%
Golf	Girls	Freshman			0										0			C					0.00%	0.00%	0.00%	0.00%
Gymnastics	Girls	Freshman			0										0			C					0.00%	0.00%	0.00%	0.00%
Lacrosse	Girls	Freshman			0										0			C					0.00%	0.00%	0.00%	0.00%
Rifle	Girls	Freshman			0										0			C					0.00%	0.00%	0.00%	0.00%
Soccer	Girls	Freshman			0										0			C					0.00%	0.00%	0.00%	0.00%
Softball, Fast Pitch	Girls	Freshman			0										0			C	_				0.00%	0.00%	0.00%	0.00%
Swimming and Diving	Girls	Freshman			0										0			0	_				0.00%	0.00%	0.00%	0.00%
Tennis	Girls	Freshman			0										0			C					0.00%	0.00%	0.00%	0.00%

	School: D)iehl El Sch -	- 2003							Page 2	- Section 1	: Team Info	ormatio	on								LEA: Erie	City SD - 1	052 <u>52602</u>				
						TE		1EMBE	ERSHIP																S & TRAINE	RS		
Sport	Boys/Girls	Level	(As Of The	umber of Par Day Of The Fir eam Competiti	st Scheduled		son(s) T Compet				History (YY, e.g. 1955)				umber o ns Scheo eason				mber of s Played son			/IBER OF CO	ACHES PER T	'EAM stant		ENTAGE OF TI ETIC TRAINER Trainer 2		
	Boy		Boys	Girls	TOTAL	F	w	s	Year Established ¹	Year of Demotion	Year of Elimination	Year of Reinstatement	F	w	s	Total	F	w	s ·	Total		Part Time	1	Part Time	0.00%	0.00%	0.00%	0.00%
Track & Field (Indoor)	Girls	Freshman			0											0				0					0.00%	0.00%	0.00%	0.00%
Track & Field (Outdoor)	Girls	Freshman			0											0				0					0.00%	0.00%	0.00%	0.00%
Volleyball	Girls	Freshman			0											0				0					0.00%	0.00%	0.00%	0.00%
Water Polo	Girls	Freshman			0											0				0					0.00%	0.00%	0.00%	0.00%
Basketball	Girls	8th Grade		6	6	Yes							12			12	12			12	1				0.00%	0.00%	0.00%	0.00%
Bowling	Girls	8th Grade			0											0				0					0.00%	0.00%	0.00%	0.00%
Competitive Spirit	Girls	8th Grade			0											0				0					0.00%	0.00%	0.00%	0.00%
Cross Country	Girls	8th Grade			0											0				0					0.00%	0.00%	0.00%	0.00%
Field Hockey	Girls	8th Grade			0											0				0					0.00%	0.00%	0.00%	0.00%
Golf	Girls	8th Grade			0											0				0					0.00%	0.00%	0.00%	0.00%
Gymnastics	Girls	8th Grade			0											0				0					0.00%	0.00%	0.00%	0.00%
Lacrosse	Girls	8th Grade			0											0				0					0.00%	0.00%	0.00%	0.00%
Rifle	Girls	8th Grade			0											0				0					0.00%	0.00%	0.00%	0.00%
Soccer	Girls	8th Grade		9	9			Yes							12	12			12	12	1				0.00%	0.00%	0.00%	0.00%
Softball, Fast Pitch	Girls	8th Grade			0											0				0					0.00%	0.00%	0.00%	0.00%
Swimming and Diving	Girls	8th Grade			0											0				0					0.00%	0.00%	0.00%	0.00%
Tennis	Girls	8th Grade			0											0				0					0.00%	0.00%	0.00%	0.00%
Track & Field (Indoor)	Girls	8th Grade			0											0				0					0.00%	0.00%	0.00%	0.00%
Track & Field (Outdoor)	Girls	8th Grade			0											0				0					0.00%	0.00%	0.00%	0.00%
Volleyball	Girls	8th Grade		8	8		Yes							12		12		12		12	1				0.00%	0.00%	0.00%	0.00%
Water Polo	Girls	8th Grade			0											0				0					0.00%	0.00%	0.00%	0.00%
Basketball	Girls	7th Grade		4	4	Yes							12			12	12			12	1				0.00%	0.00%	0.00%	0.00%
Bowling	Girls	7th Grade			0											0				0					0.00%	0.00%	0.00%	0.00%
Competitive Spirit	Girls	7th Grade			0											0				0					0.00%	0.00%	0.00%	0.00%
Cross Country	Girls	7th Grade			0											0				0					0.00%	0.00%	0.00%	0.00%
Field Hockey	Girls	7th Grade			0											0				0					0.00%	0.00%	0.00%	0.00%


Sport Signature Total Number of Participants (As Of The Day Of The First Scheduled Team Competition) Season(s) Team Competes Team Competes Total Number of Participants (Form Girls 7th Grade 0 </th <th></th> <th>School: D</th> <th>iehl El Sch -</th> <th>2003</th> <th></th> <th></th> <th></th> <th></th> <th></th> <th></th> <th>Page</th>		School: D	iehl El Sch -	2003							Page
Sport Image: Season (s) ream competition Sport Season (s) ream competition Sport Sport Sport Sport <th></th> <th></th> <th></th> <th></th> <th></th> <th></th> <th>TEA</th> <th>M M</th> <th>EMBE</th> <th>RSHIP</th> <th></th>							TEA	M M	EMBE	RSHIP	
Boys Girls TOTAL F W S Established ¹ Demot	sport	ys/Girls	Level	(As Of The	Day Of The Firs	t Scheduled					T (Form
Girls 7th Grade 0		Bo		Boys	Girls	TOTAL	F	w	s		
		Girls	7th Grade			0					

	School: Di	iehl El Sch -	2003							Page 2 -	Section 1	Team Info	rmati	on								LEA: Erie	e City SD - 1	05252602				
						TEA	M ME	EMBE	RSHIP				-											COACHES	& TRAINE	RS		
Sport	Boys/Girls	Level	(As Of The I	umber of Par Day Of The Firs am Competitio	st Scheduled		on(s) Te ompete				History YY, e.g. 1955)			otal Nu petition Per Se	s Schee	-	Tot Compe	al Nun titions Seaso	Played				ACHES PER 1		ATH	ETIC TRAINE	IME SPENT BY R WITH EACH	TEAM
oport	Boys	Le							Year	Year of	Year of	Year of										ead		istant	Trainer 1	Trainer 2	Trainer 3	Trainer 4
			Boys	Girls	TOTAL	F	W	S	Established ¹	Demotion	Elimination	Reinstatement	F	W	S	Total	F	w	S	Total	Full Time	Part Time	Full Time	Part Time	0.00%	0.00%	0.00%	0.00%
Golf	Girls	7th Grade			0											0				0					0.00%	0.00%	0.00%	0.00%
Gymnastics	Girls	7th Grade			0											0				0					0.00%	0.00%	0.00%	0.00%
Lacrosse	Girls	7th Grade			0											0				0					0.00%	0.00%	0.00%	0.00%
Rifle	Girls	7th Grade			0											0				0					0.00%	0.00%	0.00%	0.00%
Soccer	Girls	7th Grade		7	7			Yes							12	12			12	12					0.00%	0.00%	0.00%	0.00%
Softball, Fast Pitch	Girls	7th Grade			0											0				0					0.00%	0.00%	0.00%	0.00%
Swimming and Diving	Girls	7th Grade			0											0				0					0.00%	0.00%	0.00%	0.00%
Tennis	Girls	7th Grade			0											0				0					0.00%	0.00%	0.00%	0.00%
Track & Field (Indoor)	Girls	7th Grade			0											0				0					0.00%	0.00%	0.00%	0.00%
Track & Field (Outdoor)	Girls	7th Grade			0											0				0					0.00%	0.00%	0.00%	0.00%
Volleyball	Girls	7th Grade		5	5		Yes								12	12			12	12					0.00%	0.00%	0.00%	0.00%
Water Polo	Girls	7th Grade			0											0				0					0.00%	0.00%	0.00%	0.00%
Enter Additional Team(s) Below:	$\overline{}$	$\overline{)}$	$\overline{7111}$				11	11		()))))	$\overline{(1)}$	$\overline{(1)}$			11		\overline{M}	M	11		()))	VIII		V U U				////
					0											0			_	0					0.00%	0.00%	0.00%	0.00%
					0											0				0					0.00%	0.00%	0.00%	0.00%
					0											0				0					0.00%	0.00%	0.00%	0.00%
					0											0				0					0.00%	0.00%	0.00%	0.00%
¹ For initial submission and for interscho	itial submission and for interscholastic athletic teams that were newly established.																											

2012 - 2013 School Year

School: Diehl El Sch - 2003

							ATHLET	IC EXPENDI	TURES			
			m			S	CHOOL'S ANNU	JAL EXPENDITU	RES FOR EACH 1	EAM		
Team	Boys/Girls	Level	Total Annual Team Expenditures	Travel ¹	Uniforms ²	Supplies and Equipment ³	Facilities ⁴	Other		ng Staff Compe Sport per Seas		Co
									Fall	Winter	Spring	
			Totals	\$4,300.00	\$1,500.00	\$4,200.00	\$0.00	\$1,500.00	\$2,812.00	\$5,062.00	\$4,500.00	
Baseball	Boys	Varsity	\$0.00									-
Basketball	Boys	Varsity	\$0.00									-\\
Bowling	Boys	Varsity	\$0.00									-1
Cross Country Football	Boys	Varsity	\$0.00									-
Golf	Boys Boys	Varsity Varsity	\$0.00 \$0.00									
Lacrosse	Boys	Varsity	\$0.00									-1
Rifle	Boys	Varsity	\$0.00									
Soccer	Boys	Varsity	\$0.00									
Swimming and Diving	Boys	Varsity	\$0.00									
Tennis	Boys	Varsity	\$0.00									-
Track & Field (Indoor)	Boys	Varsity	\$0.00									
Track & Field (Outdoor)	Boys	Varsity	\$0.00									\mathbb{N}
Volleyball	Boys	Varsity	\$0.00									-
Water Polo	Boys	Varsity	\$0.00									\mathbb{N}
Wrestling	Boys	Varsity	\$0.00									-[]]
Baseball	Boys	Jr Varsity	\$0.00									
Basketball	Boys	Jr Varsity	\$0.00									\sim
Bowling	Boys	Jr Varsity	\$0.00									
Cross Country	Boys	Jr Varsity	\$0.00									-[\]
Football	Boys	Jr Varsity	\$0.00									
Golf	Boys	Jr Varsity	\$0.00									
Lacrosse	Boys	Jr Varsity	\$0.00									
Rifle	Boys	Jr Varsity	\$0.00									
Soccer	Boys	Jr Varsity	\$0.00									N
Swimming and Diving	Boys	Jr Varsity	\$0.00									N
Tennis	Boys	Jr Varsity	\$0.00									N
Track & Field (Indoor)	Boys	Jr Varsity	\$0.00									
Track & Field (Outdoor)	Boys	Jr Varsity	\$0.00									N
Volleyball	Boys	Jr Varsity	\$0.00									N
Water Polo	Boys	Jr Varsity	\$0.00									N
Wrestling	Boys	Jr Varsity	\$0.00									
Baseball	Boys	Freshman	\$0.00									N
Basketball	Boys	Freshman	\$0.00									N
Bowling	Boys	Freshman	\$0.00									
Cross Country	Boys	Freshman	\$0.00									\mathbb{N}
Football	Boys	Freshman	\$0.00									N
Golf	Boys	Freshman	\$0.00									\mathbb{N}
Lacrosse	Boys	Freshman	\$0.00									
Rifle	Boys	Freshman	\$0.00									
Soccer	Boys	Freshman	\$0.00									N
Swimming and Diving	Boys	Freshman	\$0.00									
Tennis	Boys	Freshman	\$0.00									
Track & Field (Indoor)	Boys	Freshman	\$0.00									
Track & Field (Outdoor)	Boys	Freshman	\$0.00									N
Volleyball	Boys	Freshman	\$0.00									




2012 - 2013 School Year

School: Diehl El Sch - 2003

	LETIC	EVDE	NINITI	IDEC
АГП		EAPE		JNEO

			E			S	CHOOL'S ANNU	JAL EXPENDITU	RES FOR EACH 1	EAM		
Team	Boys/Girls	Level	Total Annual Team Expenditures	Travel ¹	Uniforms ²	Supplies and Equipment ³	Facilities ⁴	Other	pei	ng Staff Comper Sport per Seas	on	Cc
			Tatala	¢4,200,00	¢4 500 00	ć 4 200 00	ćo. 00	¢4 500.00	Fall	Winter	Spring	
Water Polo	Boys	Freshman	Totals \$0.00	\$4,300.00	\$1,500.00	\$4,200.00	\$0.00	\$1,500.00	\$2,812.00	\$5,062.00	\$4,500.00	
Wrestling	Boys	Freshman	\$0.00									-
Baseball	Boys	8th Grade	\$0.00									-1\`
Basketball	Boys	8th Grade	\$5,512.00	\$1,000.00	\$500.00	\$900.00		\$300.00		\$2,812.00		-1\
Bowling	Boys	8th Grade	\$0.00	\$1,000.00	\$300.00	\$500.00		\$300.00		<i>Ş</i> 2,812.00		-
Cross Country	Boys	8th Grade	\$0.00									-N
Football	Boys	8th Grade	\$0.00									-N
Golf	Boys	8th Grade	\$0.00									+
Lacrosse	Boys	8th Grade	\$0.00									\mathbb{N}
Rifle	Boys	8th Grade	\$0.00									-N
Soccer	Boys	8th Grade	\$4,550.00	\$1,000.00	\$200.00	\$800.00		\$300.00			\$2,250.00	
Swimming and Diving	Boys	8th Grade	\$0.00	\$1,000.00	\$200.00	\$600.00		\$300.00			92,230.00	+
Tennis	Boys	8th Grade	\$0.00									N
Track & Field (Indoor)	Boys	8th Grade	\$0.00									-1
Track & Field (Outdoor)	Boys	8th Grade	\$0.00									
Volleyball	Boys	8th Grade	\$0.00									-1
Water Polo	Boys	8th Grade	\$0.00									N
Wrestling	Boys	8th Grade	\$0.00									t
Baseball	Boys	7th Grade	\$0.00									\uparrow
Basketball	Boys	7th Grade	\$0.00									-N
Bowling	Boys	7th Grade	\$0.00									
Cross Country	Boys	7th Grade	\$0.00									N
Football	Boys	7th Grade	\$0.00									
Golf	Boys	7th Grade	\$0.00									N
Lacrosse	Boys	7th Grade	\$0.00									\uparrow
Rifle	Boys	7th Grade	\$0.00									N
Soccer	Boys	7th Grade	\$0.00					-				\mathbb{N}
Swimming and Diving	Boys	7th Grade	\$0.00									N
Tennis	Boys	7th Grade	\$0.00					-				N
Track & Field (Indoor)	Boys	7th Grade	\$0.00									\mathbb{N}
Track & Field (Outdoor)	Boys	7th Grade	\$0.00									N
Volleyball	Boys	7th Grade	\$0.00									N
Water Polo	Boys	7th Grade	\$0.00									N
Wrestling	Boys	7th Grade	\$0.00									
Basketball	Girls	Varsity	\$0.00									N
Bowling	Girls	Varsity	\$0.00									N
Competitive Spirit	Girls	Varsity	\$0.00									\mathbb{N}
Cross Country	Girls	Varsity	\$0.00									
Field Hockey	Girls	Varsity	\$0.00									N
Golf	Girls	Varsity	\$0.00									N
Gymnastics	Girls	Varsity	\$0.00									
Lacrosse	Girls	Varsity	\$0.00									N
Rifle	Girls	Varsity	\$0.00									N
Soccer	Girls	Varsity	\$0.00									K
Softball, Fast Pitch	Girls	Varsity	\$0.00									N
Swimming and Diving	Girls	Varsity	\$0.00									N
Tennis	Girls	Varsity	\$0.00									N




2012 - 2013 School Year

School: Diehl El Sch - 2003

	EXPEN	ודוחו	IDEC.
АГП	EAPED		

			ε			S	CHOOL'S ANNU	JAL EXPENDITU	RES FOR EACH T	EAM		
Team	Boys/Girls	Level	Total Annual Team Expenditures	Travel ¹	Uniforms ²	Supplies and Equipment ³	Facilities ⁴	Other	Coaching Staff Compensation per Sport per Season Fall Winter Sprin		on	Co
			Totals	\$4,300.00	\$1,500.00	\$4,200.00	\$0.00	\$1,500.00	\$2,812.00	\$5,062.00	Spring \$4,500.00	
Track & Field (Indoor)	Girls	Varsity	\$0.00	<i>\ \\\\\\\\\\\\\\\\\\\\\\\\\\\\\\\\\\</i>	+ 2)000100	<i>\(\)</i> _00100	çoloo	<i><i><i></i></i></i>	<i><i><i><i></i></i></i></i>	<i>\$0,00</i> 1 .00	<i>¥</i> .)000100	
Track & Field (Outdoor)	Girls	Varsity	\$0.00									\mathbb{N}
Volleyball	Girls	Varsity	\$0.00									
Water Polo	Girls	Varsity	\$0.00									N
Basketball	Girls	Jr Varsity	\$0.00									N
Bowling	Girls	Jr Varsity	\$0.00									N
Competitive Spirit	Girls	Jr Varsity	\$0.00									\mathbb{N}
Cross Country	Girls	Jr Varsity	\$0.00									N
Field Hockey	Girls	Jr Varsity	\$0.00									
Golf	Girls	Jr Varsity	\$0.00									N
Gymnastics	Girls	Jr Varsity	\$0.00									\mathbb{N}
Lacrosse	Girls	Jr Varsity	\$0.00									N
Rifle	Girls	Jr Varsity	\$0.00									\mathbf{N}
Soccer	Girls	Jr Varsity	\$0.00									K
Softball, Fast Pitch	Girls	Jr Varsity	\$0.00									N
Swimming and Diving	Girls	Jr Varsity	\$0.00									N
Tennis	Girls	Jr Varsity	\$0.00									N
Track & Field (Indoor)	Girls	Jr Varsity	\$0.00									N
Track & Field (Outdoor)	Girls	Jr Varsity	\$0.00									\mathbb{N}
Volleyball	Girls	Jr Varsity	\$0.00									N
Water Polo	Girls	Jr Varsity	\$0.00									K
Basketball	Girls	Freshman	\$0.00									
Bowling	Girls	Freshman	\$0.00									N
Competitive Spirit	Girls	Freshman	\$0.00									
Cross Country	Girls	Freshman	\$0.00									K
Field Hockey	Girls	Freshman	\$0.00									N
Golf	Girls	Freshman	\$0.00									\mathbb{N}
Gymnastics	Girls	Freshman	\$0.00									\wedge
Lacrosse	Girls	Freshman	\$0.00									\mathbb{N}
Rifle	Girls	Freshman	\$0.00									$\overline{\mathbf{N}}$
Soccer	Girls	Freshman	\$0.00									\mathbb{N}
Softball, Fast Pitch	Girls	Freshman	\$0.00									
Swimming and Diving	Girls	Freshman	\$0.00									-
Tennis	Girls	Freshman	\$0.00									$\overline{\mathbf{N}}$
Track & Field (Indoor)	Girls	Freshman	\$0.00									
Track & Field (Outdoor)	Girls	Freshman	\$0.00									\mathbb{N}
Volleyball	Girls	Freshman	\$0.00									\mathbb{N}
Water Polo	Girls	Freshman	\$0.00	A	4	4		A	40.010.00			\mathbb{N}
Basketball	Girls	8th Grade	\$5,512.00	\$1,000.00	\$500.00	\$900.00		\$300.00	\$2,812.00			\mathbb{N}
Bowling	Girls	8th Grade	\$0.00	-								\mathbb{N}
Competitive Spirit	Girls	8th Grade	\$0.00									\mathbb{N}
Cross Country	Girls	8th Grade	\$0.00									\mathbb{N}
Field Hockey	Girls	8th Grade	\$0.00									1
Golf	Girls	8th Grade	\$0.00									\mathbb{N}
Gymnastics	Girls	8th Grade	\$0.00									\mathbb{N}
Lacrosse	Girls	8th Grade	\$0.00									
Rifle	Girls	8th Grade	\$0.00									



2012 - 2013 School Year

School: Diehl El Sch - 2003

Page 3 - Section 1: Financial Information

	FLIDEC	DEN	EVI			
ATHLETIC EXPENDITURES	UNES		EAI		АГП	

			Ē	SCHOOL'S ANNUAL EXPENDITURES FOR EACH TEAM										
Team	Boys/Girls	Level	Total Annual Team Expenditures	Travel ¹	Uniforms ²	Supplies and Equipment ³	Facilities ⁴	Other		ng Staff Compe r Sport per Sea		C		
									Fall	Winter	Spring	T		
			Totals	\$4,300.00	\$1,500.00	\$4,200.00	\$0.00	\$1,500.00	\$2,812.00	\$5,062.00	\$4,500.00			
Soccer	Girls	8th Grade	\$4,450.00	\$1,000.00	\$100.00	\$800.00		\$300.00			\$2,250.00	\mathbb{N}		
Softball, Fast Pitch	Girls	8th Grade	\$0.00									N		
Swimming and Diving	Girls	8th Grade	\$0.00									N		
Tennis	Girls	8th Grade	\$0.00											
Track & Field (Indoor)	Girls	8th Grade	\$0.00									N		
Track & Field (Outdoor)	Girls	8th Grade	\$0.00									N		
Volleyball	Girls	8th Grade	\$3,850.00	\$300.00	\$200.00	\$800.00		\$300.00		\$2,250.00		\mathbb{N}		
Water Polo	Girls	8th Grade	\$0.00									T		
Basketball	Girls	7th Grade	\$0.00									N		
Bowling	Girls	7th Grade	\$0.00									N		
Competitive Spirit	Girls	7th Grade	\$0.00									N		
Cross Country	Girls	7th Grade	\$0.00									N		
Field Hockey	Girls	7th Grade	\$0.00									N		
Golf	Girls	7th Grade	\$0.00									ħ		
Gymnastics	Girls	7th Grade	\$0.00									N		
Lacrosse	Girls	7th Grade	\$0.00									K		
Rifle	Girls	7th Grade	\$0.00									ħ		
Soccer	Girls	7th Grade	\$0.00									N		
Softball, Fast Pitch	Girls	7th Grade	\$0.00											
Swimming and Diving	Girls	7th Grade	\$0.00									N		
Tennis	Girls	7th Grade	\$0.00									N		
Track & Field (Indoor)	Girls	7th Grade	\$0.00									N		
Track & Field (Outdoor)	Girls	7th Grade	\$0.00											
Volleyball	Girls	7th Grade	\$0.00									N		
Water Polo	Girls	7th Grade	\$0.00									N		
Enter Additional Team(s) Below:				111111	111111	VIIII	111111	111111	11111	11111	11111			
			\$0.00											
			\$0.00									N		
			\$0.00											
			\$0.00									R		
			\$0.00									Ż		
	11													

¹ Travel (transportation, housing furnished during travel & per diem dining allowances).


Purchase and/or Replacement of Athletic Uniforms (clothing for practice & competition).

³ Purchase and/or Replacement of Equipment and Supplies.

⁴ Expenditures for Construction, Renovation, Maintenance, Rental, Expansion and Repair of Athletic Facilities.

Note: For a facility shared by multiple teams, calculate per team cost by dividing total facility expenditures by number of teams using facility or by using the percentage of time used by each team.

⁵ Non-school funding will be reportable in 2014 (2013 - 2014 school year).



2012 - 2013 School Year

School: Diehl El Sch - 2003

Page 4 - Section 1: Comments

LEA: Erie City SD - 105252602

Please Provide All Applicable Comments Below

For Best Results, Compose In A Word Processor, Copy And Paste To The Formula Bar Above, Then Press Enter. Input Is Limited To 100 Characters

Middle School that does not have participation may participate at the nearest school to their home.

Boys at any of the Middle School may participate in the district wide wrestling program at Roosevelt.

Middle School student may participate in the district wide Middle School swimming program held at Central Tech H.S.

All programs are 7th and 8th grade teams combined.

7th and 8th grade boys are permitted to participate on the 9th grade football program at the high school closest to their home.

INTERSCHOLASTIC ATHLETIC OPP 2012 - 2013			FORM 5.1	L									
Page 1 - Section 1: (General I	nformation			Ver	5.1							
LEA & Scho	ol Inform	nation											
LEA Name:			Erie City SI	D									
LEA Address:		148 W 2	21st St Erie,	PA 16502									
LEA AUN:			105252602	2									
School Name:			East SHS										
School Address:		1001 Atkin	s St Erie, PA	16503-1563	3								
School Number:			2026										
School Enrollment Data Grade Boys Girls Total 7th 0 0 0													
		Grade	Boys	Girls	Total								
		7th	0	0	0								
		8th	0	0	0								
		9th	123	141	264								
		10th	123	138	261								
		11th	114	131	245								
		12th	123	97	220								
		Total	483	507	990								
Contact I	Informati	on											
Name of LEAs Title IX Compliance Officer:													
Telephone Number:					Extension:								
Email Address:													
Name of Individual Completing This Form:	Gregory												
Telephone Number:	814-874-0				Extension:								
Email Address:	gholland(@eriesd.org											
Interscholastic T	Feam Spo	onsorship											
Does This School Sponsor Any Interscholastic Athletic Teams? (Yes or No)			Yes										
If Your Answer To The A If You Have Athletes Playing For Ano Otherwise, You Do Not Need To Complete T Please Submit Per The	other Schoo The Remain	I, Please Explain On Pa der Of The Survey For											

Page 1 - General Information

	School: E	ast SHS - 20	26							Page 2	- Section 1	: Team Info	rmatic	n							LEA: Erie	City SD - 1	05252602				
School: East SHS - 2026 Page 2 - Section 1: TEAM MEMBERSHIP Open 2 Total Number of Participants (As Of The Day Of The First Scheduled Season(s) Team																							COACHES	& TRAINE	RS		
Sport	(As Of The Day Of The First Sch Team Competition)							Геат es			History (YY, e.g. 1955)		Comp	otal Num etitions S Per Seas	Schedule	ed C	Competit	Numb ions Pl Season	ayed Per		MBER OF CO	•		ATHL	ETIC TRAINE	ME SPENT BY R WITH EACH	TEAM
	Boys	Ľ	Boys	Girls	TOTAL	F	w	s	Year Established ¹	Year of Demotion	Year of Elimination	Year of Reinstatement	F	w	S To	tal	F V	ı s	Total		ead Part Time		stant Part Time	Trainer 1 100.00%	Trainer 2 0.00%	Trainer 3 0.00%	Trainer 4 0.00%
Baseball	Boys	Varsity	18		18			Yes	Established	Demotion	Linnation	Remstatement			18 1	8		1	8 18	1		1		10.00%	0.00%	0.00%	0.00%
Basketball	Boys	Varsity	12		12		Yes							22	2	2	2	2	22	1		1		10.00%	0.00%	0.00%	0.00%
Bowling	Boys	Varsity			0										()			0					0.00%	0.00%	0.00%	0.00%
Cross Country	Boys	Varsity			0										()			0					2.00%	0.00%	0.00%	0.00%
Football	Boys	Varsity	48		48	Yes							10		1	0	10		10	1		3		20.00%	0.00%	0.00%	0.00%
Golf	Boys	Varsity			0										()			0					0.00%	0.00%	0.00%	0.00%
Lacrosse	Boys	Varsity			0										()			0					0.00%	0.00%	0.00%	0.00%
Rifle	Boys	Varsity			0										()			0					0.00%	0.00%	0.00%	0.00%
Soccer	Boys	Varsity	22		22	Yes							18		1	8	18		18	1		1		5.00%	0.00%	0.00%	0.00%
Swimming and Diving	Boys	Varsity	9		9		Yes							12	1	2	1	2	12	1				2.00%	0.00%	0.00%	0.00%
Tennis	Boys	Varsity			0									T	(0					0.00%	0.00%	0.00%	0.00%
Track & Field (Indoor)	Boys	Varsity			0										()			0					0.00%	0.00%	0.00%	0.00%
Track & Field (Outdoor)	Boys	Varsity	18		18			Yes							6 (5		6	6	1		1		5.00%	0.00%	0.00%	0.00%
Volleyball	Boys	Varsity			0										()			0					0.00%	0.00%	0.00%	0.00%
Water Polo	Boys	Varsity			0										()			0					0.00%	0.00%	0.00%	0.00%
Wrestling	Boys	Varsity	10		10		Yes							12	1	2	1	2	12	1		1		10.00%	0.00%	0.00%	0.00%
Baseball	Boys	Jr Varsity	11		11			Yes							16 1	6		1	6 16					0.00%	0.00%	0.00%	0.00%
Basketball	Boys	Jr Varsity	12		12		Yes							22	2	2	2	2	22	1				0.00%	0.00%	0.00%	0.00%
Bowling	Boys	Jr Varsity			0										()			0					0.00%	0.00%	0.00%	0.00%
Cross Country	Boys	Jr Varsity			0										()			0					0.00%	0.00%	0.00%	0.00%
Football	Boys	Jr Varsity	16		16	Yes							10		1	0	10		10	1		1		0.00%	0.00%	0.00%	0.00%
Golf	Boys	Jr Varsity			0										()			0					0.00%	0.00%	0.00%	0.00%
Lacrosse	Boys	Jr Varsity			0										()			0					0.00%	0.00%	0.00%	0.00%
Rifle	Boys	Jr Varsity			0										()			0					0.00%	0.00%	0.00%	0.00%
Soccer	Boys	Jr Varsity			0										()			0					0.00%	0.00%	0.00%	0.00%
Swimming and Diving	Boys	Jr Varsity			0										()			0					0.00%	0.00%	0.00%	0.00%
Tennis	Boys	Jr Varsity			0										(0					0.00%	0.00%	0.00%	0.00%
Track & Field (Indoor)	Boys	Jr Varsity			0										(0					0.00%	0.00%	0.00%	0.00%
Track & Field (Outdoor)	Boys	Jr Varsity			0										(0					0.00%	0.00%	0.00%	0.00%
Volleyball	Boys	Jr Varsity			0										(0					0.00%	0.00%	0.00%	0.00%
Water Polo	Boys	Jr Varsity			0								$ \rightarrow $		(0	_				0.00%	0.00%	0.00%	0.00%
Wrestling	Boys	Jr Varsity			0										(0					0.00%	0.00%	0.00%	0.00%
Baseball	Boys	Freshman			0										()			0					0.00%	0.00%	0.00%	0.00%
Basketball	Boys	Freshman	10		10		Yes							16	1	6	1	5	16					0.00%	0.00%	0.00%	0.00%
Bowling	Boys	Freshman			0										(0					0.00%	0.00%	0.00%	0.00%
Cross Country	Boys	Freshman			0										(0					0.00%	0.00%	0.00%	0.00%
Football	Boys	Freshman			0										()			0					0.00%	0.00%	0.00%	0.00%

School: East	SHS -	202
--------------	-------	-----

	School: <u>E</u>	ast S <u>HS - 20</u>	26							Page 2	- Section 1	: Team Info	ormati	on								LEA: Erie	e City SD - 1	105252602				
	School: East SHS - 2026 Page 2 - Section 1: TEAM MEMBERSHIP Total Number of Participants (As Of The Day Of The First Scheduled (As Of The Day Of The First Scheduled Competes Season(s) Team Competes Team History (Format =YYYY, e.g. 1955)																								S & TRAINE	RS		
Sport	Boys/Girls	Level	(As Of The		st Scheduled									petitio	lumber o ons Sche Season	-		otal Nu petition Sea:	s Playe		NUN		ACHES PER 1	ream istant		ENTAGE OF TI ETIC TRAINEI Trainer 2		
	Boy		Boys	Girls	TOTAL	F	w	s	Year Established ¹	Year of Demotion	Year of Elimination	Year of Reinstatement	F	w	s	Total	F	w	s	Total			Full Time			0.00%	0.00%	0.00%
Golf	Boys	Freshman			0											0				0					0.00%	0.00%	0.00%	0.00%
Lacrosse	Boys	Freshman			0											0				0					0.00%	0.00%	0.00%	0.00%
Rifle	Boys	Freshman			0											0				0					0.00%	0.00%	0.00%	0.00%
Soccer	Boys	Freshman			0											0				0					0.00%	0.00%	0.00%	0.00%
Swimming and Diving	Boys	Freshman			0											0				0					0.00%	0.00%	0.00%	0.00%
Tennis	Boys	Freshman			0											0				0					0.00%	0.00%	0.00%	0.00%
Track & Field (Indoor)	Boys	Freshman			0											0				0					0.00%	0.00%	0.00%	0.00%
Track & Field (Outdoor)	Boys	Freshman			0											0				0					0.00%	0.00%	0.00%	0.00%
Volleyball	Boys	Freshman			0											0				0					0.00%	0.00%	0.00%	0.00%
Water Polo	Boys	Freshman			0											0				0					0.00%	0.00%	0.00%	0.00%
Wrestling	Boys	Freshman			0											0				0					0.00%	0.00%	0.00%	0.00%
Baseball	Boys	8th Grade			0											0				0					0.00%	0.00%	0.00%	0.00%
Basketball	Boys	8th Grade			0											0				0					0.00%	0.00%	0.00%	0.00%
Bowling	Boys	8th Grade			0											0				0					0.00%	0.00%	0.00%	0.00%
Cross Country	Boys	8th Grade			0											0				0					0.00%	0.00%	0.00%	0.00%
Football	Boys	8th Grade			0											0				0					0.00%	0.00%	0.00%	0.00%
Golf	Boys	8th Grade			0											0				0					0.00%	0.00%	0.00%	0.00%
Lacrosse	Boys	8th Grade			0											0				0					0.00%	0.00%	0.00%	0.00%
Rifle	Boys	8th Grade			0											0				0					0.00%	0.00%	0.00%	0.00%
Soccer	Boys	8th Grade			0											0				0					0.00%	0.00%	0.00%	0.00%
Swimming and Diving	Boys	8th Grade			0											0				0					0.00%	0.00%	0.00%	0.00%
Tennis	Boys	8th Grade			0											0				0					0.00%	0.00%	0.00%	0.00%
Track & Field (Indoor)	Boys	8th Grade			0											0				0					0.00%	0.00%	0.00%	0.00%
Track & Field (Outdoor)	Boys	8th Grade			0											0				0					0.00%	0.00%	0.00%	0.00%
Volleyball	Boys	8th Grade			0											0				0					0.00%	0.00%	0.00%	0.00%
Water Polo	Boys	8th Grade			0											0				0					0.00%	0.00%	0.00%	0.00%

School: East SHS - 202

	School: E	ast SHS - 20	26							Page 2	- Section 1	: Team Info	ormatio	on							LEA: Erie	e City SD - 1	105252602				
	School: East SHS - 2026 Page 2 - Section TEAM MEMBERSHIP Season(s) Team Team History Season(s) Team Team History Season(s) Team Team History																						COACHE	5 & TRAINE	RS		
Sport	Boys/Girls	Level	(As Of The		rst Scheduled		on(s) T ompete				History YYY, e.g. 1955)			otal Num oetitions Per Sea	Schedule	d Co	Total N mpetitio Se				MBER OF CO	ACHES PER T	[EAM istant			ME SPENT BY WITH EACH Trainer 3	
	Boy		Boys	Girls	TOTAL	F	w	s	Year Established ¹	Year of Demotion	Year of Elimination	Year of Reinstatement	F	w	S To	al F	w	s	Total			Full Time	1	100.00%	0.00%	0.00%	0.00%
Wrestling	Boys	8th Grade			0										C				0					0.00%	0.00%	0.00%	0.00%
Baseball	Boys	7th Grade			0										C				0					0.00%	0.00%	0.00%	0.00%
Basketball	Boys	7th Grade			0										C				0					0.00%	0.00%	0.00%	0.00%
Bowling	Boys	7th Grade			0										C				0					0.00%	0.00%	0.00%	0.00%
Cross Country	Boys	7th Grade			0										C				0					0.00%	0.00%	0.00%	0.00%
Football	Boys	7th Grade			0										C				0					0.00%	0.00%	0.00%	0.00%
Golf	Boys	7th Grade			0										C				0					0.00%	0.00%	0.00%	0.00%
Lacrosse	Boys	7th Grade			0										C				0					0.00%	0.00%	0.00%	0.00%
Rifle	Boys	7th Grade			0										C				0					0.00%	0.00%	0.00%	0.00%
Soccer	Boys	7th Grade			0										C				0					0.00%	0.00%	0.00%	0.00%
Swimming and Diving	Boys	7th Grade			0										C				0					0.00%	0.00%	0.00%	0.00%
Tennis	Boys	7th Grade			0	_									C				0					0.00%	0.00%	0.00%	0.00%
Track & Field (Indoor)	Boys	7th Grade			0										C				0					0.00%	0.00%	0.00%	0.00%
Track & Field (Outdoor)	Boys	7th Grade			0										0				0					0.00%	0.00%	0.00%	0.00%
	Boys	7th Grade			0										C				0								
Volleyball	Boys	7th Grade			0										0				0					0.00%	0.00%	0.00%	0.00%
Water Polo	Boys	7th Grade			0										C				0					0.00%	0.00%	0.00%	0.00%
Wrestling Basketball	Girls	Varsity		11	11		Yes							22	2		22		22	1		1		0.00%	0.00%	0.00% 0.00%	0.00%
Bowling	Girls	Varsity		11	11		Yes							11	1		12		12	1		1		0.00%	0.00%	0.00%	0.00%
Competitive Spirit	Girls	Varsity			0									_	-				0					0.00%	0.00%	0.00%	0.00%
Cross Country	Girls	Varsity			0										0	_			0					2.00%	0.00%	0.00%	0.00%
Field Hockey	Girls	Varsity			0										C				0					0.00%	0.00%	0.00%	0.00%
Golf	Girls	Varsity			0										C				0					0.00%	0.00%	0.00%	0.00%
Gymnastics	Girls	Varsity			0										C				0					0.00%	0.00%	0.00%	0.00%
Lacrosse	Girls	Varsity			0										С				0					0.00%	0.00%	0.00%	0.00%
Rifle	Girls	Varsity			0										C				0					0.00%	0.00%	0.00%	0.00%
Soccer	Girls	Varsity			0										C				0					5.00%	0.00%	0.00%	0.00%
Softball, Fast Pitch	Girls	Varsity		12	12			Yes							18 1			18	18	1		1		5.00%	0.00%	0.00%	0.00%
Swimming and Diving	Girls	Varsity		8	8		Yes							12	1		12		12	1				2.00%	0.00%	0.00%	0.00%
Tennis Tradu & Field (Indeer)	Girls	Varsity			0										0				0					2.00%	0.00%	0.00%	0.00%
Track & Field (Indoor)	Girls	Varsity			0										C				0					0.00%	0.00%	0.00%	0.00%

	School: E	ast SHS - 20	26							Page 2	Section 1	: Team Info	rmatio	on							LEA: Erie	City SD - 1	.05252602				
	School: East SHS - 2026 Page 2 - Section 1 TEAM MEMBERSHIP Season(s) Team Team History Season(s) Team Team History Season(s) Team Team History																							& TRAINE	RS		
Sport	oys/Girls	Level	(As Of The		rst Scheduled		son(s) T Compete				History 'YY, e.g. 1955)			otal Nur etitions Per Sea	Schedu		Competiti	Number ons Play eason			MBER OF CO	ACHES PER T	'EAM stant			ME SPENT BY R WITH EACH Trainer 3	
	Bo		Boys	Girls	TOTAL	F	w	s	Year Established ¹	Year of Demotion	Year of Elimination	Year of Reinstatement	F	w	s 1	Total	F W	s	Total	Full Time			1	100.00%	0.00%	0.00%	0.00%
Track & Field (Outdoor)	Girls	Varsity			0										6	6		6	6	1		1		5.00%	0.00%	0.00%	0.00%
Volleyball	Girls	Varsity		14	14	Yes							16			16	16		16	1				5.00%	0.00%	0.00%	0.00%
Water Polo	Girls	Varsity			0											0			0					0.00%	0.00%	0.00%	0.00%
Basketball	Girls	Jr Varsity		7	7		Yes							22	_	22	22		22	1				0.00%	0.00%	0.00%	0.00%
Bowling	Girls	Jr Varsity			0	_										0			0					0.00%	0.00%	0.00%	0.00%
Competitive Spirit	Girls Girls	Jr Varsity Jr Varsity			0											0			0					0.00%	0.00% 0.00%	0.00%	0.00%
Cross Country Field Hockey	Girls	Jr Varsity Jr Varsity			0											0			0					0.00%	0.00%	0.00%	0.00%
Golf	Girls	Jr Varsity			0											0			0					0.00%	0.00%	0.00%	0.00%
Gymnastics	Girls	Jr Varsity			0											0			0					0.00%	0.00%	0.00%	0.00%
Lacrosse	Girls	Jr Varsity			0	-										0			0					0.00%	0.00%	0.00%	0.00%
Rifle	Girls	Jr Varsity			0											0			0					0.00%	0.00%	0.00%	0.00%
Soccer	Girls	Jr Varsity			0											0			0					0.00%	0.00%	0.00%	0.00%
Softball, Fast Pitch	Girls	Jr Varsity		9	9			Yes							16	16		16	16					0.00%	0.00%	0.00%	0.00%
Swimming and Diving	Girls	Jr Varsity			0											0			0					0.00%	0.00%	0.00%	0.00%
Tennis	Girls	Jr Varsity			0											0			0					0.00%	0.00%	0.00%	0.00%
Track & Field (Indoor)	Girls	Jr Varsity			0	_										0			0					0.00%	0.00%	0.00%	0.00%
Track & Field (Outdoor)	Girls	Jr Varsity			0											0			0					0.00%	0.00%	0.00%	0.00%
Volleyball Water Bala	Girls	Jr Varsity		9	9	Yes							12			12 0	12		12					0.00%	0.00%	0.00%	0.00%
Water Polo Basketball	Girls Girls	Jr Varsity Freshman			0											0			0					0.00%	0.00%	0.00%	0.00%
Bowling	Girls	Freshman			0											0			0					0.00%	0.00%	0.00%	0.00%
Competitive Spirit	Girls	Freshman			0											0			0					0.00%	0.00%	0.00%	0.00%
Cross Country	Girls	Freshman			0											0			0					0.00%	0.00%	0.00%	0.00%
Field Hockey	Girls	Freshman			0											0			0					0.00%	0.00%	0.00%	0.00%
Golf	Girls	Freshman			0											0			0					0.00%	0.00%	0.00%	0.00%
Gymnastics	Girls	Freshman			0	_										0		_	0					0.00%	0.00%	0.00%	0.00%
Lacrosse	Girls	Freshman			0											0		_	0					0.00%	0.00%	0.00%	0.00%
Rifle	Girls	Freshman Freshman			0											0		-	0					0.00%	0.00%	0.00%	0.00%
Soccer Softball, Fast Pitch	Girls	Freshman			0											0			0					0.00%	0.00%	0.00%	0.00%
Swimming and Diving	Girls	Freshman			0											0			0					0.00%	0.00%	0.00%	0.00%
Tennis	Girls	Freshman			0											0			0					0.00%	0.00%	0.00%	0.00%

	School: E	ast SHS - 20	26						Page 2	- Section 1	: Team Info	ormatio	on							LEA: Erie	City SD - 1	05252602				
	School: East SHS - 2026 Page 2 - Section 1: TEAM MEMBERSHIP Season(s) Team Team History (As Of The Day Of The First Scheduled Season(s) Team Team History (Format = YYY) e.g. 1955)																					COACHE	S & TRAINE	RS		
Sport	Boys/Girls	Level	(As Of The I		st Scheduled		n(s) Tean npetes	1		n History YYY, e.g. 1955)			otal Nun etitions Per Sea	Scheduled		Total N npetitio Sea			NUN		ACHES PER T	[EAM		ENTAGE OF TI ETIC TRAINER Trainer 2		
	Boy		Boys	Girls	TOTAL	F	w s	Year Established	Year of Demotion	Year of Elimination	Year of Reinstatement	F	w	S Tota	il F	w	s	Total			Full Time	1	100.00%	0.00%	0.00%	0.00%
Track & Field (Indoor)	Girls	Freshman			0									0				0					0.00%	0.00%	0.00%	0.00%
Track & Field (Outdoor)	Girls	Freshman			0									0				0					0.00%	0.00%	0.00%	0.00%
Volleyball	Girls	Freshman			0									0				0					0.00%	0.00%	0.00%	0.00%
Water Polo	Girls	Freshman			0									0				0					0.00%	0.00%	0.00%	0.00%
Basketball	Girls	8th Grade			0									0				0					0.00%	0.00%	0.00%	0.00%
Bowling	Girls	8th Grade			0									0				0					0.00%	0.00%	0.00%	0.00%
Competitive Spirit	Girls	8th Grade			0									0				0					0.00%	0.00%	0.00%	0.00%
Cross Country	Girls	8th Grade			0									0				0					0.00%	0.00%	0.00%	0.00%
Field Hockey	Girls	8th Grade			0									0				0					0.00%	0.00%	0.00%	0.00%
Golf	Girls	8th Grade			0									0				0					0.00%	0.00%	0.00%	0.00%
Gymnastics	Girls	8th Grade			0									0				0					0.00%	0.00%	0.00%	0.00%
Lacrosse	Girls	8th Grade			0									0				0					0.00%	0.00%	0.00%	0.00%
Rifle	Girls	8th Grade			0									0				0					0.00%	0.00%	0.00%	0.00%
Soccer	Girls	8th Grade			0									0				0					0.00%	0.00%	0.00%	0.00%
Softball, Fast Pitch	Girls	8th Grade			0									0				0					0.00%	0.00%	0.00%	0.00%
Swimming and Diving	Girls	8th Grade			0									0				0					0.00%	0.00%	0.00%	0.00%
Tennis	Girls	8th Grade			0			_					_	0				0					0.00%	0.00%	0.00%	0.00%
Track & Field (Indoor)	Girls	8th Grade			0									0				0					0.00%	0.00%	0.00%	0.00%
Track & Field (Outdoor)	Girls	8th Grade			0			_					_	0				0					0.00%	0.00%	0.00%	0.00%
Volleyball	Girls	8th Grade			0									0				0					0.00%	0.00%	0.00%	0.00%
Water Polo	Girls	8th Grade			0			_					_	0				0					0.00%	0.00%	0.00%	0.00%
Basketball	Girls	7th Grade			0									0				0					0.00%	0.00%	0.00%	0.00%
Bowling	Girls	7th Grade			0									0				0					0.00%	0.00%	0.00%	0.00%
Competitive Spirit	Girls	7th Grade			0									0				0					0.00%	0.00%	0.00%	0.00%
Cross Country	Girls	7th Grade			0									0				0					0.00%	0.00%	0.00%	0.00%
Field Hockey	Girls	7th Grade			0									0				0					0.00%	0.00%	0.00%	0.00%

2012 - 2013 School Year

	School: E	ast SHS - 20	26						Page 2 -	Section 1:	Team Info	ormatio	on							LEA: Erie	City SD - 1	.05252602				
			-			TEAI		BERSHIP														COACHES	& TRAINE	RS		
Sport	s/Girls	Level	(As Of The	umber of Par Day Of The Firs eam Competitio	t Scheduled		on(s) Team mpetes			History YY, e.g. 1955)			otal Number petitions Sch Per Season	eduled		otal Nu petition Seas	s Playe				ACHES PER 1		ATHL	ENTAGE OF TI ETIC TRAINEF	R WITH EACH	TEAM
	Boys/	Ľ	Boys	Girls	TOTAL	F	w s	Year Established ¹	Year of Demotion	Year of Elimination	Year of Reinstatement	F	w s	Total	F	w	s	Total	He Full Time		Assi Full Time	stant Part Time	Trainer 1 100.00%	Trainer 2 0.00%	Trainer 3 0.00%	Trainer 4 0.00%
Golf	Girls	7th Grade			0									0				0					0.00%	0.00%	0.00%	0.00%
Gymnastics	Girls	7th Grade			0									0				0					0.00%	0.00%	0.00%	0.00%
Lacrosse	Girls	7th Grade			0									0				0					0.00%	0.00%	0.00%	0.00%
Rifle	Girls	7th Grade			0									0				0					0.00%	0.00%	0.00%	0.00%
Soccer	Girls	7th Grade			0									0				0					0.00%	0.00%	0.00%	0.00%
Softball, Fast Pitch	Girls	7th Grade			0									0				0					0.00%	0.00%	0.00%	0.00%
Swimming and Diving	Girls	7th Grade			0									0				0					0.00%	0.00%	0.00%	0.00%
Tennis	Girls	7th Grade			0									0				0					0.00%	0.00%	0.00%	0.00%
Track & Field (Indoor)	Girls	7th Grade			0									0				0					0.00%	0.00%	0.00%	0.00%
Track & Field (Outdoor)	Girls	7th Grade			0									0				0					0.00%	0.00%	0.00%	0.00%
Volleyball	Girls	7th Grade			0									0				0					0.00%	0.00%	0.00%	0.00%
Water Polo	Girls	7th Grade			0									0				0					0.00%	0.00%	0.00%	0.00%
Enter Additional Team(s) Below:							<u> </u>		$\overline{(1)}$	$\overline{(1)}$						$\overline{\mathbf{M}}$	111	0				$\overline{(1)}$	0.00%	0.00%	0.00%	0.00%
					0									0				0					0.00%	0.00%	0.00%	0.00%
					0									0				0 0					0.00% 0.00%	0.00% 0.00%	0.00% 0.00%	0.00% 0.00%
					0									0				0					0.00%	0.00%	0.00%	0.00%
¹ For initial submission and for interscho	blastic athletic	teams that w	vere newly est	tablished.																						

Page 2 - Team Information


2012 - 2013 School Year

Page 3 - Section 1: Financial Information

School: East SHS - 2026

ATHLETIC EXPENDITURES

				Π			AINLEI	IC EXPENDI	IURES			
			Ε			S	CHOOL'S ANNU	JAL EXPENDITU	IRES FOR EACH	TEAM		
Team	Boys/Girls	Level	Total Annual Team Expenditures	Travel ¹	Uniforms ²	Supplies and Equipment ³	Facilities ⁴	Other		ng Staff Compe r Sport per Sea		C
									Fall	Winter	Spring	
			Totals	\$14,182.00	\$3,125.00	\$4,525.00	\$4,354.00	\$18,100.00	\$46,119.00	\$52,097.00	\$34,985.00	
Baseball	Boys	Varsity	\$11,797.00	\$1,154.00		\$550.00		\$1,206.00			\$8,887.00	
Basketball	Boys	Varsity	\$17,735.00	\$1,554.00		\$625.00		\$1,608.00		\$13,948.00		N
Bowling	Boys	Varsity	\$0.00									N
Cross Country	Boys	Varsity	\$0.00									
Football	Boys	Varsity	\$26,235.00	\$2,500.00	\$1,000.00	\$600.00	\$1,000.00	\$1,675.00	\$19,460.00			
Golf	Boys	Varsity	\$0.00									N
Lacrosse	Boys	Varsity	\$0.00									N
Rifle	Boys	Varsity	\$0.00									
Soccer	Boys	Varsity	\$11,784.00	\$1,154.00	\$350.00	\$250.00	\$500.00	\$1,206.00	\$8,324.00			\mathbb{A}
Swimming and Diving	Boys	Varsity	\$5,071.00	\$1,154.00		\$250.00		\$1,005.00		\$2,662.00	<u> </u>	
Tennis	Boys	Varsity	\$0.00									K
Track & Field (Indoor)	Boys	Varsity	\$0.00									A
Track & Field (Outdoor)	Boys	Varsity	\$11,876.00	\$1,154.00	\$350.00	\$350.00		\$1,135.00			\$8,887.00	
Volleyball	Boys	Varsity	\$0.00									N
Water Polo	Boys	Varsity	\$0.00									K
Wrestling	Boys	Varsity	\$13,814.00	\$800.00	\$250.00	\$200.00		\$1,336.00		\$11,228.00		_N
Baseball	Boys	Jr Varsity	\$490.00					\$490.00				\sim
Basketball	Boys	Jr Varsity	\$784.00					\$784.00				N
Bowling	Boys	Jr Varsity	\$0.00									K
Cross Country	Boys	Jr Varsity	\$0.00									-
Football	Boys	Jr Varsity	\$6,034.00	\$800.00				\$735.00	\$4,499.00			\mathbb{N}
Golf	Boys	Jr Varsity	\$0.00									_\`
Lacrosse	Boys	Jr Varsity	\$0.00									\mathbb{A}
Rifle	Boys	Jr Varsity	\$0.00								L	-N
Soccer	Boys	Jr Varsity	\$0.00									-N
Swimming and Diving	Boys	Jr Varsity	\$0.00								L	-1
Tennis	Boys	Jr Varsity	\$0.00									-
Track & Field (Indoor)	Boys	Jr Varsity	\$0.00								<u> </u>	-N
Track & Field (Outdoor)	Boys	Jr Varsity	\$0.00									-1
Volleyball	Boys	Jr Varsity	\$0.00								L	-1\
Water Polo	Boys	Jr Varsity	\$0.00									\mathbb{A}
Wrestling	Boys	Jr Varsity	\$0.00									-
Baseball Baskathall	Boys	Freshman	\$0.00	6450.00				6460.00			<u> </u>	-
Basketball Bowling	Boys	Freshman	\$918.00	\$450.00				\$468.00				-
Bowling	Boys	Freshman	\$0.00									-
Cross Country	Boys	Freshman	\$0.00									-N
Football Golf	Boys	Freshman Freshman	\$0.00									-
	Boys	Freshman Freshman	\$0.00									\uparrow
Lacrosse Rifle	Boys	Freshman	\$0.00									-N
	Boys	Freshman Freshman	\$0.00									-
Soccer Swimming and Diving	Boys	Freshman	\$0.00									-
Swimming and Diving	Boys	Freshman Freshman	\$0.00									-
Tennis Track & Field (Indeer)	Boys	Freshman Freshman	\$0.00									-
Track & Field (Indoor) Track & Field (Outdoor)	Boys	Freshman Freshman	\$0.00									-
	Boys	Freshman Freshman	\$0.00									
Volleyball	Boys	Freshman	\$0.00	IL	1						L	_\`




2012 - 2013 School Year

School: East SHS - 2026

ATHLETIC EXPENDITU	RES

			Ē			S	CHOOL'S ANNI	UAL EXPENDITU	IRES FOR EACH	TEAM		
Team	Boys/Girls	Level	Total Annual Team Expenditures	Travel ¹	Uniforms ²	Supplies and Equipment ³	Facilities ⁴	Other		ng Staff Compe r Sport per Sea		Co
									Fall	Winter	Spring	
			Totals	\$14,182.00	\$3,125.00	\$4,525.00	\$4,354.00	\$18,100.00	\$46,119.00	\$52,097.00	\$34,985.00	
Water Polo	Boys	Freshman	\$0.00									\mathbb{N}
Wrestling	Boys	Freshman	\$0.00									-
Baseball	Boys	8th Grade	\$0.00									-
Basketball	Boys	8th Grade	\$0.00									-
Bowling	Boys	8th Grade	\$0.00									-
Cross Country	Boys	8th Grade 8th Grade	\$0.00									-\
Football	Boys		\$0.00									\mathbb{N}
Golf	Boys	8th Grade	\$0.00									-
Lacrosse Rifle	Boys	8th Grade 8th Grade	\$0.00									-
	Boys		\$0.00									-
Soccer	Boys	8th Grade 8th Grade	\$0.00									-
Swimming and Diving Tennis	Boys	8th Grade	\$0.00									-N
Track & Field (Indoor)	Boys	8th Grade 8th Grade	\$0.00									-\
Track & Field (Outdoor)	Boys	8th Grade	\$0.00 \$0.00									-N
Volleyball	Boys	8th Grade										-N
Water Polo	Boys Boys	8th Grade	\$0.00 \$0.00									-
Wrestling		8th Grade	\$0.00							-		+
Baseball	Boys	7th Grade										\mathbb{N}
Basketball	Boys Boys	7th Grade	\$0.00 \$0.00									\mathbb{N}
Bowling		7th Grade	\$0.00									-
Cross Country	Boys Boys	7th Grade	\$0.00									-
Football	Boys	7th Grade	\$0.00									
Golf	Boys	7th Grade	\$0.00									-
Lacrosse	Boys	7th Grade	\$0.00									-
Rifle	Boys	7th Grade	\$0.00									-
Soccer	Boys	7th Grade	\$0.00									-
Swimming and Diving	Boys	7th Grade	\$0.00									+
Tennis	Boys	7th Grade	\$0.00									+
Track & Field (Indoor)	Boys	7th Grade	\$0.00									-
Track & Field (Outdoor)	Boys	7th Grade	\$0.00									-
Volleyball	Boys	7th Grade	\$0.00									h
Water Polo	Boys	7th Grade	\$0.00									
Wrestling	Boys	7th Grade	\$0.00									
Basketball	Girls	Varsity	\$17,335.00	\$1,154.00	\$275.00	\$350.00		\$1,608.00		\$13,948.00		1
Bowling	Girls	Varsity	\$4,290.00	÷ 1,10 1.00	\$150.00	2000100	\$990.00	÷ 1,000.00		\$3,150.00		\mathbb{N}
Competitive Spirit	Girls	Varsity	\$0.00		Ç130.00		<i>4330.00</i>			÷3,130.00		
Cross Country	Girls	Varsity	\$0.00									
Field Hockey	Girls	Varsity	\$0.00									
Golf	Girls	Varsity	\$0.00									N
Gymnastics	Girls	Varsity	\$0.00									
Lacrosse	Girls	Varsity	\$0.00									
Rifle	Girls	Varsity	\$0.00									
Soccer	Girls	Varsity	\$8,324.00						\$8,324.00			
Softball, Fast Pitch	Girls	Varsity	\$11,184.00	\$1,154.00		\$500.00		\$1,206.00	+ = ,0 =00		\$8,324.00	\mathbb{N}
Swimming and Diving	Girls	Varsity	\$2,912.00	, ,	\$100.00	\$150.00		, ,		\$2,662.00	, ,,,,,,,,,,,,,,,,,,,,,,,,,,,,,,,,,,,,,	
Tennis	Girls	Varsity	\$0.00		+ 200,000	+ 200100				+=,00=100		
		. arony	90.00									_h ^




2012 - 2013 School Year

School: East SHS - 2026

ΔΤΗ	I FTIC F	XPFND	ITURES
~			II OILS

			E			S	CHOOL'S ANNU	JAL EXPENDITU	IRES FOR EACH	TEAM		
Team	Boys/Girls	Level	Total Annual Team Expenditures	Travel ¹	Uniforms ²	Supplies and Equipment ³	Facilities ⁴	Other		ng Staff Compe r Sport per Sea		Co
									Fall	Winter	Spring	
			Totals	\$14,182.00	\$3,125.00	\$4,525.00	\$4,354.00	\$18,100.00	\$46,119.00	\$52,097.00	\$34,985.00	
Track & Field (Indoor)	Girls	Varsity	\$1,050.00		\$250.00	\$300.00		\$500.00				-
Track & Field (Outdoor)	Girls	Varsity	\$8,887.00		4.00.00		4	4	4		\$8,887.00	\mathbb{N}
Volleyball	Girls	Varsity	\$9,626.00	\$1,154.00	\$400.00	\$400.00	\$1,080.00	\$1,080.00	\$5,512.00		<u> </u>	-
Water Polo Basketball	Girls Girls	Varsity	\$0.00				ć704.00	6704.00		ć1 100 00		\mathbb{N}
Bowling	Girls	Jr Varsity Jr Varsity	\$6,067.00				\$784.00	\$784.00		\$4,499.00	<u> </u>	-_
Competitive Spirit	Girls	Jr Varsity	\$0.00 \$0.00								<u> </u>	-
Cross Country	Girls	Jr Varsity	\$0.00 \$0.00									$\overline{\mathbf{N}}$
Field Hockey	Girls	Jr Varsity	\$0.00 \$0.00									-
Golf	Girls	Jr Varsity	\$0.00									
Gymnastics	Girls	Jr Varsity	\$0.00								<u> </u>	
Lacrosse	Girls	Jr Varsity	\$0.00									\mathbb{N}
Rifle	Girls	Jr Varsity	\$0.00								<u> </u>	\mathbb{N}
Soccer	Girls	Jr Varsity	\$784.00					\$784.00				\mathbb{N}
Softball, Fast Pitch	Girls	Jr Varsity	\$490.00					\$490.00				\mathbb{N}
Swimming and Diving	Girls	Jr Varsity	\$0.00					1				\mathbb{N}
Tennis	Girls	, Jr Varsity	\$0.00									N
Track & Field (Indoor)	Girls	Jr Varsity	\$0.00									\mathbb{N}
Track & Field (Outdoor)	Girls	Jr Varsity	\$0.00									N
Volleyball	Girls	Jr Varsity	\$0.00									
Water Polo	Girls	Jr Varsity	\$0.00								1	N
Basketball	Girls	Freshman	\$0.00									N
Bowling	Girls	Freshman	\$0.00									N
Competitive Spirit	Girls	Freshman	\$0.00									
Cross Country	Girls	Freshman	\$0.00									N
Field Hockey	Girls	Freshman	\$0.00									N
Golf	Girls	Freshman	\$0.00									N
Gymnastics	Girls	Freshman	\$0.00									
Lacrosse	Girls	Freshman	\$0.00									
Rifle	Girls	Freshman	\$0.00									
Soccer	Girls	Freshman	\$0.00								L	
Softball, Fast Pitch	Girls	Freshman	\$0.00									\mathbb{N}
Swimming and Diving	Girls	Freshman	\$0.00								<u> </u>	
Tennis	Girls	Freshman	\$0.00									1
Track & Field (Indoor)	Girls	Freshman	\$0.00									-1
Track & Field (Outdoor)	Girls	Freshman	\$0.00								<u> </u>	\mathbb{N}
Volleyball	Girls	Freshman	\$0.00									-
Water Polo	Girls	Freshman	\$0.00									1
Basketball	Girls	8th Grade	\$0.00								<u> </u>	-\
Bowling	Girls	8th Grade	\$0.00	-								-
Competitive Spirit	Girls	8th Grade	\$0.00								<u> </u>	~
Cross Country	Girls	8th Grade	\$0.00									\mathbb{N}
Field Hockey	Girls	8th Grade	\$0.00									-
Golf	Girls	8th Grade	\$0.00								<u> </u>	\mathbb{N}
Gymnastics	Girls	8th Grade	\$0.00									\mathbb{N}
Lacrosse	Girls	8th Grade	\$0.00									-\
Rifle	Girls	8th Grade	\$0.00								<u> </u>	__\



2012 - 2013 School Year

School: East SHS - 2026

Page 3 - Section 1: Financial Information

							ATHLET		TURES		
			E			S	CHOOL'S ANNU	JAL EXPENDITU	RES FOR EACH	ΓΕΑΜ	
Team	Boys/Girls	Level	Total Annual Team Expenditures	Travel ¹	Uniforms ²	Supplies and Equipment ³	Facilities ⁴	Other		ng Staff Compe r Sport per Seas	
									Fall	Winter	Spring
			Totals	\$14,182.00	\$3,125.00	\$4,525.00	\$4,354.00	\$18,100.00	\$46,119.00	\$52,097.00	\$34,985.00
Soccer	Girls	8th Grade	\$0.00								
Softball, Fast Pitch	Girls	8th Grade	\$0.00								
Swimming and Diving	Girls	8th Grade	\$0.00								
Tennis	Girls	8th Grade	\$0.00								
Track & Field (Indoor)	Girls	8th Grade	\$0.00								
Track & Field (Outdoor)	Girls	8th Grade	\$0.00								
Volleyball	Girls	8th Grade	\$0.00								
Water Polo	Girls	8th Grade	\$0.00								
Basketball	Girls	7th Grade	\$0.00								
Bowling	Girls	7th Grade	\$0.00								
Competitive Spirit	Girls	7th Grade	\$0.00								
Cross Country	Girls	7th Grade	\$0.00								
Field Hockey	Girls	7th Grade	\$0.00								
Golf	Girls	7th Grade	\$0.00								
Gymnastics	Girls	7th Grade	\$0.00								
Lacrosse	Girls	7th Grade	\$0.00								
Rifle	Girls	7th Grade	\$0.00								
Soccer	Girls	7th Grade	\$0.00								
Softball, Fast Pitch	Girls	7th Grade	\$0.00								
Swimming and Diving	Girls	7th Grade	\$0.00								
Tennis	Girls	7th Grade	\$0.00								
Track & Field (Indoor)	Girls	7th Grade	\$0.00								
Track & Field (Outdoor)	Girls	7th Grade	\$0.00								
Volleyball	Girls	7th Grade	\$0.00								
Water Polo	Girls	7th Grade	\$0.00								
Enter Additional Team(s) Below:	\overline{UUU}	\overline{UU}	\cdots	\overline{UUU}	\overline{UUUU}	VUUU	//////	\overline{VIIII}	VIIII		$\overline{(11111)}$
			\$0.00								
			\$0.00								
			\$0.00								
			\$0.00								
			\$0.00								

¹ Travel (transportation, housing furnished during travel & per diem dining allowances).

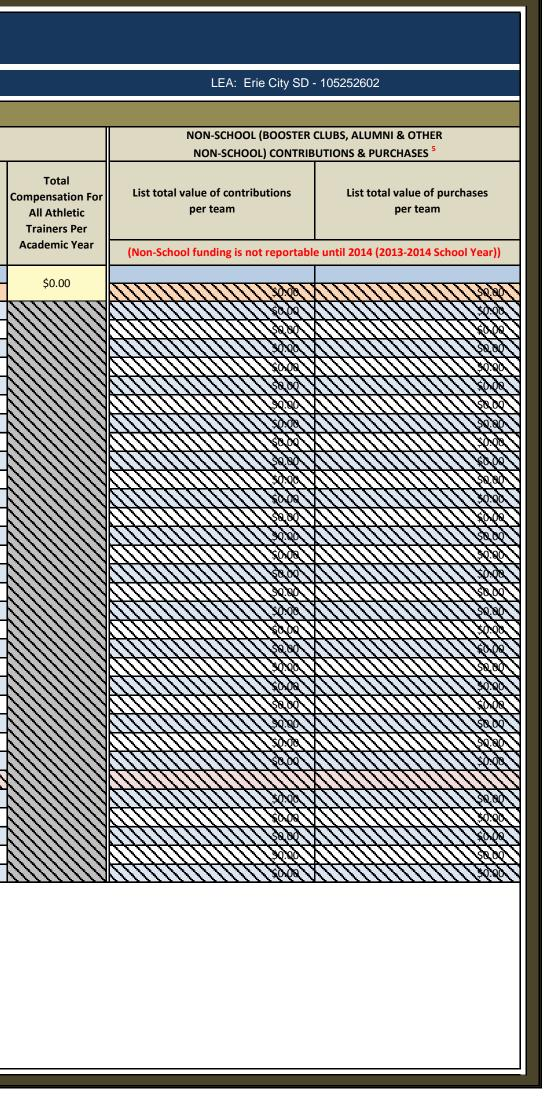
Purchase and/or Replacement of Athletic Uniforms (clothing for practice & competition).

³ Purchase and/or Replacement of Equipment and Supplies.

⁴ Expenditures for Construction, Renovation, Maintenance, Rental, Expansion and Repair of Athletic Facilities.

Note: For a facility shared by multiple teams, calculate per team cost by dividing total facility expenditures by number of teams using facility or by using the percentage of time used by each team.

⁵ Non-school funding will be reportable in 2014 (2013 - 2014 school year).



2012 - 2013 School Year

School: East SHS - 2026

Page 4 - Section 1: Comments

LEA: Erie City SD - 105252602

Image: Description of the second s	Please Provide All Applicable Comments Below
Cross Country Track and Field Swimming and Diving The following JV/Varsity teams travel as on unit and transportation costs reflect under the varsity sport. Boys soccer Girls soccer Boys basketball Boys Basketball Boys Basketball Girls Softball V or assistant coaches work with and coach 9th grade teams where needed. Boys Basketball Football The following sports Travel together and costs only reflect under boys sport. Cross Country Track and Field Swimming and Diving The following JV/Varsity teams travel as on unit and transportation costs reflect under the varsity sport. Boys Basketball Boys Basketball Football The following JV/Varsity teams travel as on unit and transportation costs reflect under the varsity sport. Boys basketball Girls soccer Boys basketball Girls Basketball Big Big Big Big Big Big Big Big Big Big	
Track and Field Swimming and Diving The following JV/Varsity teams travel as on unit and transportation costs reflect under the varsity sport. Boys soscer Girls soccer Boys basketball Girls Basketball Girls Softball JV or assistant coaches work with and coach 9th grade teams where needed. Boys Basketball Football The following sports Travel together and costs only reflect under boys sport. Cross Country Track and Field Swimming and Diving The following JV/Varsity teams travel as on unit and transportation costs reflect under the varsity sport. Boys basketball Girls soccer Girls soccer Girls soccer Girls soccer Boys basketball Girls Basketball Girls Basketball Girls Basketball Girls Basketball	The following sports Travel together and costs only reflect under boys sport.
Swimming and Diving The following JV/Varsity teams travel as on unit and transportation costs reflect under the varsity sport. Boys soccer Boys basketball Girls Basketball Boys Basketball IV or assistant coaches work with and coach 9th grade teams where needed. Boys Basketball Football The following sports Travel together and costs only reflect under boys sport. Cross Country Track and Field Swimming and Diving The following JV/Varsity teams travel as on unit and transportation costs reflect under the varsity sport. Boys basketball Boys	Cross Country
The following JV/Varsity teams travel as on unit and transportation costs reflect under the varsity sport. Boys soccer Boys basketball Girls Basketball Girls Softball JV or assistant coaches work with and coach 9th grade teams where needed. Boys Basketball Football The following sports Travel together and costs only reflect under boys sport. Cross Country Track and Field Swimming and Diving The following JV/Varsity teams travel as on unit and transportation costs reflect under the varsity sport. Boys soccer Girls soccer Girls soccer Girls soccer Boys basketball Boys basketball Boys basketball Boys Basketball Boys Basketball	Track and Field
Boys soccer Girls soccer Boys basketball Girls Basketball Girls Basketball Girls Softball JV or assistant coaches work with and coach 9th grade teams where needed. Boys Basketball Football The following sports Travel together and costs only reflect under boys sport. Cross Country Track and Field Swimming and Diving The following JV/Varsity teams travel as on unit and transportation costs reflect under the varsity sport. Boys soccer Girls soccer Girls soccer Boys basketball Boys basketball Boys Basketball Boys Basketball	Swimming and Diving
Girls soccer Boys basketball Girls Basketball Boys Baseball Girls Softball IV or assistant coaches work with and coach 9th grade teams where needed. Boys Basketball Football The following sports Travel together and costs only reflect under boys sport. Cross Country Track and Field Swimming and Diving The following JV/Varsity teams travel as on unit and transportation costs reflect under the varsity sport. Boys soccer Girls soccer Boys basketball Boys basketball Boys Baseball	The following JV/Varsity teams travel as on unit and transportation costs reflect under the varsity sport.
Boys basketball Girls Basketball Boys Baseball Girls Softball /V or assistant coaches work with and coach 9th grade teams where needed. Boys Basketball Football The following sports Travel together and costs only reflect under boys sport. Cross Country Track and Field Swimming and Diving The following JV/Varsity teams travel as on unit and transportation costs reflect under the varsity sport. Boys soccer Girls Soccer Girls Basketball Girls Basketball Boys Baseball	Boys soccer
Girls Basketball Boys Baseball Girls Softball JV or assistant coaches work with and coach 9th grade teams where needed. Boys Basketball Football The following sports Travel together and costs only reflect under boys sport. Cross Country Track and Field Swimming and Diving The following JV/Varsity teams travel as on unit and transportation costs reflect under the varsity sport. Boys soccer Girls Soccer Girls Basketball Boys basketball Boys Baseball	Girls soccer
Boys Baseball Girls Softball JV or assistant coaches work with and coach 9th grade teams where needed. Boys Basketball Football The following sports Travel together and costs only reflect under boys sport. Cross Country Track and Field Swimming and Diving The following JV/Varsity teams travel as on unit and transportation costs reflect under the varsity sport. Boys soccer Girls Sasketball Girls Basketball Boys Baseball	Boys basketball
Girls Softball JV or assistant coaches work with and coach 9th grade teams where needed. Boys Basketball Football The following sports Travel together and costs only reflect under boys sport. Cross Country Track and Field Swimming and Diving The following JV/Varsity teams travel as on unit and transportation costs reflect under the varsity sport. Boys soccer Girls Soccer Girls Basketball Girls Basketball Boys Basketball Boys Basketball Boys Basketball	
JV or assistant coaches work with and coach 9th grade teams where needed. Boys Basketball Football The following sports Travel together and costs only reflect under boys sport. Cross Country Track and Field Swimming and Diving The following JV/Varsity teams travel as on unit and transportation costs reflect under the varsity sport. Boys soccer Girls soccer Boys basketball Girls Basketball Girls Basketball Boys Baseball	
Boys Basketball Football The following sports Travel together and costs only reflect under boys sport. Cross Country Track and Field Swimming and Diving The following JV/Varsity teams travel as on unit and transportation costs reflect under the varsity sport. Boys soccer Girls soccer Boys basketball Girls Basketball Girls Basketball Boys Baseball	Girls Softball
Football The following sports Travel together and costs only reflect under boys sport. Cross Country Track and Field Swimming and Diving The following JV/Varsity teams travel as on unit and transportation costs reflect under the varsity sport. Boys soccer Girls soccer Boys basketball Girls Basketball Girls Basketball Boys Baseball	JV or assistant coaches work with and coach 9th grade teams where needed.
The following sports Travel together and costs only reflect under boys sport. Cross Country Track and Field Swimming and Diving The following JV/Varsity teams travel as on unit and transportation costs reflect under the varsity sport. Boys soccer Girls soccer Boys basketball Girls Basketball Girls Basketball Boys Baseball	Boys Basketball
Cross Country Track and Field Swimming and Diving The following JV/Varsity teams travel as on unit and transportation costs reflect under the varsity sport. Boys soccer Girls soccer Boys basketball Girls Basketball Girls Basketball Boys Baseball	Football
Track and Field Swimming and Diving The following JV/Varsity teams travel as on unit and transportation costs reflect under the varsity sport. Boys soccer Girls soccer Boys basketball Girls Basketball Boys Baseball	The following sports Travel together and costs only reflect under boys sport.
Swimming and Diving The following JV/Varsity teams travel as on unit and transportation costs reflect under the varsity sport. Boys soccer Girls soccer Boys basketball Girls Basketball Boys Baseball	Cross Country
The following JV/Varsity teams travel as on unit and transportation costs reflect under the varsity sport. Boys soccer Girls soccer Boys basketball Girls Basketball Boys Baseball	Track and Field
Boys soccer Girls soccer Boys basketball Girls Basketball Boys Baseball	Swimming and Diving
Girls soccer Boys basketball Girls Basketball Boys Baseball	The following JV/Varsity teams travel as on unit and transportation costs reflect under the varsity sport.
Boys basketball Girls Basketball Boys Baseball	Boys soccer
Girls Basketball Boys Baseball	Girls soccer
Boys Baseball	
Girls Softball	
	Girls Softball
JV or assistant coaches work with and coach 9th grade teams where needed.	
Rovs Baskethall	Rovs Baskethall

	INTERSCHOLASTIC ATHLETIC OPPORTUNITIES DISCLOSURE FORM 5.1 2012 - 2013 School Year											
Page 1 - Section 1:	General I	nformation			Ver	5.1						
LEA & Scho	ol Inform	ation										
LEA Name:			Erie City S	D								
LEA Address:		148 W	21st St Erie,	PA 16502								
LEA AUN:			105252602	2								
School Name:			Harding El S	ch								
School Address:		820 Lincol	n Ave Erie, P/	A 16505-503	30							
School Number:			2009									
School En	rollment l	Data										
		Grade	Boys	Girls	Total							
		7th	50	49	99							
		8th	49	45	94							
		9th	0	0	0							
		10th 11th	0	0	0							
		12th	0	0	0							
		Total	99	94	193							
Contact	Information	on	<u>.</u>		<u> </u>							
Name of LEAs Title IX Compliance Officer:												
Telephone Number:					Extension:							
Email Address:												
Name of Individual Completing This Form:	Gregory	Holland										
Telephone Number:	814-874-6	6245			Extension:							
Email Address:	gholland@	periesd.org										
Interscholastic	Team Spo	onsorship										
Does This School Sponsor Any Interscholastic Athletic Teams? (Yes or No)												
If Your Answer To The A If You Have Athletes Playing For And Otherwise, You Do Not Need To Complete Please Submit Per Th	other School The Remaind	, Please Explain On Pa ler Of The Survey For										

	School: Harding El Sch - 2009 Page 2 - Section 1: Team Information LEA: Erie City SD - 105252602																									
						TEA	AM M	EMBE	RSHIP														& TRAINE	RS		
Sport	toys/Girls	Level	(As Of The I	umber of Pa Day Of The Fin am Competiti	rst Scheduled		son(s) T Compete				History YY, e.g. 1955)		Comp	otal Numb etitions So Per Seaso	cheduled		Total N mpetitio Sea			NUN	ACHES PER T				IME SPENT BY R WITH EACH Trainer 3	
	Boy	-	Boys	Girls	TOTAL	F	w	s	Year Established ¹	Year of Demotion	Year of Elimination	Year of Reinstatement	F	w s	S Tota	l F	w	s	Total	Full Time		Part Time	0.00%	0.00%	0.00%	0.00%
Baseball	Boys	Varsity			0				LStabilisticu	Demotion		nemotatement			0				0				0.00%	0.00%	0.00%	0.00%
Basketball	Boys	Varsity			0										0				0				0.00%	0.00%	0.00%	0.00%
Bowling	Boys	Varsity			0										0				0				0.00%	0.00%	0.00%	0.00%
Cross Country	Boys	Varsity			0										0				0				0.00%	0.00%	0.00%	0.00%
Football	Boys	Varsity			0										0				0				0.00%	0.00%	0.00%	0.00%
Golf	Boys	Varsity			0										0				0				0.00%	0.00%	0.00%	0.00%
Lacrosse	Boys	Varsity			0										0				0				0.00%	0.00%	0.00%	0.00%
Rifle	Boys	Varsity			0										0				0				0.00%	0.00%	0.00%	0.00%
Soccer	Boys	Varsity			0										0				0				0.00%	0.00%	0.00%	0.00%
Swimming and Diving	Boys	Varsity			0										0				0				0.00%	0.00%	0.00%	0.00%
Tennis	Boys	Varsity			0										0				0				0.00%	0.00%	0.00%	0.00%
Track & Field (Indoor)	Boys	Varsity			0										0				0				0.00%	0.00%	0.00%	0.00%
Track & Field (Outdoor)	Boys	Varsity			0										0				0				0.00%	0.00%	0.00%	0.00%
Volleyball	Boys	Varsity			0										0				0				0.00%	0.00%	0.00%	0.00%
Water Polo	Boys	Varsity			0										0		_		0				0.00%	0.00%	0.00%	0.00%
Wrestling	Boys	Varsity			0										0				0				0.00%	0.00%	0.00%	0.00%
Baseball	Boys	Jr Varsity			0										0				0				0.00%	0.00%	0.00%	0.00%
Basketball	Boys	Jr Varsity			0										0		_		0				0.00%	0.00%	0.00%	0.00%
Bowling	Boys	Jr Varsity			0	_									0				0				0.00%	0.00%	0.00%	0.00%
Cross Country	Boys	Jr Varsity			0										0		-		0				0.00%	0.00%	0.00%	0.00%
Football	Boys	Jr Varsity			0										0				0				0.00%	0.00%	0.00%	0.00%
Golf	Boys	Jr Varsity			0										0		_		0				0.00%	0.00%	0.00%	0.00%
Lacrosse	Boys	Jr Varsity			0										0				0				0.00%	0.00%	0.00%	0.00%
Rifle	Boys	Jr Varsity			0										0				0				0.00%	0.00%	0.00%	0.00%
Soccer Swimming and Diving	Boys Boys	Jr Varsity Jr Varsity			0								╢──┼		0		-		0				0.00%	0.00%	0.00%	0.00%
Tennis	Boys	Jr Varsity Jr Varsity			0										0				0				0.00%	0.00%	0.00%	0.00%
Track & Field (Indoor)	Boys	Jr Varsity			0										0				0				0.00%	0.00%	0.00%	0.00%
Track & Field (Outdoor)	Boys	Jr Varsity			0										0				0				0.00%	0.00%	0.00%	0.00%
Volleyball	Boys	Jr Varsity			0								╟──┼		0				0				0.00%	0.00%	0.00%	0.00%
Water Polo	Boys	Jr Varsity			0										0				0				0.00%	0.00%	0.00%	0.00%
Wrestling	Boys	Jr Varsity			0										0				0				0.00%	0.00%	0.00%	0.00%
Baseball	Boys	Freshman			0										0				0				0.00%	0.00%	0.00%	0.00%
Basketball	Boys	Freshman			0										0				0				0.00%	0.00%	0.00%	0.00%
Bowling	Boys	Freshman			0										0				0				0.00%	0.00%	0.00%	0.00%
Cross Country	Boys	Freshman			0										0				0				0.00%	0.00%	0.00%	0.00%
Football	Boys	Freshman			0										0	8			8				0.00%	0.00%	0.00%	0.00%

	School +	larding El Sc	h - 2009							Page 2	- Section 1	: Team Info	ormati	on								IFA: Erie	City SD - 1	05252602				
						TE		IFMRE	RSHIP																S & TRAINE	RS		
	Girls		(As Of The	u mber of Pa i Day Of The Fir	st Scheduled	Sea	son(s) T	Гeam			History (YY, e.g. 1955)			petition	umber o ns Schee			otal Nu petition	s Playe		NUM	IBER OF CO	ACHES PER T	_	PERCI	ENTAGE OF TI ETIC TRAINEI		
Sport	Boys/Girls	Level	Te	am Competiti	ion)		.ompet							Per Se	eason			Sea	son		Не	ad	Assi	stant	Trainer 1	Trainer 2	Trainer 3	Trainer 4
	B		Boys	Girls	TOTAL	F	w	s	Year Established ¹	Year of Demotion	Year of Elimination	Year of Reinstatement	F	w	S	Total	F	w	S	Total	Full Time	Part Time	Full Time	Part Time	0.00%	0.00%	0.00%	0.00%
Golf	Boys	Freshman			0											0				0					0.00%	0.00%	0.00%	0.00%
Lacrosse	Boys	Freshman			0											0				0					0.00%	0.00%	0.00%	0.00%
Rifle	Boys	Freshman			0											0				0					0.00%	0.00%	0.00%	0.00%
Soccer	Boys	Freshman			0											0				0					0.00%	0.00%	0.00%	0.00%
Swimming and Diving	Boys	Freshman			0											0				0					0.00%	0.00%	0.00%	0.00%
Tennis	Boys	Freshman			0											0				0					0.00%	0.00%	0.00%	0.00%
Track & Field (Indoor)	Boys	Freshman			0											0				0					0.00%	0.00%	0.00%	0.00%
Track & Field (Outdoor)	Boys	Freshman			0											0				0					0.00%	0.00%	0.00%	0.00%
Volleyball	Boys	Freshman			0											0				0					0.00%	0.00%	0.00%	0.00%
Water Polo	Boys	Freshman			0											0				0					0.00%	0.00%	0.00%	0.00%
Wrestling	Boys	Freshman			0											0				0					0.00%	0.00%	0.00%	0.00%
Baseball	Boys	8th Grade			0											0				0	1				0.00%	0.00%	0.00%	0.00%
Basketball	Boys	8th Grade	6		6		Yes							12		12		12		12					0.00%	0.00%	0.00%	0.00%
Bowling	Boys	8th Grade			0											0				0					0.00%	0.00%	0.00%	0.00%
Cross Country	Boys	8th Grade	4		4	Yes							6			6	6			6	1				0.00%	0.00%	0.00%	0.00%
Football	Boys	8th Grade			0											0				0					0.00%	0.00%	0.00%	0.00%
Golf	Boys	8th Grade			0											0				0					0.00%	0.00%	0.00%	0.00%
Lacrosse	Boys	8th Grade			0											0				0					0.00%	0.00%	0.00%	0.00%
Rifle	Boys	8th Grade			0											0				0					0.00%	0.00%	0.00%	0.00%
Soccer	Boys	8th Grade	8		8			Yes							10	10			10	10	1				0.00%	0.00%	0.00%	0.00%
Swimming and Diving	Boys	8th Grade			0											0				0					0.00%	0.00%	0.00%	0.00%
Tennis	Boys	8th Grade			0											0				0					0.00%	0.00%	0.00%	0.00%
Track & Field (Indoor)	Boys	8th Grade			0											0				0					0.00%	0.00%	0.00%	0.00%
Track & Field (Outdoor)	Boys	8th Grade			0											0				0					0.00%	0.00%	0.00%	0.00%
Volleyball	Boys	8th Grade			0											0				0					0.00%	0.00%	0.00%	0.00%
Water Polo	Boys	8th Grade			0											0				0					0.00%	0.00%	0.00%	0.00%

School:	Harding	El Sch	- 2009
---------	---------	--------	--------

	School:	larding El Sc	:h - 2009							Page 2	- Section 1	: Team Info	ormati	ion								LEA: Frie	e City SD - 1	105252602				
						TE	AMM	FMBE	RSHIP																S & TRAINE	RS		
Sport	Boys/Girls	Level	(As Of The	umber of Pa Day Of The Fir eam Competiti	rst Scheduled	Sea	son(s) T Compete	ſeam			History YYY, e.g. 1955)				umber of ns Sched eason				mber o s Playe son		NUN		DACHES PER 1		PERCI	ENTAGE OF TI ETIC TRAINER Trainer 2		
	Bo		Boys	Girls	TOTAL	F	w	s	Year Established ¹	Year of Demotion	Year of Elimination	Year of Reinstatement	F	w	s	Total	F	w	s	Total			Full Time		0.00%	0.00%	0.00%	0.00%
Wrestling	Boys	8th Grade			0											0				0					0.00%	0.00%	0.00%	0.00%
Baseball	Boys	7th Grade			0											0				0					0.00%	0.00%	0.00%	0.00%
Basketball	Boys	7th Grade	6		6		Yes							5		5		5		5	1				0.00%	0.00%	0.00%	0.00%
Bowling	Boys	7th Grade			0											0				0					0.00%	0.00%	0.00%	0.00%
Cross Country	Boys	7th Grade	3		3	Yes							3			3	3			3	1				0.00%	0.00%	0.00%	0.00%
Football	Boys	7th Grade			0											0				0					0.00%	0.00%	0.00%	0.00%
Golf	Boys	7th Grade			0											0				0					0.00%	0.00%	0.00%	0.00%
Lacrosse	Boys	7th Grade			0											0				0					0.00%	0.00%	0.00%	0.00%
Rifle	Boys	7th Grade			0											0				0					0.00%	0.00%	0.00%	0.00%
Soccer	Boys	7th Grade	7		7			Yes							7	7			7	7	1				0.00%	0.00%	0.00%	0.00%
Swimming and Diving	Boys	7th Grade			0											0				0					0.00%	0.00%	0.00%	0.00%
Tennis	Boys	7th Grade			0											0				0					0.00%	0.00%	0.00%	0.00%
Track & Field (Indoor)	Boys	7th Grade			0											0				0					0.00%	0.00%	0.00%	0.00%
Track & Field (Outdoor)	Boys	7th Grade			0											0				0					0.00%	0.00%	0.00%	0.00%
Volleyball	Boys	7th Grade			0											0				0					0.00%	0.00%	0.00%	0.00%
Water Polo	Boys	7th Grade			0											0				0					0.00%	0.00%	0.00%	0.00%
Wrestling	Boys	7th Grade			0											0				0					0.00%	0.00%	0.00%	0.00%
Basketball	Girls	Varsity			0											0				0					0.00%	0.00%	0.00%	0.00%
Bowling	Girls	Varsity			0											0				0					0.00%	0.00%	0.00%	0.00%
Competitive Spirit	Girls	Varsity			0											0				0					0.00%	0.00%	0.00%	0.00%
Cross Country	Girls	Varsity			0											0				0					0.00%	0.00%	0.00%	0.00%
Field Hockey	Girls	Varsity			0											0				0					0.00%	0.00%	0.00%	0.00%
Golf Gymnastics	Girls Girls	Varsity Varsity			0											0				0 0					0.00%	0.00% 0.00%	0.00% 0.00%	0.00% 0.00%
Lacrosse	Girls	Varsity			0											0				0					0.00%	0.00%	0.00%	0.00%
Rifle	Girls	Varsity			0											0				0					0.00%	0.00%	0.00%	0.00%
Soccer	Girls	Varsity			0											0				0					0.00%	0.00%	0.00%	0.00%
Softball, Fast Pitch	Girls	Varsity			0											0				0					0.00%	0.00%	0.00%	0.00%
Swimming and Diving	Girls	Varsity			0											0				0					0.00%	0.00%	0.00%	0.00%
Tennis	Girls	Varsity			0											0				0					0.00%	0.00%	0.00%	0.00%
Track & Field (Indoor)	Girls	Varsity			0											0				0					0.00%	0.00%	0.00%	0.00%

	School H	arding El Sc	h - 2009							Page 2	Section 1	: Team Info	rmatic	n								City SD - 1	05252602				
	- School. H		1-2009			TEA							mauc								LLA. LITE						
						I EA			RSHIP				Π			П							COACHES	& TRAINE	RS		
Sport	/Girls	vel	(As Of The	umber of Par Day Of The Fir eam Competiti	rst Scheduled		on(s) Te ompete				History 'YY, e.g. 1955)		Comp	etitions So Per Seaso	cheduled			mber of s Played		NUM	IBER OF CO	ACHES PER T	EAM			ME SPENT BY R WITH EACH	
Sport	Boys/	Level												Per Seas	011		Jeas	5011		He	ad	Assis	stant	Trainer 1	Trainer 2	Trainer 3	Trainer 4
	В		Boys	Girls	TOTAL	F	w	s	Year Established ¹	Year of Demotion	Year of Elimination	Year of Reinstatement	F	w s	S Total	F	w	S T	otal	Full Time	Part Time	Full Time	Part Time	0.00%	0.00%	0.00%	0.00%
Track & Field (Outdoor)	Girls	Varsity			0										0				0					0.00%	0.00%	0.00%	0.00%
Volleyball	Girls	Varsity			0										0				0					0.00%	0.00%	0.00%	0.00%
Water Polo	Girls	Varsity			0										0				0					0.00%	0.00%	0.00%	0.00%
Basketball	Girls	Jr Varsity			0										0				0					0.00%	0.00%	0.00%	0.00%
Bowling	Girls	Jr Varsity			0										0				0					0.00%	0.00%	0.00%	0.00%
Competitive Spirit	Girls	Jr Varsity			0										0				0					0.00%	0.00%	0.00%	0.00%
Cross Country Field Hockov	Girls Girls	Jr Varsity			0										0				0					0.00%	0.00%	0.00%	0.00%
Field Hockey Golf	Girls	Jr Varsity Jr Varsity			0										0				0					0.00%	0.00%	0.00% 0.00%	0.00%
Gymnastics	Girls	Jr Varsity			0										0				0					0.00%	0.00%	0.00%	0.00%
Lacrosse	Girls	Jr Varsity			0										0				0					0.00%	0.00%	0.00%	0.00%
Rifle	Girls	Jr Varsity			0										0				0					0.00%	0.00%	0.00%	0.00%
Soccer	Girls	Jr Varsity			0										0				0					0.00%	0.00%	0.00%	0.00%
Softball, Fast Pitch	Girls	, Jr Varsity			0										0				0					0.00%	0.00%	0.00%	0.00%
Swimming and Diving	Girls	Jr Varsity			0										0				0					0.00%	0.00%	0.00%	0.00%
Tennis	Girls	Jr Varsity			0										0				0					0.00%	0.00%	0.00%	0.00%
Track & Field (Indoor)	Girls	Jr Varsity			0										0				0					0.00%	0.00%	0.00%	0.00%
Track & Field (Outdoor)	Girls	Jr Varsity			0										0				0					0.00%	0.00%	0.00%	0.00%
Volleyball	Girls	Jr Varsity			0										0				0					0.00%	0.00%	0.00%	0.00%
Water Polo	Girls	Jr Varsity			0										0				0					0.00%	0.00%	0.00%	0.00%
Basketball	Girls	Freshman			0										0				0					0.00%	0.00%	0.00%	0.00%
Bowling	Girls	Freshman			0										0				0					0.00%	0.00%	0.00%	0.00%
Competitive Spirit	Girls	Freshman			0										0				0					0.00%	0.00%	0.00%	0.00%
Cross Country	Girls	Freshman			0										0				0					0.00%	0.00%	0.00%	0.00%
Field Hockey	Girls	Freshman			0										0				0					0.00%	0.00%	0.00%	0.00%
Golf	Girls	Freshman			0										0				0					0.00%	0.00%	0.00%	0.00%
Gymnastics	Girls	Freshman			0										0				0					0.00%	0.00%	0.00%	0.00%
Lacrosse	Girls	Freshman			0										0				0					0.00%	0.00%	0.00%	0.00%
Rifle	Girls	Freshman			0										0				0					0.00%	0.00%	0.00%	0.00%
Soccer	Girls	Freshman			0										0				0					0.00%	0.00%	0.00%	0.00%
Softball, Fast Pitch	Girls	Freshman			0										0				0					0.00%	0.00%	0.00%	0.00%
Swimming and Diving	Girls	Freshman			0										0				0					0.00%	0.00%	0.00%	0.00%
Tennis	Girls	Freshman			0										0				0					0.00%	0.00%	0.00%	0.00%

	School: Harding El Sch - 2009 Page 2 - Section 1: Team Information LEA: Erie City SD - 105252602																										
						TE/	AM M	EMBE	RSHIP															S & TRAINI	RS		
Sport	Boys/Girls	Level	(As Of The	Imber of Par Day Of The Fir am Competiti	st Scheduled	Seas	son(s) T Compete	eam			History 'YY, e.g. 1955)				imber of is Schedu eason		To Compe					MBER OF CO	ACHES PER 1	 PERC	ENTAGE OF T LETIC TRAINE Trainer 2		
	Boy		Boys	Girls	TOTAL	F	w	s	Year Established ¹	Year of Demotion	Year of Elimination	Year of Reinstatement	F	w	s T	Total	F	w	S T	Total		Part Time			0.00%	0.00%	0.00%
Track & Field (Indoor)	Girls	Freshman			0											0				0				0.00%	0.00%	0.00%	0.00%
Track & Field (Outdoor)	Girls	Freshman			0											0				0				0.00%	0.00%	0.00%	0.00%
Volleyball	Girls	Freshman			0											0				0				0.00%	0.00%	0.00%	0.00%
Water Polo	Girls	Freshman			0											0				0				0.00%	0.00%	0.00%	0.00%
Basketball	Girls	8th Grade		7	7	Yes							8			8	8			8	1			0.00%	0.00%	0.00%	0.00%
Bowling	Girls	8th Grade			0											0				0				0.00%	0.00%	0.00%	0.00%
Competitive Spirit	Girls	8th Grade			0											0				0				0.00%	0.00%	0.00%	0.00%
Cross Country	Girls	8th Grade		3	3	Yes							4			4	4			4	1			0.00%	0.00%	0.00%	0.00%
Field Hockey	Girls	8th Grade			0											0				0				0.00%	0.00%	0.00%	0.00%
Golf	Girls	8th Grade			0											0				0				0.00%	0.00%	0.00%	0.00%
Gymnastics	Girls	8th Grade			0											0				0				0.00%	0.00%	0.00%	0.00%
Lacrosse	Girls	8th Grade			0											0				0				0.00%	0.00%	0.00%	0.00%
Rifle	Girls	8th Grade			0											0				0				0.00%	0.00%	0.00%	0.00%
Soccer	Girls	8th Grade		9	9			Yes							7	7			7	7	1			0.00%	0.00%	0.00%	0.00%
Softball, Fast Pitch	Girls	8th Grade			0											0				0				0.00%	0.00%	0.00%	0.00%
Swimming and Diving	Girls	8th Grade			0											0				0				0.00%	0.00%	0.00%	0.00%
Tennis	Girls	8th Grade			0											0		_		0				0.00%	0.00%	0.00%	0.00%
Track & Field (Indoor)	Girls	8th Grade			0											0				0				0.00%	0.00%	0.00%	0.00%
Track & Field (Outdoor)	Girls	8th Grade			0											0				0				0.00%	0.00%	0.00%	0.00%
Volleyball	Girls	8th Grade		6	6		Yes							9		9		9		9	1			0.00%	0.00%	0.00%	0.00%
Water Polo	Girls	8th Grade			0											0				0				0.00%	0.00%	0.00%	0.00%
Basketball	Girls	7th Grade		7	7	Yes							5			5	5			5	1			0.00%	0.00%	0.00%	0.00%
Bowling	Girls	7th Grade			0											0				0				0.00%	0.00%	0.00%	0.00%
Competitive Spirit	Girls	7th Grade			0											0				0				0.00%	0.00%	0.00%	0.00%
Cross Country	Girls	7th Grade		2	2	Yes							4			4	4			4	1			0.00%	0.00%	0.00%	0.00%
Field Hockey	Girls	7th Grade			0											0				0				0.00%	0.00%	0.00%	0.00%


School:	Harding	El Sch ·	- 2009
---------	---------	----------	--------

	School: H	larding El Sc	:h - 2009							Page 2 -	Section 1	Team Info	rmatio	on								LEA: Erie	City SD - 1	.05252602				
			-			TEA	M M	EMBE	RSHIP															COACHES	& TRAINE	RS		
Sport	s/Girls	Level	(As Of The	umber of Par Day Of The Fir eam Competiti	st Scheduled		son(s) T ompete				History YY, e.g. 1955)				imber of Is Schedu eason		Tot Compe				NUM		ACHES PER T	ream stant			ME SPENT BY R WITH EACH Trainer 3	
	Boys/	-	Boys	Girls	TOTAL	F	w	s	Year Established ¹	Year of Demotion	Year of Elimination	Year of Reinstatement	F	w	S T	otal	F	w	s '	Total			Full Time		0.00%	0.00%	0.00%	0.00%
Golf	Girls	7th Grade			0											0				0					0.00%	0.00%	0.00%	0.00%
Gymnastics	Girls	7th Grade			0											0				0					0.00%	0.00%	0.00%	0.00%
Lacrosse	Girls	7th Grade			0											0				0					0.00%	0.00%	0.00%	0.00%
Rifle	Girls	7th Grade			0											0				0					0.00%	0.00%	0.00%	0.00%
Soccer	Girls	7th Grade		6	6			Yes							6	6			6	6	1				0.00%	0.00%	0.00%	0.00%
Softball, Fast Pitch	Girls	7th Grade			0											0				0					0.00%	0.00%	0.00%	0.00%
Swimming and Diving	Girls	7th Grade			0											0				0					0.00%	0.00%	0.00%	0.00%
Tennis	Girls	7th Grade			0											0				0					0.00%	0.00%	0.00%	0.00%
Track & Field (Indoor)	Girls	7th Grade			0											0				0					0.00%	0.00%	0.00%	0.00%
Track & Field (Outdoor)	Girls	7th Grade			0											0				0					0.00%	0.00%	0.00%	0.00%
Volleyball	Girls	7th Grade		5	5		Yes							9		9		9		9	1				0.00%	0.00%	0.00%	0.00%
Water Polo	Girls	7th Grade			0											0				0					0.00%	0.00%	0.00%	0.00%
Enter Additional Team(s) Below:					0											0			11	0					0.00%	0.00%	0.00%	0.00%
					0											0				0					0.00%	0.00%	0.00%	0.00%
					0											0				0					0.00%	0.00% 0.00%	0.00% 0.00%	0.00% 0.00%
					0											0				0					0.00%	0.00%	0.00%	0.00%
¹ For initial submission and for interscho	plastic athletic	teams that w	ere newly est	tablished.																								

2012 - 2013 School Year

School: Harding El Sch - 2009

							ATHLET		TURES			
			me			S	CHOOL'S ANNU	JAL EXPENDITU	RES FOR EACH 1	EAM		
Team	Boys/Girls	Level	Total Annual Team Expenditures	Travel ¹	Uniforms ²	Supplies and Equipment ³	Facilities ⁴	Other		ng Staff Compe Sport per Seas		Co
									Fall	Winter	Spring	
			Totals	\$4,750.00	\$1,700.00	\$4,400.00	\$0.00	\$1,900.00	\$7,312.00	\$5,062.00	\$4,500.00	
Baseball	Boys	Varsity	\$0.00									
Basketball	Boys	Varsity	\$0.00									-\\
Bowling	Boys	Varsity	\$0.00									-N
Cross Country	Boys	Varsity	\$0.00									-
Football Golf	Boys	Varsity	\$0.00									-N
	Boys	Varsity	\$0.00									-
Lacrosse Rifle	Boys	Varsity Varsity	\$0.00 \$0.00									
Soccer	Boys	Varsity Varsity										-
	Boys	Varsity	\$0.00									-1
Swimming and Diving Tennis	Boys Boys	Varsity	\$0.00 \$0.00									-
Track & Field (Indoor)	-	Varsity										-
Track & Field (Outdoor)	Boys Boys	Varsity	\$0.00 \$0.00									-N
Volleyball	Boys	Varsity	\$0.00									-\\
Water Polo	Boys	Varsity	\$0.00									-
Wrestling	Boys	Varsity	\$0.00									-N
Baseball	Boys	Jr Varsity	\$0.00									-N
Basketball	Boys	Jr Varsity	\$0.00									-1
Bowling	Boys	Jr Varsity	\$0.00									-N
Cross Country	Boys	Jr Varsity	\$0.00									-N
Football	Boys	Jr Varsity	\$0.00									-N
Golf	Boys	Jr Varsity	\$0.00									
Lacrosse	Boys	Jr Varsity	\$0.00									N
Rifle	Boys	Jr Varsity	\$0.00									-\`
Soccer	Boys	Jr Varsity	\$0.00									-
Swimming and Diving	Boys	Jr Varsity	\$0.00									
Tennis	Boys	Jr Varsity	\$0.00									-[\]
Track & Field (Indoor)	Boys	Jr Varsity	\$0.00									
Track & Field (Outdoor)	Boys	Jr Varsity	\$0.00									
Volleyball	Boys	Jr Varsity	\$0.00									
Water Polo	Boys	Jr Varsity	\$0.00									
Wrestling	Boys	Jr Varsity	\$0.00									
Baseball	Boys	Freshman	\$0.00									
Basketball	Boys	Freshman	\$0.00									
Bowling	Boys	Freshman	\$0.00									
Cross Country	Boys	Freshman	\$0.00									
Football	Boys	Freshman	\$0.00									
Golf	Boys	Freshman	\$0.00									
Lacrosse	Boys	Freshman	\$0.00									
Rifle	Boys	Freshman	\$0.00									
Soccer	Boys	Freshman	\$0.00									
Swimming and Diving	Boys	Freshman	\$0.00									
Tennis	Boys	Freshman	\$0.00									
Track & Field (Indoor)	Boys	Freshman	\$0.00									
Track & Field (Outdoor)	Boys	Freshman	\$0.00									
Volleyball	Boys	Freshman	\$0.00									
	· ·			1		1			1		<u> </u>	~`

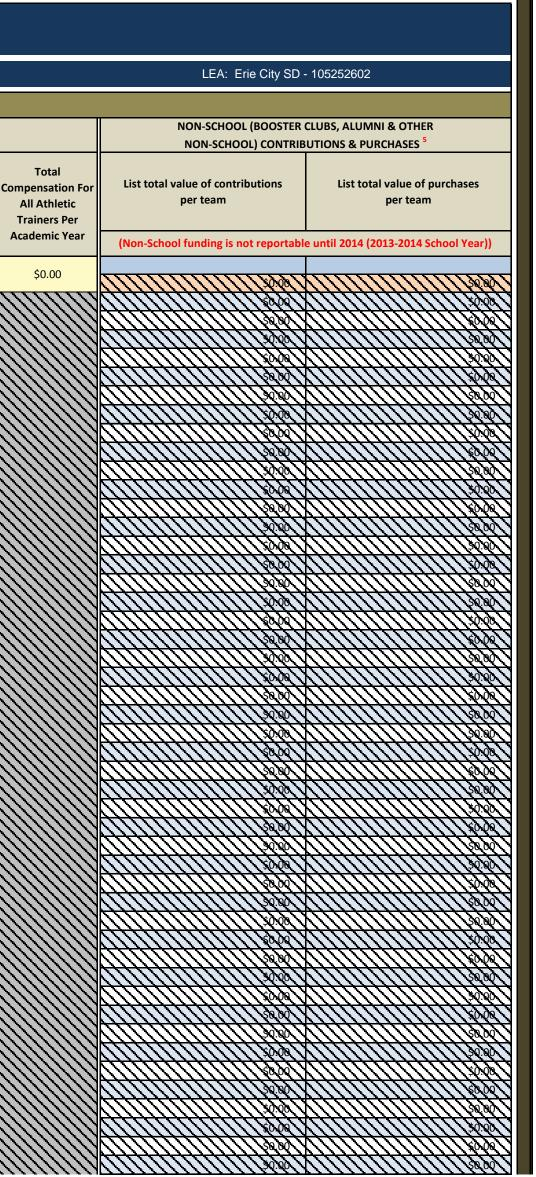


2012 - 2013 School Year

School: Harding El Sch - 2009

	TIC E	VDENI		DEC
ATHLE	EIIIU E	APEN	יוער	

			E			S	CHOOL'S ANNU	JAL EXPENDITU	RES FOR EACH	ΓΕΑΜ		
Team	Boys/Girls	Level	Total Annual Team Expenditures	Travel ¹	Uniforms ²	Supplies and Equipment ³	Facilities ⁴	Other	pe	ng Staff Comper r Sport per Seas	son	Ca
									Fall	Winter	Spring	
			Totals	\$4,750.00	\$1,700.00	\$4,400.00	\$0.00	\$1,900.00	\$7,312.00	\$5,062.00	\$4,500.00	
Water Polo	Boys	Freshman	\$0.00									\mathbb{N}
Wrestling	Boys	Freshman	\$0.00									-N
Baseball Basketball	Boys	8th Grade	\$0.00	<u> </u>	6500.00	<u> </u>		¢200.00		¢2.012.00		+
	Boys	8th Grade 8th Grade	\$5,512.00	\$1,000.00	\$500.00	\$900.00		\$300.00		\$2,812.00		\mathbb{N}
Bowling	Boys		\$0.00	Ć 450.00	¢100.00	¢100.00		¢200.00	¢2.250.00			-
Cross Country Football	Boys	8th Grade 8th Grade	\$3,100.00	\$450.00	\$100.00	\$100.00		\$200.00	\$2,250.00			-N
Golf	Boys	8th Grade	\$0.00									+
Lacrosse	Boys Boys	8th Grade 8th Grade	\$0.00 \$0.00									N
Rifle	Boys	8th Grade 8th Grade	\$0.00 \$0.00									-
Soccer	Boys	8th Grade 8th Grade	\$0.00 \$4,550.00	\$1,000.00	\$200.00	\$800.00		\$300.00			\$2,250.00	\uparrow
Swimming and Diving	Boys	8th Grade	\$4,550.00	\$1,000.00	\$200.00	\$800.00		\$300.00			\$2,250.00	\mathbb{N}
Tennis	Boys	8th Grade	\$0.00									\mathbb{N}
Track & Field (Indoor)	Boys	8th Grade	\$0.00									+
Track & Field (Outdoor)	Boys	8th Grade	\$0.00									\mathbb{N}
Volleyball	Boys	8th Grade	\$0.00									\sim
Water Polo		8th Grade	\$0.00									\mathbb{N}
Wrestling	Boys Boys	8th Grade	\$0.00									+
Baseball	Boys	7th Grade	\$0.00									-
Basketball	Boys	7th Grade	\$0.00									\mathbb{N}
Bowling	Boys	7th Grade	\$0.00									\mathbb{N}
Cross Country	Boys	7th Grade	\$0.00									\mathbb{N}
Football	Boys	7th Grade	\$0.00									\mathbb{N}
Golf	Boys	7th Grade	\$0.00									
Lacrosse	Boys	7th Grade	\$0.00									\mathbb{N}
Rifle	Boys	7th Grade	\$0.00									\mathbb{N}
Soccer	Boys	7th Grade	\$0.00									\mathbb{N}
Swimming and Diving	Boys	7th Grade	\$0.00									\mathbb{N}
Tennis	Boys	7th Grade	\$0.00									-
Track & Field (Indoor)	Boys	7th Grade	\$0.00									\sim
Track & Field (Outdoor)	Boys	7th Grade	\$0.00									\mathbb{N}
Volleyball	Boys	7th Grade	\$0.00									\mathbb{N}
Water Polo	Boys	7th Grade	\$0.00									$\overline{\mathbf{N}}$
Wrestling	Boys	7th Grade	\$0.00									
Basketball	Girls	Varsity	\$0.00									\mathbb{N}
Bowling	Girls	Varsity	\$0.00									\mathbb{N}
Competitive Spirit	Girls	Varsity	\$0.00									
Cross Country	Girls	Varsity	\$0.00									Ż
Field Hockey	Girls	Varsity	\$0.00									
Golf	Girls	Varsity	\$0.00									
Gymnastics	Girls	Varsity	\$0.00									N
Lacrosse	Girls	Varsity	\$0.00									h
Rifle	Girls	Varsity	\$0.00									\mathbb{N}
Soccer	Girls	Varsity	\$0.00									N
Softball, Fast Pitch	Girls	Varsity	\$0.00									N
Swimming and Diving	Girls	Varsity	\$0.00									\mathbb{N}
Tennis	Girls	Varsity	\$0.00									
1011113	GITS	valsity	ŞU.UU									<u> </u>




2012 - 2013 School Year

School: Harding El Sch - 2009

ATHLETIC EXPENDITURES	
	4
	2

			E			S	CHOOL'S ANNU	JAL EXPENDITU	RES FOR EACH T	EAM		
Team	Boys/Girls	Level	Total Annual Team Expenditures	Travel ¹	Uniforms ²	Supplies and Equipment ³	Facilities ⁴	Other		g Staff Compe Sport per Seas		Co
							4.4.4.4		Fall	Winter	Spring	
The de O. Field (Indeen)	Cirls	Manaita	Totals	\$4,750.00	\$1,700.00	\$4,400.00	\$0.00	\$1,900.00	\$7,312.00	\$5,062.00	\$4,500.00	
Track & Field (Indoor)	Girls	Varsity	\$0.00									-N
Track & Field (Outdoor) Volleyball	Girls Girls	Varsity Varsity	\$0.00 \$0.00									-
Water Polo	Girls	Varsity	\$0.00									-
Basketball	Girls	Jr Varsity	\$0.00									-
Bowling	Girls	Jr Varsity	\$0.00									-N
Competitive Spirit	Girls	Jr Varsity	\$0.00									-1\
Cross Country	Girls	Jr Varsity	\$0.00									
Field Hockey	Girls	Jr Varsity	\$0.00									-
Golf	Girls	Jr Varsity	\$0.00									
Gymnastics	Girls	Jr Varsity	\$0.00									-
Lacrosse	Girls	Jr Varsity	\$0.00									
Rifle	Girls	Jr Varsity	\$0.00									N
Soccer	Girls	Jr Varsity	\$0.00									
Softball, Fast Pitch	Girls	Jr Varsity	\$0.00									
Swimming and Diving	Girls	Jr Varsity	\$0.00									\neg
Tennis	Girls	Jr Varsity	\$0.00									
Track & Field (Indoor)	Girls	Jr Varsity	\$0.00									N
Track & Field (Outdoor)	Girls	Jr Varsity	\$0.00									
Volleyball	Girls	Jr Varsity	\$0.00									
Water Polo	Girls	Jr Varsity	\$0.00									N
Basketball	Girls	Freshman	\$0.00									N
Bowling	Girls	Freshman	\$0.00									N
Competitive Spirit	Girls	Freshman	\$0.00									
Cross Country	Girls	Freshman	\$0.00									N
Field Hockey	Girls	Freshman	\$0.00									\mathbb{N}
Golf	Girls	Freshman	\$0.00									
Gymnastics	Girls	Freshman	\$0.00									
Lacrosse	Girls	Freshman	\$0.00									\mathbb{N}
Rifle	Girls	Freshman	\$0.00									N
Soccer	Girls	Freshman	\$0.00									
Softball, Fast Pitch	Girls	Freshman	\$0.00									
Swimming and Diving	Girls	Freshman	\$0.00									
Tennis	Girls	Freshman	\$0.00									N
Track & Field (Indoor)	Girls	Freshman	\$0.00									
Track & Field (Outdoor)	Girls	Freshman	\$0.00									
Volleyball	Girls	Freshman	\$0.00									
Water Polo	Girls	Freshman	\$0.00									
Basketball	Girls	8th Grade	\$5,512.00	\$1,000.00	\$500.00	\$900.00		\$300.00	\$2,812.00			
Bowling	Girls	8th Grade	\$0.00									\mathbb{N}
Competitive Spirit	Girls	8th Grade	\$0.00									
Cross Country	Girls	8th Grade	\$2,650.00		\$100.00	\$100.00		\$200.00	\$2,250.00			\mathbb{N}
Field Hockey	Girls	8th Grade	\$0.00									
Golf	Girls	8th Grade	\$0.00									
Gymnastics	Girls	8th Grade	\$0.00									
Lacrosse	Girls	8th Grade	\$0.00									\mathbb{N}
Rifle	Girls	8th Grade	\$0.00									



2012 - 2013 School Year

School: Harding El Sch - 2009

Page 3 - Section 1: Financial Information

ATHLETIC EXPENDITUR	ES

			E			S	CHOOL'S ANNU	JAL EXPENDITU	RES FOR EACH	TEAM		
Team	Boys/Girls	Level	Total Annual Team Expenditures	Travel ¹	Uniforms ²	Supplies and Equipment ³	Facilities ⁴	Other		ng Staff Compe r Sport per Sea		C
									Fall	Winter	Spring	
			Totals	\$4,750.00	\$1,700.00	\$4,400.00	\$0.00	\$1,900.00	\$7,312.00	\$5,062.00	\$4,500.00	
Soccer	Girls	8th Grade	\$4,450.00	\$1,000.00	\$100.00	\$800.00		\$300.00			\$2,250.00	
Softball, Fast Pitch	Girls	8th Grade	\$0.00									N
Swimming and Diving	Girls	8th Grade	\$0.00									N
Tennis	Girls	8th Grade	\$0.00									N
Track & Field (Indoor)	Girls	8th Grade	\$0.00									N
Track & Field (Outdoor)	Girls	8th Grade	\$0.00									K
Volleyball	Girls	8th Grade	\$3,850.00	\$300.00	\$200.00	\$800.00		\$300.00		\$2,250.00		R
Water Polo	Girls	8th Grade	\$0.00									N
Basketball	Girls	7th Grade	\$0.00									N
Bowling	Girls	7th Grade	\$0.00									N
Competitive Spirit	Girls	7th Grade	\$0.00									
Cross Country	Girls	7th Grade	\$0.00									N
Field Hockey	Girls	7th Grade	\$0.00									N
Golf	Girls	7th Grade	\$0.00									N
Gymnastics	Girls	7th Grade	\$0.00									N
Lacrosse	Girls	7th Grade	\$0.00									N
Rifle	Girls	7th Grade	\$0.00									R
Soccer	Girls	7th Grade	\$0.00									N
Softball, Fast Pitch	Girls	7th Grade	\$0.00									N
Swimming and Diving	Girls	7th Grade	\$0.00									K
Tennis	Girls	7th Grade	\$0.00									R
Track & Field (Indoor)	Girls	7th Grade	\$0.00									N
Track & Field (Outdoor)	Girls	7th Grade	\$0.00									N
Volleyball	Girls	7th Grade	\$0.00									R
Water Polo	Girls	7th Grade	\$0.00									R
Enter Additional Team(s) Below:	$\overline{(1111)}$	\overline{UUU}	\overline{UUUU}	MMM	\overline{V}	VUUU	\overline{UUUU}	VIIII	VUUU	VUUU	$V \\ () \\ () \\ () \\ () \\ () \\ () \\ () \\ ($	N
			\$0.00									N
			\$0.00									N
			\$0.00									N
			\$0.00									Ň
			\$0.00									N

¹ Travel (transportation, housing furnished during travel & per diem dining allowances).


Purchase and/or Replacement of Athletic Uniforms (clothing for practice & competition).

³ Purchase and/or Replacement of Equipment and Supplies.

⁴ Expenditures for Construction, Renovation, Maintenance, Rental, Expansion and Repair of Athletic Facilities.

Note: For a facility shared by multiple teams, calculate per team cost by dividing total facility expenditures by number of teams using facility or by using the percentage of time used by each team.

⁵ Non-school funding will be reportable in 2014 (2013 - 2014 school year).



2012 - 2013 School Year

School: Harding El Sch - 2009

Page 4 - Section 1: Comments

LEA: Erie City SD - 105252602

Please Provide All Applicable Comments Below

For Best Results, Compose In A Word Processor, Copy And Paste To The Formula Bar Above, Then Press Enter. Input Is Limited To 100 Characters

Middle School that does not have participation may participate at the nearest school to their home.

Boys at any of the Middle School may participate in the district wide wrestling program at Roosevelt.

Middle School student may participate in the district wide Middle School swimming program held at Central Tech H.S.

All programs are 7th and 8th grade teams combined.

7th and 8th grade boys are permitted to participate on the 9th grade football program at the high school closest to their home.

INTERSCHOLASTIC ATHLETIC OPF 2012 - 201	PORTUNI 13 School Y		FORM 5.1			
Page 1 - Section 1:	General I	nformation			Ver s	5.1
LEA & Scho	ool Inform	ation				
LEA Name:			Erie City S	D		
LEA Address:		148 W	21st St Erie,	PA 16502		
LEA AUN:			105252602	2		
School Name:		Northwes	st PA Collegia	ate Academ	y	
School Address:		2825 Stat	e St Erie, PA	16508-1829	9	
School Number:			7515			
School En	rollment	Data				
		Grade	Boys	Girls	Total	
		7th	0	0	0	
		8th	0	0	0	
		9th	80	109	189	
		10th	80	123	203	
		11th	87	127	214	
		12th Total	73 320	124 483	197 803	
Contact	Informatio		520	+03	003	
Name of LEAs Title IX Compliance Officer:				-	_	
Telephone Number:					Extension:	
Email Address:						
Name of Individual Completing This Form:	Gregory	Holland				
Telephone Number:	814-874-0	6245			Extension:	
Email Address:	gholland	eriesd.org				
Interscholastic						
Does This School Sponsor Any Interscholastic Athletic Teams? (Yes or No)			No			
If Your Answer To The A If You Have Athletes Playing For An Otherwise, You Do Not Need To Complete Please Submit Per Ti	other School The Remaind	, Please Explain On Pa ler Of The Survey For				

	School: N	lorthwest P <i>i</i>	A Collegiate	e Academy	/ - 7515					Page 2	- Section 1	: Team Info	ormatio	on						LEA: Erie	City SD - 1	05252602				
						TEA	MM	EMBE	RSHIP														& TRAINE	RS		
Sport	oys/Girls	Level	(As Of The I	umber of Pai Day Of The Fir am Competiti	rst Scheduled		on(s) T ompete				History (YY, e.g. 1955)			otal Nun etitions Per Sea	Sched		Competi	il Num itions F Seaso	Played Pe	IMBER OF CO	ACHES PER T				IME SPENT BY R WITH EACH Trainer 3	
	Boy		Boys	Girls	TOTAL	F	w	s	Year Established ¹	Year of Demotion	Year of Elimination	Year of Reinstatement	F	w	s	Total	F۱	N	S Tota			Part Time	0.00%	0.00%	0.00%	0.00%
Baseball	Boys	Varsity			0				Lotabilistica						18	18			0				0.00%	0.00%	0.00%	0.00%
Basketball	Boys	Varsity			0									22		22			0				0.00%	0.00%	0.00%	0.00%
Bowling	Boys	Varsity			0											0			0				0.00%	0.00%	0.00%	0.00%
Cross Country	Boys	Varsity			0								9			9			0				0.00%	0.00%	0.00%	0.00%
Football	Boys	Varsity			0								10			10			0				0.00%	0.00%	0.00%	0.00%
Golf	Boys	Varsity			0								6			6			0				0.00%	0.00%	0.00%	0.00%
Lacrosse	Boys	Varsity			0											0			0				0.00%	0.00%	0.00%	0.00%
Rifle	Boys	Varsity			0											0			0				0.00%	0.00%	0.00%	0.00%
Soccer	Boys	Varsity			0								18			18			0				0.00%	0.00%	0.00%	0.00%
Swimming and Diving	Boys	Varsity			0									16		16			0				0.00%	0.00%	0.00%	0.00%
Tennis	Boys	Varsity			0											0			0				0.00%	0.00%	0.00%	0.00%
Track & Field (Indoor)	Boys	Varsity			0											0			0				0.00%	0.00%	0.00%	0.00%
Track & Field (Outdoor)	Boys	Varsity			0										14	14			0				0.00%	0.00%	0.00%	0.00%
Volleyball	Boys	Varsity			0											0			0				0.00%	0.00%	0.00%	0.00%
Water Polo	Boys	Varsity			0											0			0				0.00%	0.00%	0.00%	0.00%
Wrestling	Boys	Varsity			0									20		20			0				0.00%	0.00%	0.00%	0.00%
Baseball	Boys	Jr Varsity			0										15	15			0				0.00%	0.00%	0.00%	0.00%
Basketball	Boys	Jr Varsity			0									22		22			0				0.00%	0.00%	0.00%	0.00%
Bowling	Boys	Jr Varsity			0											0			0				0.00%	0.00%	0.00%	0.00%
Cross Country	Boys	Jr Varsity			0											0			0				0.00%	0.00%	0.00%	0.00%
Football	Boys	Jr Varsity			0									8		8			0				0.00%	0.00%	0.00%	0.00%
Golf	Boys	Jr Varsity			0											0			0				0.00%	0.00%	0.00%	0.00%
Lacrosse	Boys	Jr Varsity			0											0			0				0.00%	0.00%	0.00%	0.00%
Rifle	Boys	Jr Varsity			0											0			0				0.00%	0.00%	0.00%	0.00%
Soccer	Boys	Jr Varsity			0									12		12			0				0.00%	0.00%	0.00%	0.00%
Swimming and Diving	Boys	Jr Varsity			0											0			0				0.00%	0.00%	0.00%	0.00%
Tennis	Boys	Jr Varsity			0											0			0				0.00%	0.00%	0.00%	0.00%
Track & Field (Indoor)	Boys	Jr Varsity			0											0			0				0.00%	0.00%	0.00%	0.00%
Track & Field (Outdoor)	Boys	Jr Varsity			0											0			0				0.00%	0.00%	0.00%	0.00%
Volleyball	Boys	Jr Varsity			0											0			0				0.00%	0.00%	0.00%	0.00%
Water Polo	Boys	Jr Varsity			0											0			0				0.00%	0.00%	0.00%	0.00%
Wrestling	Boys	Jr Varsity			0									12		12			0				0.00%	0.00%	0.00%	0.00%
Baseball	Boys	Freshman			0											0			0				0.00%	0.00%	0.00%	0.00%
Basketball	Boys	Freshman			0									15		15			0				0.00%	0.00%	0.00%	0.00%
Bowling	Boys	Freshman			0											0			0				0.00%	0.00%	0.00%	0.00%
Cross Country	Boys	Freshman			0											0			0				0.00%	0.00%	0.00%	0.00%
Football	Boys	Freshman			0									8		8			0				0.00%	0.00%	0.00%	0.00%

	School: N	lorthwest P	A Collegiate	e Academy	· - 7515					Page 2	- Section 1	: Team Info	ormati	on								LEA: Erie	City SD - 1	05252602				
						TEA	AM M	EMBE	RSHIP															COACHES	S & TRAINE	RS		
Sport	Boys/Girls	Level	(As Of The	umber of Pa Day Of The Fin eam Competit	st Scheduled		son(s) T Compete				History YYY, e.g. 1955)			petitio	umber o ns Sched Season			otal Nu etitions Seas	s Playe				ACHES PER 1		ATHL	ENTAGE OF TI ETIC TRAINEF	WITH EACH	
	Boy	- T	Boys	Girls	TOTAL	F	w	s	Year Established ¹	Year of Demotion	Year of Elimination	Year of Reinstatement	F	w	s	Total	F	w	s	Total	He Full Time		Full Time	Part Time	Trainer 1 0.00%	Trainer 2 0.00%	Trainer 3 0.00%	0.00%
Golf	Boys	Freshman			0											0				0					0.00%	0.00%	0.00%	0.00%
Lacrosse	Boys	Freshman			0											0				0					0.00%	0.00%	0.00%	0.00%
Rifle	Boys	Freshman			0											0				0					0.00%	0.00%	0.00%	0.00%
Soccer	Boys	Freshman			0											0				0					0.00%	0.00%	0.00%	0.00%
Swimming and Diving	Boys	Freshman			0											0				0					0.00%	0.00%	0.00%	0.00%
Tennis	Boys	Freshman			0											0				0					0.00%	0.00%	0.00%	0.00%
Track & Field (Indoor)	Boys	Freshman			0											0				0					0.00%	0.00%	0.00%	0.00%
Track & Field (Outdoor)	Boys	Freshman			0											0				0					0.00%	0.00%	0.00%	0.00%
Volleyball	Boys	Freshman			0											0				0					0.00%	0.00%	0.00%	0.00%
Water Polo	Boys	Freshman			0											0				0					0.00%	0.00%	0.00%	0.00%
Wrestling	Boys	Freshman			0											0				0					0.00%	0.00%	0.00%	0.00%
Baseball	Boys	8th Grade			0											0				0					0.00%	0.00%	0.00%	0.00%
Basketball	Boys	8th Grade			0											0				0					0.00%	0.00%	0.00%	0.00%
Bowling	Boys	8th Grade			0											0				0					0.00%	0.00%	0.00%	0.00%
Cross Country	Boys	8th Grade			0											0				0					0.00%	0.00%	0.00%	0.00%
Football	Boys	8th Grade			0											0				0					0.00%	0.00%	0.00%	0.00%
Golf	Boys	8th Grade			0											0				0					0.00%	0.00%	0.00%	0.00%
Lacrosse	Boys	8th Grade			0											0	┝──┤			0					0.00%	0.00%	0.00%	0.00%
Rifle	Boys	8th Grade			0											0				0					0.00%	0.00%	0.00%	0.00%
Soccer	Boys	8th Grade			0											0				0					0.00%	0.00%	0.00%	0.00%
Swimming and Diving	Boys	8th Grade			0											0				0					0.00%	0.00%	0.00%	0.00%
Tennis	Boys	8th Grade			0											0				0					0.00%	0.00%	0.00%	0.00%
Track & Field (Indoor)	Boys	8th Grade			0											0				0					0.00%	0.00%	0.00%	0.00%
Track & Field (Outdoor)	Boys	8th Grade			0											0				0					0.00%	0.00%	0.00%	0.00%
Volleyball	Boys	8th Grade			0											0				0					0.00%	0.00%	0.00%	0.00%
Water Polo	Boys	8th Grade			0											0				0					0.00%	0.00%	0.00%	0.00%

	School: N	lorthwest P/	A Collegiate	e Academy	v - 7515					Page 2 ·	Section 1	: Team Info	rmatio	on						LEA: Erie	e City SD - 1	105252602				
						TEAI	M ME	MBER	SHIP													COACHE	S & TRAINE	RS		
Sport	Boys/Girls	Level	(As Of The	u mber of Pa i Day Of The Fir eam Competiti	rst Scheduled	11	n(s) Tea mpetes				History YY, e.g. 1955)			otal Numb oetitions So Per Seaso	heduled		Total Nu petitior Sea			MBER OF CO ead	DACHES PER	TEAM			IME SPENT B R WITH EACH Trainer 3	
	Boy		Boys	Girls	TOTAL	F	w	S E	Year Established ¹	Year of Demotion	Year of Elimination	Year of Reinstatement	F	w s	5 Tota	I F	w	s	Total		Full Time			0.00%	0.00%	0.00%
Wrestling	Boys	8th Grade			0										0				0				0.00%	0.00%	0.00%	0.00%
Baseball	Boys	7th Grade			0										0				0				0.00%	0.00%	0.00%	0.00%
Basketball	Boys	7th Grade			0										0				0				0.00%	0.00%	0.00%	0.00%
Bowling	Boys	7th Grade			0										0				0				0.00%	0.00%	0.00%	0.00%
Cross Country	Boys	7th Grade			0										0				0				0.00%	0.00%	0.00%	0.00%
Football	Boys	7th Grade			0										0				0				0.00%	0.00%	0.00%	0.00%
Golf	Boys	7th Grade			0										0				0				0.00%	0.00%	0.00%	0.00%
Lacrosse	Boys	7th Grade			0										0				0							
	Boys	7th Grade			0										0				0				0.00%	0.00%	0.00%	0.00%
Rifle	Boys	7th Grade			0										0				0				0.00%	0.00%	0.00%	0.00%
Soccer	Boys	7th Grade			0										0				0				0.00%	0.00%	0.00%	0.00%
Swimming and Diving	-				-											_							0.00%	0.00%	0.00%	0.00%
Tennis	Boys	7th Grade			0										0				0				0.00%	0.00%	0.00%	0.00%
Track & Field (Indoor)	Boys	7th Grade			0										0				0				0.00%	0.00%	0.00%	0.00%
Track & Field (Outdoor)	Boys	7th Grade			0										0	_			0				0.00%	0.00%	0.00%	0.00%
Volleyball	Boys	7th Grade			0										0				0				0.00%	0.00%	0.00%	0.00%
Water Polo	Boys	7th Grade			0										0				0				0.00%	0.00%	0.00%	0.00%
Wrestling	Boys	7th Grade			0										0				0				0.00%	0.00%	0.00%	0.00%
Basketball	Girls	Varsity			0									22	22				0				0.00%	0.00%	0.00%	0.00%
Bowling	Girls	Varsity			0									11	11	_			0				0.00%	0.00%	0.00%	0.00%
Competitive Spirit	Girls	Varsity			0										0				0				0.00%	0.00%	0.00%	0.00%
Cross Country	Girls	Varsity			0	╢──┼							9		9				0				0.00%	0.00%	0.00%	0.00%
Field Hockey	Girls	Varsity			0	╟──┼									0				0				0.00%	0.00%	0.00%	0.00%
Golf Gymnastics	Girls Girls	Varsity Varsity			0	╢──┼									0				0				0.00%	0.00%	0.00%	0.00%
Lacrosse	Girls	Varsity			0	╢──┼									0				0				0.00%	0.00%	0.00%	0.00%
Rifle	Girls	Varsity			0										0				0				0.00%	0.00%	0.00%	0.00%
Soccer	Girls	Varsity			0								18		18				0				0.00%	0.00%	0.00%	0.00%
Softball, Fast Pitch	Girls	Varsity			0								16		16				0				0.00%	0.00%	0.00%	0.00%
Swimming and Diving	Girls	, Varsity			0									16	16				0			1	0.00%	0.00%	0.00%	0.00%
Tennis	Girls	Varsity			0								14		14				0				0.00%	0.00%	0.00%	0.00%
Track & Field (Indoor)	Girls	Varsity			0										0				0				0.00%	0.00%	0.00%	0.00%

	School: Northwest PA Collegiate Academy - 7515 Page 2 - Section 1: Team Information														LEA: Erie City SD - 105252602											
																	& TRAINE	RS								
Sport	rs/Girls	Level	(As Of The I	Imber of Par Day Of The Firs am Competitio	st Scheduled		i(s) Team ipetes			History (YY, e.g. 1955)		Compe	tal Numb etitions So Per Seaso	chedule			imber of is Played son	Per	NUM		ACHES PER T	'EAM stant			ME SPENT BY R WITH EACH Trainer 3	
	Boys/		Boys	Girls	TOTAL	F	w s	Year Established ¹	Year of Demotion	Year of Elimination	Year of Reinstatement	F	w	5 Tot	al F	w	s T	Total	Full Time			Part Time	0.00%	0.00%	0.00%	0.00%
Track & Field (Outdoor)	Girls	Varsity			0								1	4 14				0					0.00%	0.00%	0.00%	0.00%
Volleyball	Girls	Varsity			0							20		20				0					0.00%	0.00%	0.00%	0.00%
Water Polo	Girls	Varsity			0									0				0					0.00%	0.00%	0.00%	0.00%
Basketball	Girls	Jr Varsity			0								22	22				0					0.00%	0.00%	0.00%	0.00%
Bowling	Girls	Jr Varsity			0									0				0					0.00%	0.00%	0.00%	0.00%
Competitive Spirit	Girls	Jr Varsity			0									0				0					0.00%	0.00%	0.00%	0.00%
Cross Country	Girls	Jr Varsity			0									0				0					0.00%	0.00%	0.00%	0.00%
Field Hockey	Girls	Jr Varsity			0									0				0					0.00%	0.00%	0.00%	0.00%
Golf	Girls Girls	Jr Varsity Jr Varsity			0									0				0					0.00%	0.00%	0.00%	0.00%
Gymnastics Lacrosse	Girls	Jr Varsity Jr Varsity			0									0				0					0.00%	0.00% 0.00%	0.00%	0.00%
Rifle	Girls	Jr Varsity			0									0				0					0.00%	0.00%	0.00%	0.00%
Soccer	Girls	Jr Varsity			0							14		14				0					0.00%	0.00%	0.00%	0.00%
Softball, Fast Pitch	Girls	Jr Varsity			0								1	2 12	_			0					0.00%	0.00%	0.00%	0.00%
Swimming and Diving	Girls	Jr Varsity			0									0				0					0.00%	0.00%	0.00%	0.00%
Tennis	Girls	, Jr Varsity			0									0				0					0.00%	0.00%	0.00%	0.00%
Track & Field (Indoor)	Girls	Jr Varsity			0									0				0					0.00%	0.00%	0.00%	0.00%
Track & Field (Outdoor)	Girls	Jr Varsity			0									0				0					0.00%	0.00%	0.00%	0.00%
Volleyball	Girls	Jr Varsity			0							18		18				0					0.00%	0.00%	0.00%	0.00%
Water Polo	Girls	Jr Varsity			0									0				0					0.00%	0.00%	0.00%	0.00%
Basketball	Girls	Freshman			0									0				0					0.00%	0.00%	0.00%	0.00%
Bowling	Girls	Freshman			0									0				0					0.00%	0.00%	0.00%	0.00%
Competitive Spirit	Girls	Freshman			0			_						0				0					0.00%	0.00%	0.00%	0.00%
Cross Country	Girls	Freshman			0									0				0					0.00%	0.00%	0.00%	0.00%
Field Hockey	Girls	Freshman			0									0				0					0.00%	0.00%	0.00%	0.00%
Golf	Girls	Freshman			0			_						0				0					0.00%	0.00%	0.00%	0.00%
Gymnastics	Girls	Freshman			0									0				0					0.00%	0.00%	0.00%	0.00%
Lacrosse	Girls	Freshman			0									0				0					0.00%	0.00%	0.00%	0.00%
Rifle	Girls	Freshman			0									0				0					0.00%	0.00%	0.00%	0.00%
Soccer	Girls	Freshman			0									0				0					0.00%	0.00%	0.00%	0.00%
Softball, Fast Pitch	Girls	Freshman			0									0				0					0.00%	0.00%	0.00%	0.00%
Swimming and Diving	Girls	Freshman			0			_						0				0					0.00%	0.00%	0.00%	0.00%
Tennis	Girls	Freshman			0									0				0					0.00%	0.00%	0.00%	0.00%

	School: Northwest PA Collegiate Academy - 7515 Page 2 - Section 1: Team Information													LEA: Erie City SD - 105252602													
																COACHES	S & TRAINE	RS									
Sport	Boys/Girls	Level	(As Of The	u mber of Par Day Of The Fir am Competiti	st Scheduled		on(s) Te ompete				History (YY, e.g. 1955)			otal Nun petitions Per Sea	Schedule	d Co	Total N ompetitio Se					ACHES PER 1		ATHL	ENTAGE OF TI ETIC TRAINEF	R WITH EACH	TEAM
	Boy	L L	Boys	Girls	TOTAL	F	w	s	Year Established ¹	Year of Demotion	Year of Elimination	Year of Reinstatement	F	w	S Tot	al	F W	s	Total		ead Part Time	Full Time	istant Part Time	Trainer 1 0.00%	Trainer 2 0.00%	Trainer 3 0.00%	Trainer 4 0.00%
Track & Field (Indoor)	Girls	Freshman			0										C				0					0.00%	0.00%	0.00%	0.00%
Track & Field (Outdoor)	Girls	Freshman			0										C				0					0.00%	0.00%	0.00%	0.00%
Volleyball	Girls	Freshman			0										C				0					0.00%	0.00%	0.00%	0.00%
Water Polo	Girls	Freshman			0										C				0					0.00%	0.00%	0.00%	0.00%
Basketball	Girls	8th Grade			0										C				0					0.00%	0.00%	0.00%	0.00%
Bowling	Girls	8th Grade			0										C				0					0.00%	0.00%	0.00%	0.00%
Competitive Spirit	Girls	8th Grade			0										C				0					0.00%	0.00%	0.00%	0.00%
Cross Country	Girls	8th Grade			0										C				0					0.00%	0.00%	0.00%	0.00%
Field Hockey	Girls	8th Grade			0										C				0					0.00%	0.00%	0.00%	0.00%
Golf	Girls	8th Grade			0										C				0					0.00%	0.00%	0.00%	0.00%
Gymnastics	Girls	8th Grade			0										C				0					0.00%	0.00%	0.00%	0.00%
Lacrosse	Girls	8th Grade			0										C				0					0.00%	0.00%	0.00%	0.00%
Rifle	Girls	8th Grade			0										C				0					0.00%	0.00%	0.00%	0.00%
Soccer	Girls	8th Grade			0										C				0					0.00%	0.00%	0.00%	0.00%
Softball, Fast Pitch	Girls	8th Grade			0										C				0					0.00%	0.00%	0.00%	0.00%
Swimming and Diving	Girls	8th Grade			0										C				0					0.00%	0.00%	0.00%	0.00%
Tennis	Girls	8th Grade			0										C				0					0.00%	0.00%	0.00%	0.00%
Track & Field (Indoor)	Girls	8th Grade			0										C				0					0.00%	0.00%	0.00%	0.00%
Track & Field (Outdoor)	Girls	8th Grade			0										C				0					0.00%	0.00%	0.00%	0.00%
Volleyball	Girls	8th Grade			0										C				0					0.00%	0.00%	0.00%	0.00%
Water Polo	Girls	8th Grade			0										C				0					0.00%	0.00%	0.00%	0.00%
Basketball	Girls	7th Grade			0										C	_			0					0.00%	0.00%	0.00%	0.00%
Bowling	Girls	7th Grade			0										C				0					0.00%	0.00%	0.00%	0.00%
Competitive Spirit	Girls	7th Grade			0										C				0					0.00%	0.00%	0.00%	0.00%
Cross Country	Girls	7th Grade			0										C				0					0.00%	0.00%	0.00%	0.00%
Field Hockey	Girls	7th Grade			0										C				0					0.00%	0.00%	0.00%	0.00%

2012 - 2013 School Year


	School: Northwest PA Collegiate Academy - 7515 Page 2 - Section 1: Team Information															LEA: Erie	City SD - 1	.05252602									
	TEAM MEMBERSHIP																COACHES	& TRAINE	RS								
Sport	s/Girls	Level	(As Of The	umber of Part Day Of The Firs eam Competitic	t Scheduled		on(s) Te ompete				History YY, e.g. 1955)			otal Nun petitions Per Sea	Scheduled	d Co	ompetiti	Number ons Play eason	r of yed Per	NUM		ACHES PER 1	ream stant		ENTAGE OF TI ETIC TRAINEF Trainer 2		
	Boys/		Boys	Girls	TOTAL	F	w	s	Year Established ¹	Year of Demotion	Year of Elimination	Year of Reinstatement	F	w	S Tota	al F	F W	S	Total		Part Time		Part Time	0.00%	0.00%	0.00%	0.00%
Golf	Girls	7th Grade			0										0				0					0.00%	0.00%	0.00%	0.00%
Gymnastics	Girls	7th Grade			0										0				0					0.00%	0.00%	0.00%	0.00%
Lacrosse	Girls	7th Grade			0										0				0					0.00%	0.00%	0.00%	0.00%
Rifle	Girls	7th Grade			0										0				0					0.00%	0.00%	0.00%	0.00%
Soccer	Girls	7th Grade			0										0				0					0.00%	0.00%	0.00%	0.00%
Softball, Fast Pitch	Girls	7th Grade			0										0				0					0.00%	0.00%	0.00%	0.00%
Swimming and Diving	Girls	7th Grade			0										0				0					0.00%	0.00%	0.00%	0.00%
Tennis	Girls	7th Grade			0										0				0					0.00%	0.00%	0.00%	0.00%
Track & Field (Indoor)	Girls	7th Grade			0										0				0					0.00%	0.00%	0.00%	0.00%
Track & Field (Outdoor)	Girls	7th Grade			0										0				0					0.00%	0.00%	0.00%	0.00%
Volleyball	Girls	7th Grade			0										0				0					0.00%	0.00%	0.00%	0.00%
Water Polo	Girls	7th Grade			0										0				0					0.00%	0.00%	0.00%	0.00%
Enter Additional Team(s) Below:	\overline{UU}	$\overline{\prime\prime\prime\prime}$	$\overline{}$													717	<u>M</u>	\overline{M}		$\overline{(11)}$	$\overline{\overline{(1)}}$	()))	$\overline{}$				
					0										0		-		0					0.00%	0.00% 0.00%	0.00% 0.00%	0.00%
					0										0				0					0.00%	0.00%	0.00%	0.00%
					0										0				0					0.00%	0.00%	0.00%	0.00%
¹ For initial submission and for interscho	II plastic athletic	teams that we	ere newly est	tablished.	0										U				0					0.00%	0.00%	0.00%	0.00%

Athletic Disclosure Form

2012 - 2013 School Year

School: Nor	rthwest PA Collegi	ate Academy - 7515
-------------	--------------------	--------------------

							ATHLETI	C EXPENDIT	URES			
			F			S	CHOOL'S ANNU	AL EXPENDITUR	RES FOR EACH T	EAM		
Team	Boys/Girls	Level	Total Annual Team Expenditures	Travel ¹	Uniforms ²	Supplies and Equipment ³	Facilities ⁴	Other		g Staff Compe Sport per Seas		Coi
									Fall	Winter	Spring	
			Totals	\$0.00	\$0.00	\$0.00	\$0.00	\$0.00	\$0.00	\$0.00	\$0.00	
Baseball	Boys	Varsity	\$0.00									-
Basketball Bowling	Boys Boys	Varsity Varsity	\$0.00									-
Cross Country	Boys	Varsity	\$0.00 \$0.00									-_`
Football	Boys	Varsity	\$0.00									+
Golf	Boys	Varsity	\$0.00									-\
Lacrosse	Boys	Varsity	\$0.00									-//
Rifle	Boys	Varsity	\$0.00									
Soccer	Boys	Varsity	\$0.00									
Swimming and Diving	Boys	Varsity	\$0.00									
Tennis	Boys	Varsity	\$0.00									
Track & Field (Indoor)	Boys	Varsity	\$0.00									Ň
Track & Field (Outdoor)	Boys	Varsity	\$0.00									\mathbb{N}
Volleyball	Boys	, Varsity	\$0.00									
Water Polo	Boys	, Varsity	\$0.00									\mathbb{N}
Wrestling	Boys	, Varsity	\$0.00									-[
Baseball	Boys	Jr Varsity	\$0.00									\mathbb{N}
Basketball	Boys	Jr Varsity	\$0.00									
Bowling	Boys	Jr Varsity	\$0.00									
Cross Country	Boys	Jr Varsity	\$0.00									1//
Football	Boys	Jr Varsity	\$0.00									
Golf	Boys	Jr Varsity	\$0.00									\mathbb{N}
Lacrosse	Boys	Jr Varsity	\$0.00									N
Rifle	Boys	Jr Varsity	\$0.00									
Soccer	Boys	Jr Varsity	\$0.00									\mathbb{N}
Swimming and Diving	Boys	Jr Varsity	\$0.00									\mathbb{N}
Tennis	Boys	Jr Varsity	\$0.00									\mathbb{N}
Track & Field (Indoor)	Boys	Jr Varsity	\$0.00									
Track & Field (Outdoor)	Boys	Jr Varsity	\$0.00									N
Volleyball	Boys	Jr Varsity	\$0.00									\mathbb{N}
Water Polo	Boys	Jr Varsity	\$0.00									
Wrestling	Boys	Jr Varsity	\$0.00									\mathbb{N}
Baseball	Boys	Freshman	\$0.00									
Basketball	Boys	Freshman	\$0.00									
Bowling	Boys	Freshman	\$0.00									
Cross Country	Boys	Freshman	\$0.00									
Football	Boys	Freshman	\$0.00									
Golf	Boys	Freshman	\$0.00									λ
Lacrosse	Boys	Freshman	\$0.00									\mathbb{N}
Rifle	Boys	Freshman	\$0.00									-\`
Soccer	Boys	Freshman	\$0.00									
Swimming and Diving	Boys	Freshman	\$0.00									
Tennis	Boys	Freshman	\$0.00									<u>\</u>
Track & Field (Indoor)	Boys	Freshman	\$0.00									<u>_\`</u>
Track & Field (Outdoor)	Boys	Freshman	\$0.00									
Volleyball	Boys	Freshman	\$0.00								L	




2012 - 2013 School Year

School: Northwest PA Collegiate Academy - 7515

Page 3 - Section 1: Financial Information

ATHLETIC EXPENDITURES

		n – – – – – – – – – – – – – – – – – – –		1					UNES			
			ε			S	CHOOL'S ANNU	AL EXPENDITUR	RES FOR EACH T	EAM		
Team	Boys/Girls	Level	Total Annual Team Expenditures	Travel ¹	Uniforms ²	Supplies and Equipment ³	Facilities ⁴	Other		ig Staff Compe Sport per Seas		Co
									Fall	Winter	Spring	
			Totals	\$0.00	\$0.00	\$0.00	\$0.00	\$0.00	\$0.00	\$0.00	\$0.00	
Water Polo	Boys	Freshman	\$0.00									
Wrestling	Boys	Freshman	\$0.00									-
Baseball	Boys	8th Grade	\$0.00									\mathbb{R}
Basketball	Boys	8th Grade	\$0.00									-
Bowling	Boys	8th Grade 8th Grade	\$0.00									-N
Cross Country Football	Boys	8th Grade	\$0.00									-1
Golf	Boys Boys	8th Grade	\$0.00 \$0.00									+
Lacrosse	Boys	8th Grade	\$0.00									N
Rifle	Boys	8th Grade	\$0.00									$-\infty$
Soccer	Boys	8th Grade	\$0.00									k
Swimming and Diving	Boys	8th Grade	\$0.00									┺
Tennis	Boys	8th Grade	\$0.00									N
Track & Field (Indoor)	Boys	8th Grade	\$0.00									┺
Track & Field (Outdoor)	Boys	8th Grade	\$0.00									N
Volleyball	Boys	8th Grade	\$0.00									K
Water Polo	Boys	8th Grade	\$0.00									N
Wrestling	Boys	8th Grade	\$0.00									N
Baseball	Boys	7th Grade	\$0.00									N
Basketball	Boys	7th Grade	\$0.00									R
Bowling	Boys	7th Grade	\$0.00									N
Cross Country	Boys	7th Grade	\$0.00									N
Football	Boys	7th Grade	\$0.00									K
Golf	Boys	7th Grade	\$0.00									R
Lacrosse	Boys	7th Grade	\$0.00									T
Rifle	Boys	7th Grade	\$0.00									N
Soccer	Boys	7th Grade	\$0.00									N
Swimming and Diving	Boys	7th Grade	\$0.00									
Tennis	Boys	7th Grade	\$0.00									N
Track & Field (Indoor)	Boys	7th Grade	\$0.00									N
Track & Field (Outdoor)	Boys	7th Grade	\$0.00									K
Volleyball	Boys	7th Grade	\$0.00									_\
Water Polo	Boys	7th Grade	\$0.00									\mathbb{A}
Wrestling	Boys	7th Grade	\$0.00								L	×
Basketball	Girls	Varsity	\$0.00									\mathbb{N}
Bowling	Girls	Varsity	\$0.00									-1
Competitive Spirit	Girls	Varsity	\$0.00									\mathbb{R}
Cross Country	Girls	Varsity	\$0.00									-
Field Hockey	Girls	Varsity	\$0.00									-
Golf	Girls	Varsity	\$0.00									-[
Gymnastics	Girls	Varsity	\$0.00									h
Lacrosse	Girls	Varsity Varsity	\$0.00									-
Rifle	Girls Girls	Varsity Varsity	\$0.00									-
Soccer		Varsity	\$0.00									-
Softball, Fast Pitch Swimming and Diving	Girls Girls	Varsity Varsity	\$0.00									\uparrow
Tennis	Girls	Varsity	\$0.00 \$0.00									-
Tennis	GIIIS	vaisity	ŞU.UU								L	<u> </u>



2012 - 2013 School Year

School: Northwest PA Collegiate Academy - 7515

Page 3 - Section 1: Financial Information

ATHLETIC EXPENDITURES

				1			AINLEI	IC EXPENDIT	UNES			
			ε			S	CHOOL'S ANNU	JAL EXPENDITU	RES FOR EACH T	EAM		
Team	Boys/Girls	Level	Total Annual Team Expenditures	Travel ¹	Uniforms ²	Supplies and Equipment ³	Facilities ⁴	Other		ng Staff Comper Sport per Seas		C
									Fall	Winter	Spring	
			Totals	\$0.00	\$0.00	\$0.00	\$0.00	\$0.00	\$0.00	\$0.00	\$0.00	
Track & Field (Indoor)	Girls	Varsity	\$0.00									
Track & Field (Outdoor)	Girls	Varsity	\$0.00									
Volleyball	Girls	Varsity	\$0.00									-
Water Polo	Girls	Varsity	\$0.00									\mathbb{N}
Basketball	Girls	Jr Varsity	\$0.00									<u> </u>
Bowling	Girls	Jr Varsity	\$0.00									-
Competitive Spirit	Girls	Jr Varsity	\$0.00									-
Cross Country	Girls	Jr Varsity	\$0.00									-N
Field Hockey	Girls	Jr Varsity	\$0.00									-[
Golf	Girls	Jr Varsity	\$0.00									-
Gymnastics	Girls	Jr Varsity	\$0.00									-
Lacrosse	Girls	Jr Varsity	\$0.00									-
Rifle	Girls	Jr Varsity	\$0.00									-
Soccer	Girls	Jr Varsity	\$0.00									-N
Softball, Fast Pitch	Girls Girls	Jr Varsity	\$0.00									-N
Swimming and Diving Tennis	Girls	Jr Varsity	\$0.00									$-\!$
Track & Field (Indoor)	Girls	Jr Varsity Jr Varsity	\$0.00									-
Track & Field (Outdoor)	Girls	Jr Varsity	\$0.00									-
Volleyball	Girls	Jr Varsity	\$0.00 \$0.00									-N
Water Polo	Girls	Jr Varsity	\$0.00 \$0.00									-1
Basketball	Girls	Freshman	\$0.00 \$0.00									-
Bowling	Girls	Freshman	\$0.00									-
Competitive Spirit	Girls	Freshman	\$0.00									-N
Cross Country	Girls	Freshman	\$0.00									t
Field Hockey	Girls	Freshman	\$0.00									N
Golf	Girls	Freshman	\$0.00									h
Gymnastics	Girls	Freshman	\$0.00									N
Lacrosse	Girls	Freshman	\$0.00									k
Rifle	Girls	Freshman	\$0.00									N
Soccer	Girls	Freshman	\$0.00									N
Softball, Fast Pitch	Girls	Freshman	\$0.00									
Swimming and Diving	Girls	Freshman	\$0.00									Ż
Tennis	Girls	Freshman	\$0.00									N
Track & Field (Indoor)	Girls	Freshman	\$0.00									N
Track & Field (Outdoor)	Girls	Freshman	\$0.00									N
Volleyball	Girls	Freshman	\$0.00									N
Water Polo	Girls	Freshman	\$0.00									N
Basketball	Girls	8th Grade	\$0.00									N
Bowling	Girls	8th Grade	\$0.00									N
Competitive Spirit	Girls	8th Grade	\$0.00									
Cross Country	Girls	8th Grade	\$0.00									N
Field Hockey	Girls	8th Grade	\$0.00									N
Golf	Girls	8th Grade	\$0.00									N
Gymnastics	Girls	8th Grade	\$0.00									
Lacrosse	Girls	8th Grade	\$0.00									N
Rifle	Girls	8th Grade	\$0.00									N
				· · · · · · · · · · · · · · · · · · ·								



2012 - 2013 School Year

School: Northwest PA Collegiate Academy - 7515

Page 3 - Section 1: Financial Information

.ETIC E	YDENI	יודום	DEC.
-L I IV L	.AF LINI		\LJ

			ATHLETIC EXPENDITURES									
			E			S	CHOOL'S ANNU	JAL EXPENDITU	IRES FOR EACH	TEAM		
Team	Boys/Girls	Level	Total Annual Team Expenditures	Travel ¹	Uniforms ²	Supplies and Equipment ³	Facilities ⁴	Other		ng Staff Compe r Sport per Sea		6
									Fall	Winter	Spring	Т
			Totals	\$0.00	\$0.00	\$0.00	\$0.00	\$0.00	\$0.00	\$0.00	\$0.00	
Soccer	Girls	8th Grade	\$0.00									K
Softball, Fast Pitch	Girls	8th Grade	\$0.00									ľ
Swimming and Diving	Girls	8th Grade	\$0.00									ŀ
Tennis	Girls	8th Grade	\$0.00									K
Track & Field (Indoor)	Girls	8th Grade	\$0.00									ľ
Track & Field (Outdoor)	Girls	8th Grade	\$0.00									ľ
Volleyball	Girls	8th Grade	\$0.00									k
Water Polo	Girls	8th Grade	\$0.00									Ţ
Basketball	Girls	7th Grade	\$0.00									ľ
Bowling	Girls	7th Grade	\$0.00									K
Competitive Spirit	Girls	7th Grade	\$0.00									R
Cross Country	Girls	7th Grade	\$0.00									ľ
Field Hockey	Girls	7th Grade	\$0.00									ŀ
Golf	Girls	7th Grade	\$0.00									R
Gymnastics	Girls	7th Grade	\$0.00									T
Lacrosse	Girls	7th Grade	\$0.00									ľ
Rifle	Girls	7th Grade	\$0.00									ŀ
Soccer	Girls	7th Grade	\$0.00									Ţ
Softball, Fast Pitch	Girls	7th Grade	\$0.00									Ì
Swimming and Diving	Girls	7th Grade	\$0.00									ľ
Tennis	Girls	7th Grade	\$0.00									K
Track & Field (Indoor)	Girls	7th Grade	\$0.00									ħ
Track & Field (Outdoor)	Girls	7th Grade	\$0.00									ŀ
Volleyball	Girls	7th Grade	\$0.00									ľ
Water Polo	Girls	7th Grade	\$0.00									T
Enter Additional Team(s) Below:	11111			\overline{UUU}	11111	MIII	MIIII	MIII	VIIII	MIII	11111	1
			\$0.00									Ŗ
			\$0.00									Ţ
			\$0.00									1
			\$0.00									ŀ
			\$0.00									Ţ

¹ Travel (transportation, housing furnished during travel & per diem dining allowances).


Purchase and/or Replacement of Athletic Uniforms (clothing for practice & competition).

³ Purchase and/or Replacement of Equipment and Supplies.

⁴ Expenditures for Construction, Renovation, Maintenance, Rental, Expansion and Repair of Athletic Facilities.

Note: For a facility shared by multiple teams, calculate per team cost by dividing total facility expenditures by number of teams using facility or by using the percentage of time used by each team.

⁵ Non-school funding will be reportable in 2014 (2013 - 2014 school year).



	CHOLASTIC ATHLETIC OPPORTUNITIES DISCLOSURE FORM 5.1 2012 - 2013 School Year	
School: Northwest PA Collegiate Academy - 7515	Page 4 - Section 1: Comments	LEA: Erie City SD - 105252602
	Please Provide All Applicable Comments Below	
For Best Results, o	Compose In A Word Processor, Copy And Paste To The Formula Bar Above, Then Press En Input Is Limited To 100 Characters	ter.

INTERSCHOLASTIC ATHLETIC OPP 2012 - 201	PORTUNI 13 School Y		E FORM 5.1									
Page 1 - Section 1:	General I	nformation			Ver 5.	.1						
LEA & Scho	ool Inform	ation										
LEA Name:			Erie City S	D								
LEA Address:		148 W	21st St Erie,	PA 16502								
LEA AUN:			105252602	2								
School Name:		:	Strong Vincen	t HS								
School Address:		1330 W 8	th St Erie, PA	16502-101	7							
School Number:			2027									
School En	rollment	Data										
		Grade	Boys	Girls	Total							
		7th	0	0	0							
		8th	0	0	0							
		9th	102	95	197							
		10th	101	89	190							
		11th	48	72	120							
12th 117 95 212 Total 368 351 719												
Name of LEAs Title IX Compliance Officer:	mormati	011	_									
Telephone Number:					Extension:							
Email Address:					Extension.							
Name of Individual Completing This Form:	Gregory	Holland										
Telephone Number:	814-874-0				Extension:							
Email Address:		Periesd.org										
Interscholastic												
Does This School Sponsor Any Interscholastic Athletic Teams? (Yes or No)		JISUISIIIP	Yes									
If Your Answer To The A If You Have Athletes Playing For An Otherwise, You Do Not Need To Complete Please Submit Per T	other School The Remaind	, Please Explain On P ler Of The Survey For										

	School: St	rong Vincer	nt HS - 202	7						Page 2	Section 1:	: Team Info	rmatio	on							LEA: Erie	City SD - 1	05252602				
	Total Number of Participants (As Of The Day Of The First Scheduled (As Of The Day Of The First Scheduled Competes Team History (Format =YYYY, e.g. 1955) Total Competition																						COACHES	& TRAINE	RS		
Sport	s/Girls	Level	(As Of The	Day Of The Fir	st Scheduled						-			otal Nun etitions Per Sea	Schedu		Competitio	lumber ons Playe ason			ABER OF COA			ATHL	ETIC TRAINEI	ME SPENT BY WITH EACH	TEAM
	Boys/	Ľ	Boys	Girls	TOTAL	F	w	s	Year Established ¹	Year of Demotion	Year of Elimination	Year of Reinstatement	F	w	S T	otal	F W	s	Total	He Full Time		Assi: Full Time	stant Part Time	Trainer 1 100.00%	Trainer 2 0.00%	Trainer 3 0.00%	Trainer 4 0.00%
Baseball	Boys	Varsity	22		22			Yes	Latablianeu	Demotion		Remotatement			18	18		16	16	1		1		10.00%	0.00%	0.00%	0.00%
Basketball	Boys	Varsity	16		16		Yes							22		22	22		22	1		1		10.00%	0.00%	0.00%	0.00%
Bowling	Boys	Varsity			0											0			0					0.00%	0.00%	0.00%	0.00%
Cross Country	Boys	Varsity	9		9	Yes							9			9	9		9	1				2.00%	0.00%	0.00%	0.00%
Football	Boys	Varsity	44		44	Yes							10			10	10		10	1		3		20.00%	0.00%	0.00%	0.00%
Golf	Boys	Varsity	7		7	Yes							6			6	6		6	1				0.00%	0.00%	0.00%	0.00%
Lacrosse	Boys	Varsity			0											0			0					0.00%	0.00%	0.00%	0.00%
Rifle	Boys	Varsity			0											0			0					0.00%	0.00%	0.00%	0.00%
Soccer	Boys	Varsity	15		15	Yes			1985				18			18	18		18	1		1		5.00%	0.00%	0.00%	0.00%
Swimming and Diving	Boys	Varsity	7		7		Yes							12		12	12		12	1				2.00%	0.00%	0.00%	0.00%
Tennis	Boys	Varsity			0											0			0					2.00%	0.00%	0.00%	0.00%
Track & Field (Indoor)	Boys	Varsity			0											0			0					0.00%	0.00%	0.00%	0.00%
Track & Field (Outdoor)	Boys	Varsity	17		17			Yes							12	12		12	12	1		1		5.00%	0.00%	0.00%	0.00%
Volleyball	Boys	Varsity			0											0			0					0.00%	0.00%	0.00%	0.00%
Water Polo	Boys	Varsity			0											0			0					0.00%	0.00%	0.00%	0.00%
Wrestling	Boys	Varsity	12		12		Yes							18		18	18	-	18	1		1		10.00%	0.00%	0.00%	0.00%
Baseball	Boys	Jr Varsity	11		11			Yes								15		15	15	1				0.00%	0.00%	0.00%	0.00%
Basketball	Boys	Jr Varsity	12		12		Yes							22		22	22		22	1				0.00%	0.00%	0.00%	0.00%
Bowling	Boys	Jr Varsity			0											0			0					0.00%	0.00%	0.00%	0.00%
Cross Country	Boys	Jr Varsity			0											0			0					0.00%	0.00%	0.00%	0.00%
Football	Boys	Jr Varsity	15		15	Yes								8		8	8		8	1		1		0.00%	0.00%	0.00%	0.00%
Golf	Boys	Jr Varsity			0											0			0					0.00%	0.00%	0.00%	0.00%
Lacrosse	Boys	Jr Varsity			0	-									_	0			0					0.00%	0.00%	0.00%	0.00%
Rifle	Boys	Jr Varsity			0											0			0					0.00%	0.00%	0.00%	0.00%
Soccer	Boys	Jr Varsity	14		14	Yes								12		12	12		12	1				0.00%	0.00%	0.00%	0.00%
Swimming and Diving	Boys	Jr Varsity			0											0			0					0.00%	0.00%	0.00%	0.00%
Tennis	Boys	Jr Varsity			0											0			0					0.00%	0.00%	0.00%	0.00%
Track & Field (Indoor)	Boys	Jr Varsity			0											0			0					0.00%	0.00%	0.00%	0.00%
Track & Field (Outdoor)	Boys	Jr Varsity			0											0			0					0.00%	0.00%	0.00%	0.00%
Volleyball Water Polo	Boys	Jr Varsity			0											0			0					0.00%	0.00%	0.00%	0.00%
Water Polo Wrostling	Boys	Jr Varsity			0											0			0	1				0.00%	0.00%	0.00%	0.00%
Wrestling	Boys	Jr Varsity														0			Ū					0.00%	0.00%	0.00%	0.00%
Baseball	Boys	Freshman			0											0			0					0.00%	0.00%	0.00%	0.00%
Basketball	Boys	Freshman	11		11		Yes							15		15	15		15	1				0.00%	0.00%	0.00%	0.00%
Bowling	Boys	Freshman			0											0			0					0.00%	0.00%	0.00%	0.00%
Cross Country	Boys	Freshman			0											0			0					0.00%	0.00%	0.00%	0.00%
Football	Boys	Freshman	16		16	Yes							8			8	8		8					0.00%	0.00%	0.00%	0.00%

	Matrix Matrix <th></th> <th></th> <th></th> <th></th> <th></th> <th></th> <th></th> <th>LEA: Frie</th> <th>Citv SD - 1</th> <th>105252602</th> <th></th> <th></th> <th></th> <th></th>																					LEA: Frie	Citv SD - 1	105252602				
						TE	AM M	EMBE																	S & TRAINE	RS		
Sport	s/Girls	evel	(As Of The	e Day Of The Fir	st Scheduled	Sea	son(s) T	eam						petition	umber o ns Scheo eason			otal Nui etitions Seas	8 Playe				ACHES PER	TEAM	PERCI	ENTAGE OF T ETIC TRAINE	R WITH EACH	TEAM
	Boy	Ľ	Boys	Girls	TOTAL	F	w	s				Year of Reinstatement	F	w	s	Total	F	w	s	Total	He Full Time			istant Part Time	Trainer 1 100.00%	Trainer 2 0.00%	Trainer 3 0.00%	Trainer 4 0.00%
Golf	Boys	Freshman			0				Lotabilonea							0				0					0.00%	0.00%	0.00%	0.00%
Lacrosse	Boys	Freshman			0											0				0					0.00%	0.00%	0.00%	0.00%
Rifle	Boys	Freshman			0											0				0					0.00%	0.00%	0.00%	0.00%
Soccer	Boys	Freshman			0											0				0					0.00%	0.00%	0.00%	0.00%
Swimming and Diving	Boys	Freshman			0											0				0					0.00%	0.00%	0.00%	0.00%
Tennis	Boys	Freshman			0											0				0					0.00%	0.00%	0.00%	0.00%
Track & Field (Indoor)	Boys	Freshman			0											0				0					0.00%	0.00%	0.00%	0.00%
Track & Field (Outdoor)	Boys	Freshman			0											0				0					0.00%	0.00%	0.00%	0.00%
Volleyball	Boys	Freshman			0											0				0					0.00%	0.00%	0.00%	0.00%
Water Polo	Boys	Freshman			0											0				0					0.00%	0.00%	0.00%	0.00%
Wrestling	Boys	Freshman			0											0				0					0.00%	0.00%	0.00%	0.00%
Baseball	Boys	8th Grade			0											0				0					0.00%	0.00%	0.00%	0.00%
Basketball	Boys	8th Grade			0											0				0					0.00%	0.00%	0.00%	0.00%
Bowling	Boys	8th Grade			0											0				0					0.00%	0.00%	0.00%	0.00%
Cross Country	Boys	8th Grade			0											0				0					0.00%	0.00%	0.00%	0.00%
Football	Boys	8th Grade			0											0				0					0.00%	0.00%	0.00%	0.00%
Golf	Boys	8th Grade			0											0				0					0.00%	0.00%	0.00%	0.00%
Lacrosse	Boys	8th Grade			0											0				0					0.00%	0.00%	0.00%	0.00%
Rifle	Boys	8th Grade			0											0				0					0.00%	0.00%	0.00%	0.00%
Soccer	Boys	8th Grade			0											0				0					0.00%	0.00%	0.00%	0.00%
Swimming and Diving	Boys	8th Grade			0											0				0					0.00%	0.00%	0.00%	0.00%
Tennis	Boys	8th Grade			0											0				0					0.00%	0.00%	0.00%	0.00%
Track & Field (Indoor)	Boys	8th Grade			0											0				0					0.00%	0.00%	0.00%	0.00%
Track & Field (Outdoor)	Boys	8th Grade			0											0				0					0.00%	0.00%	0.00%	0.00%
Volleyball	Boys	8th Grade			0											0				0					0.00%	0.00%	0.00%	0.00%
Water Polo	Boys	8th Grade			0											0				0					0.00%	0.00%	0.00%	0.00%

School:	Strong	Vincent	HS - 202	27
---------	--------	---------	----------	----

	School: S	trong Vince	nt HS - 202	7						Page 2	- Section 1	: Team Info	ormati	on							LEA: Erie	City SD - 1	105252602				
						TEA	M M	EMBE	RSHIP														COACHE	S & TRAINE	RS		
Sport	Boys/Girls	Level	(As Of The	umber of Par Day Of The Fir eam Competiti	rst Scheduled		ion(s) T ompete				History YYY, e.g. 1955)			otal Numbe petitions Scl Per Seaso	heduled		petitior	umber o ns Playe ason		NUM		ACHES PER 1	[EAM istant			ME SPENT B WITH EACH Trainer 3	
	Boy		Boys	Girls	TOTAL	F	w	S	Year Established ¹	Year of Demotion	Year of Elimination	Year of Reinstatement	F	w s	Tota	I F	w	S	Total			Full Time	1	100.00%	0.00%	0.00%	0.00%
Wrestling	Boys	8th Grade			0										0				0					0.00%	0.00%	0.00%	0.00%
Baseball	Boys	7th Grade			0										0				0					0.00%	0.00%	0.00%	0.00%
Basketball	Boys	7th Grade			0										0				0					0.00%	0.00%	0.00%	0.00%
Bowling	Boys	7th Grade			0										0				0					0.00%	0.00%	0.00%	0.00%
Cross Country	Boys	7th Grade			0										0				0					0.00%	0.00%	0.00%	0.00%
Football	Boys	7th Grade			0										0				0					0.00%	0.00%	0.00%	0.00%
Golf	Boys	7th Grade			0										0				0					0.00%	0.00%	0.00%	0.00%
Lacrosse	Boys	7th Grade			0										0				0					0.00%	0.00%	0.00%	0.00%
Rifle	Boys	7th Grade			0										0				0					0.00%	0.00%		0.00%
	Boys	7th Grade			0										0				0							0.00%	
Soccer	Boys	7th Grade			0										0				0					0.00%	0.00%	0.00%	0.00%
Swimming and Diving	Boys	7th Grade			0										0				0					0.00%	0.00%	0.00%	0.00%
Tennis	Boys	7th Grade			0										0				0					0.00%	0.00%	0.00%	0.00%
Track & Field (Indoor)	Boys	7th Grade			0										0				0					0.00%	0.00%	0.00%	0.00%
Track & Field (Outdoor)					, , , , , , , , , , , , , , , , , , ,														-					0.00%	0.00%	0.00%	0.00%
Volleyball	Boys	7th Grade			0										0				0					0.00%	0.00%	0.00%	0.00%
Water Polo	Boys	7th Grade			0	_									0				0					0.00%	0.00%	0.00%	0.00%
Wrestling	Boys Girls	7th Grade		9	0		Vee							22	0		22		0	1		1		0.00%	0.00%	0.00%	0.00%
Basketball Bowling	Girls	Varsity Varsity		12	9 12		Yes Yes							22 11	22 11		22 11		22 11	1		L		10.00% 0.00%	0.00%	0.00% 0.00%	0.00%
Competitive Spirit	Girls	Varsity		12	0		res							11	0		11		0	L				0.00%	0.00%	0.00%	0.00%
Cross Country	Girls	Varsity		7	7	Yes							9		9	9			9	1				2.00%	0.00%	0.00%	0.00%
Field Hockey	Girls	Varsity		,	0										0				0	÷				0.00%	0.00%	0.00%	0.00%
Golf	Girls	Varsity			0										0				0					0.00%	0.00%	0.00%	0.00%
Gymnastics	Girls	Varsity			0										0				0					0.00%	0.00%	0.00%	0.00%
Lacrosse	Girls	Varsity			0								1		0				0					0.00%	0.00%	0.00%	0.00%
Rifle	Girls	Varsity			0										0				0					0.00%	0.00%	0.00%	0.00%
Soccer	Girls	Varsity		14	14	Yes			1985				18		18	18			18	1		1		5.00%	0.00%	0.00%	0.00%
Softball, Fast Pitch	Girls	Varsity		16	16			Yes					16		16	16			16	1		1		10.00%	0.00%	0.00%	0.00%
Swimming and Diving	Girls	Varsity		7	7		Yes							16	16		12		12	1				2.00%	0.00%	0.00%	0.00%
Tennis	Girls	Varsity			0										0				0					0.00%	0.00%	0.00%	0.00%
Track & Field (Indoor)	Girls	Varsity			0										0				0					0.00%	0.00%	0.00%	0.00%

	And Answer Answer <th></th> <th></th> <th></th> <th></th> <th></th> <th>LFA: Erie</th> <th>City SD - 1</th> <th>.05252602</th> <th></th> <th></th> <th></th> <th></th>																			LFA: Erie	City SD - 1	.05252602				
						TE						innettit											& TRAINE	RS		
												_			Т							CUACHES			ME SPENT BY	EACH
Snort	/Girls	le/	(As Of The	Day Of The Fir	st Scheduled					-		Comp		Schedule	d Co	Total N mpetitio	ns Play		NUN	MBER OF CO	ACHES PER T	EAM			R WITH EACH	
Sport	/s/o	Lev			on)				_	-			Per Sea	ison		Se	ason		He	ead	Assi	stant	Trainer 1	Trainer 2	Trainer 3	Trainer 4
	ā		Boys	Girls	TOTAL	F	w s				Year of Reinstatement	F	w	S Tot	al F	w	s	Total	Full Time	Part Time	Full Time	Part Time	100.00%	0.00%	0.00%	0.00%
Track & Field (Outdoor)	Girls	Varsity		11	11		Ye	s						14 14	ļ 🛛	14		14	1		1		5.00%	0.00%	0.00%	0.00%
Volleyball		Varsity		12	12	Yes						18		18	3 1	8		18	1				0.00%	0.00%	0.00%	0.00%
Water Polo					0									0	_			0					0.00%	0.00%	0.00%	0.00%
Basketball		· · ·		7	,		Yes						22	22		22		22	1				0.00%	0.00%	0.00%	0.00%
Bowling					Ű									0	_			0					0.00%	0.00%	0.00%	0.00%
Competitive Spirit		· · ·			, , , , , , , , , , , , , , , , , , ,			_						0				0					0.00%	0.00%	0.00%	0.00%
Cross Country					Ŭ									0				0					0.00%	0.00%	0.00%	0.00%
Field Hockey Golf					Ŭ									0				0					0.00%	0.00%	0.00%	0.00%
Golf		-			Ŭ									0				0					0.00% 0.00%	0.00% 0.00%	0.00% 0.00%	0.00%
Lacrosse														0				0					0.00%	0.00%	0.00%	0.00%
Rifle					Ŭ									0				0					0.00%	0.00%	0.00%	0.00%
Soccer				11	Ŭ	Yes						14		14		4		14	1				0.00%	0.00%	0.00%	0.00%
Softball, Fast Pitch							Ye	s						12 12			12		1				0.00%	0.00%	0.00%	0.00%
Swimming and Diving	Girls	· · ·			0									0				0					0.00%	0.00%	0.00%	0.00%
Tennis	Girls	Jr Varsity			0									0				0					0.00%	0.00%	0.00%	0.00%
Track & Field (Indoor)	Girls	Jr Varsity			0									0				0					0.00%	0.00%	0.00%	0.00%
Track & Field (Outdoor)	Girls	Jr Varsity			0									0				0					0.00%	0.00%	0.00%	0.00%
Volleyball	Girls	Jr Varsity		9	9	Yes						16		16	5 1	6		16					0.00%	0.00%	0.00%	0.00%
Water Polo	Girls	Jr Varsity			0									0				0					0.00%	0.00%	0.00%	0.00%
Basketball	Girls	Freshman			0									0				0					0.00%	0.00%	0.00%	0.00%
Bowling	Girls	Freshman			0			_						0				0					0.00%	0.00%	0.00%	0.00%
Competitive Spirit	Girls	Freshman			0									0				0					0.00%	0.00%	0.00%	0.00%
Cross Country	Girls	Freshman			0									0				0					0.00%	0.00%	0.00%	0.00%
Field Hockey	Girls	Freshman			0									0				0					0.00%	0.00%	0.00%	0.00%
Golf	Girls	Freshman			0									0				0					0.00%	0.00%	0.00%	0.00%
Gymnastics	Girls	Freshman			0									0				0					0.00%	0.00%	0.00%	0.00%
Lacrosse	Girls	Freshman			0									0				0					0.00%	0.00%	0.00%	0.00%
Rifle	Girls	Freshman			0									0				0					0.00%	0.00%	0.00%	0.00%
Soccer	Girls	Freshman			0									0				0					0.00%	0.00%	0.00%	0.00%
Softball, Fast Pitch	Girls	Freshman			0									0				0					0.00%	0.00%	0.00%	0.00%
Swimming and Diving	Girls	Freshman			0									0				0					0.00%	0.00%	0.00%	0.00%
Tennis	Girls	Freshman			0									0				0					0.00%	0.00%	0.00%	0.00%

	School: S	itrong Vince	nt HS - 202	7						Page 2	- Section 1	: Team Info	ormatio	on							LEA: Erie	e City SD - 1	105252602				
																							COACHE	S & TRAINE	RS		
Sport	s/Girls	evel	(As Of The	Day Of The Fi	rst Scheduled			m					Comp		Scheduled	d Co	Total N mpetitio Se				ABER OF CO	ACHES PER 1	TEAM istant		ENTAGE OF TI LETIC TRAINEI Trainer 2		
	Boy		Boys	Girls	TOTAL	F	w	S II	Year blished ¹	Year of Demotion	Year of Elimination	Year of Reinstatement	F	w	S Tota	al F	w	s	Total	Full Time			T		0.00%	0.00%	0.00%
Track & Field (Indoor)	Girls	Freshman			0										0				0					0.00%	0.00%	0.00%	0.00%
Track & Field (Outdoor)	Girls	Freshman			0										0				0					0.00%	0.00%	0.00%	0.00%
Volleyball	Girls	Freshman			0										0				0					0.00%	0.00%	0.00%	0.00%
Water Polo	Girls	Freshman			0										0				0					0.00%	0.00%	0.00%	0.00%
Basketball	Girls	8th Grade			0										0				0					0.00%	0.00%	0.00%	0.00%
Bowling	Girls	8th Grade			0										0				0					0.00%	0.00%	0.00%	0.00%
Competitive Spirit	Girls	8th Grade			0										0				0					0.00%	0.00%	0.00%	0.00%
Cross Country	Girls	8th Grade			0										0				0					0.00%	0.00%	0.00%	0.00%
Field Hockey	Girls	8th Grade			0										0				0					0.00%	0.00%	0.00%	0.00%
Golf	Girls	8th Grade			0										0				0					0.00%	0.00%	0.00%	0.00%
Gymnastics	Girls	8th Grade			0										0				0					0.00%	0.00%	0.00%	0.00%
Lacrosse	Girls	8th Grade			0										0				0					0.00%	0.00%	0.00%	0.00%
Rifle	Girls	8th Grade			0									_	0				0					0.00%	0.00%	0.00%	0.00%
Soccer	Girls	8th Grade			0										0				0					0.00%	0.00%	0.00%	0.00%
Softball, Fast Pitch	Girls	8th Grade			0									_	0				0					0.00%	0.00%	0.00%	0.00%
Swimming and Diving	Girls	8th Grade			0										0				0					0.00%	0.00%	0.00%	0.00%
Tennis	Girls	8th Grade			0										0				0					0.00%	0.00%	0.00%	0.00%
Track & Field (Indoor)	Girls	8th Grade			0										0		_		0					0.00%	0.00%	0.00%	0.00%
Track & Field (Outdoor)	Girls	8th Grade			0			_						_	0				0					0.00%	0.00%	0.00%	0.00%
Volleyball	Girls	8th Grade			0										0				0					0.00%	0.00%	0.00%	0.00%
Water Polo	Girls	8th Grade			0										0				0					0.00%	0.00%	0.00%	0.00%
Basketball	Girls	7th Grade			0										0				0					0.00%	0.00%	0.00%	0.00%
Bowling	Girls	7th Grade			0										0				0					0.00%	0.00%	0.00%	0.00%
Competitive Spirit	Girls	7th Grade			0										0				0					0.00%	0.00%	0.00%	0.00%
Cross Country	Girls	7th Grade			0										0				0					0.00%	0.00%	0.00%	0.00%
Field Hockey	Girls	7th Grade			0										0				0					0.00%	0.00%	0.00%	0.00%

2012 - 2013 School Year

	School: St	trong Vince	ent HS - 2027	7						Page 2	- Section 1	: Team Info	rmati	on		
						TEA	AM M	EMBE	ERSHIP							
Sport	Boys/Girls	Level	(As Of The I	umber of Part Day Of The First eam Competitio	st Scheduled		son(s) T Compete				History YYY, e.g. 1955)			petition	umber o ns Schec Season	
	Bc		Boys	Girls	TOTAL	F	w	s	Year Established ¹	Year of Demotion	Year of Elimination	Year of Reinstatement	F	w	S	Total
Golf	Girls	7th Grade			0										$\overline{\Box}'$	0
Gymnastics	Girls	7th Grade			0											0
Lacrosse	Girls	7th Grade			0											0
Rifle	Girls	7th Grade			0											0
Soccer	Girls	7th Grade			0											0
Softball, Fast Pitch	Girls	7th Grade			0											0
Swimming and Diving	Girls	7th Grade			0											0
Tennis	Girls	7th Grade			0											0
Track & Field (Indoor)	Girls	7th Grade			0										\Box'	0
Track & Field (Outdoor)	Girls	7th Grade			0											0
Volleyball	Girls	7th Grade			0											0
Water Polo	Girls	7th Grade			0											0
Enter Additional Team(s) Below:			\overline{u}		0	$\overline{\mathcal{U}}$	$\overline{\mathcal{U}}$		\overline{um}	um	\overline{uu}	UIII	\overline{V}			0
	╢────┦	j	/ /		0						<u> </u>				′	0
					0										\square'	0

¹ For initial submission and for interscholastic athletic teams that were newly established.

					LEA: Erie	City SD - 1	05252602				
							COACHES	& TRAINE	RS		
		mber o s Playe		NUM	1BER OF COA	ACHES PER T	EAM	_		ME SPENT BY R WITH EACH	-
	364	5011		He	ad	Assis	stant	Trainer 1	Trainer 2	Trainer 3	Trainer 4
F	w	S	Total	Full Time	Part Time	Full Time	Part Time	100.00%	0.00%	0.00%	0.00%
			0					0.00%	0.00%	0.00%	0.00%
			0					0.00%	0.00%	0.00%	0.00%
			0					0.00%	0.00%	0.00%	0.00%
			0					0.00%	0.00%	0.00%	0.00%
			0					0.00%	0.00%	0.00%	0.00%
			0					0.00%	0.00%	0.00%	0.00%
			0					0.00%	0.00%	0.00%	0.00%
			0					0.00%	0.00%	0.00%	0.00%
			0					0.00%	0.00%	0.00%	0.00%
			0					0.00%	0.00%	0.00%	0.00%
			0					0.00%	0.00%	0.00%	0.00%
			0					0.00%	0.00%	0.00%	0.00%
(1)	111		$\overline{//}$	UUU	$\overline{(1111)}$	()()()	VIII	\overline{VUU}	()))))	(1111)	(1111)
			0					0.00%	0.00%	0.00%	0.00%
			0					0.00%	0.00%	0.00%	0.00%
			0					0.00%	0.00%	0.00%	0.00%
			0					0.00%	0.00%	0.00%	0.00%
			0					0.00%	0.00%	0.00%	0.00%


Page 2 - Team Information

2012 - 2013 School Year

School: Strong Vincent HS - 2027

Page 3 - Section 1: Financial Information

							ATHLET	IC EXPENDI	TURES			
			Ē			s	CHOOL'S ANNU	JAL EXPENDITU	JRES FOR EACH	TEAM		
Team	Boys/Girls	Level	Total Annual Team Expenditures	Travel ¹	Uniforms ²	Supplies and Equipment ³	Facilities ⁴	Other	pe	ing Staff Compe r Sport per Sea	son	Co
									Fall	Winter	Spring	
			Totals	\$16,082.00	\$2,550.00	\$5,200.00	\$990.00	\$20,422.00	\$62,656.00	\$56,804.00	\$37,909.00	
Baseball	Boys	Varsity	\$15,508.00	\$1,154.00	\$1,000.00	\$900.00		\$1,206.00			\$11,248.00	
Basketball	Boys	Varsity	\$17,335.00	\$1,154.00		\$625.00		\$1,608.00		\$13,948.00		-N
Bowling	Boys	Varsity	\$0.00	<u></u>	ć100.00			ć 100.00	¢2.450.00			-
Cross Country Football	Boys	Varsity	\$4,450.00	\$800.00	\$100.00	¢000.00		\$400.00	\$3,150.00			-
Golf	Boys	Varsity	\$24,435.00	\$2,500.00		\$800.00		\$1,675.00	\$19,460.00			-N
	Boys	Varsity	\$3,150.00						\$3,150.00			-\
Lacrosse Rifle	Boys Boys	Varsity Varsity	\$0.00 \$0.00									
Soccer		Varsity		\$1.154.00		\$550.00		\$1.20£.00	\$8.224.00			-
Swimming and Diving	Boys Boys	Varsity	\$11,234.00	\$1,154.00	\$225.00	\$100.00		\$1,206.00	\$8,324.00			-
Tennis	Boys	Varsity	\$2,484.00 \$2,756.00	\$1,154.00	Ş225.00	\$100.00		\$1,005.00		\$2,756.00		-1
Track & Field (Indoor)	Boys	Varsity	\$2,758.00							\$2,750.00		-
Track & Field (Outdoor)	Boys	Varsity	\$11,926.00	\$1,154.00	\$300.00	\$450.00		\$1,135.00			\$8,887.00	-N
Volleyball	Boys	Varsity	\$11,920.00	\$1,154.00	\$300.00	\$450.00		Ş1,133.00			Ş0,007.00	-1/
Water Polo	Boys	Varsity	\$0.00									-
Wrestling	Boys	Varsity	\$13,609.00	\$800.00		\$225.00		\$1,336.00		\$11,248.00		-
Baseball	Boys	Jr Varsity	\$15,609.00	\$800.00		\$225.00		\$490.00		\$11,246.00		-1/
Basketball	Boys	Jr Varsity	\$5,283.00					\$784.00		\$4,499.00		-
Bowling	Boys	Jr Varsity	\$3,283.00					\$784.00		\$4,499.00		
Cross Country	Boys	Jr Varsity	\$0.00									-N
Football	Boys	Jr Varsity	\$9,971.00	\$800.00				\$735.00	\$8,436.00			-1/
Golf	Boys	Jr Varsity	\$0.00	\$800.00				<i>J133.</i> 00	, ,,,,,,,,,,,,,,,,,,,,,,,,,,,,,,,,,,,			+
Lacrosse	Boys	Jr Varsity	\$0.00									Ň
Rifle	Boys	Jr Varsity	\$0.00									-N
Soccer	Boys	Jr Varsity	\$0.00									
Swimming and Diving	Boys	Jr Varsity	\$0.00									
Tennis	Boys	Jr Varsity	\$0.00									N
Track & Field (Indoor)	Boys	Jr Varsity	\$0.00									
Track & Field (Outdoor)	Boys	Jr Varsity	\$0.00									\mathbb{N}
Volleyball	Boys	Jr Varsity	\$0.00									-1/-
Water Polo	Boys	Jr Varsity	\$0.00									Ż
Wrestling	Boys	Jr Varsity	\$0.00									
Baseball	Boys	Freshman	\$0.00									
Basketball	Boys	Freshman	\$918.00	\$450.00				\$468.00				
Bowling	Boys	Freshman	\$0.00	,				,				
Cross Country	Boys	Freshman	\$0.00									
Football	Boys	Freshman	\$1,400.00	\$500.00				\$900.00				
Golf	Boys	Freshman	\$0.00					700000				-1/
Lacrosse	Boys	Freshman	\$0.00									
Rifle	Boys	Freshman	\$0.00									
Soccer	Boys	Freshman	\$0.00									
Swimming and Diving	Boys	Freshman	\$0.00								1	
Tennis	Boys	Freshman	\$0.00									
Track & Field (Indoor)	Boys	Freshman	\$0.00									
Track & Field (Outdoor)	Boys	Freshman	\$0.00									
Volleyball	Boys	Freshman	\$0.00									
· · ·	· · ·	· · ·	,	IL	1	1	1		1	1	<u> </u>	`_ _``




2012 - 2013 School Year

School: Strong Vincent HS - 2027

Page 3 - Section 1: Financial Information

ΔΤΗΙ	FTIC	FXPFN	IDITURES	

Water ploiPresimaTotals\$33.082.00\$32.000\$39.000\$29.02.00\$28.28.00\$58.88.00\$59.88.00\$50				E			S	CHOOL'S ANNI	JAL EXPENDITU	RES FOR EACH	TEAM		
Water PoloPortels\$5:002.0\$5:200.0\$5:200.0\$20000\$2002.00\$5:200.00\$5:2	Team	Boys/Girls	Level	Total Annual Tea Expenditures	Travel ¹	Uniforms ²		Facilities ⁴	Other				Cc
WretlingBoysFreshman50.00Image: Solid state of the solid						40.550.00	AT 000 00	4000.00	400,400,00			Spring	
WrestlingBoysFesthanalS000Image: S000Image: S	Water Polo	Pove	Freehman		\$16,082.00	\$2,550.00	\$5,200.00	\$990.00	\$20,422.00	\$62,656.00	\$56,804.00	\$37,909.00	
BaskelalBy: BaskelalBit GadeS0.00Image Bit Bit Bit GadeS0.00Image Bit													-N
Basketball Boys Eth Grade S0.00 Image: Construct of the state of the s	-												-N
Bowing Boys Bun Grade Statu Image: Construction of the status of													
Cross Country Boys Eth Grade S0.00 Image: Constraint of the state of t													-
Fotball Boys 8th Grade Stool Image: Constraint of the stool Image:	-												
Golf Boys 8th Grade \$30.00 Image: constraint of the state	-												-1
Lacrosse Boys Bth Grade \$000 Image: Constraint of the state of the sta													-
Bille Boys Bh Grade Socor Image: Constraint of the state		-											
Soccer Boys 8th Grade Summing and Diving Boys 8th Grade Su00 Image: Constraint of the													
Swimming and Diving Boys 8th Grade \$30.00 Image: Constraint of the state of the sta													
Tennis Boys 8th Grade \$0.00 Image: constraint of the state of the stat													-
Track & Field (Indoor) Boys 8th Grade \$0.00 Image: Control of the state of the stat													
Track & Field (Outdoor) Boys Bth Grade \$0.00 Image: Constraint of the state of the													-1/
VolleyballBoys8th Grade\$0.00 </th <th></th> <th>N</th>													N
Water Polo Boys Bth Grade \$0.00 Image: Constraint of the state of the													
Wrestling Boys 8th Grade \$0.00 Image: constraint of the state of the s	-												Ż
Baseball Boys 7th Grade \$0,00 Image: Construct of the state of the sta													
BasketballBoys7th Grade\$0.00Image: Construct of the second sec	-												\neg
Bowling Boys 7th Grade \$0.00 Image: construct of the state of the stat													
Cross CountryBoys7th Grade\$0.00Image: constraint of the state of the s													
Football Boys 7th Grade \$0,00 Image: constraint of the state of the st													
Golf Boys 7th Grade \$0.00 Image: constraint of the state	-												
LacrosseBoys7th Grade\$0.00Image: constraint of the second seco													-N
Rifle Boys 7th Grade \$0.00 Image: constraint of the state													N
SoccerBoys7th Grade\$0,00Image: constraint of the systemImage: constraint of the systemSwimming and DivingBoys7th Grade\$0,00Image: constraint of the systemImage: constraint of the systemImage: constraint of the systemTennisBoys7th Grade\$0,00Image: constraint of the systemImage: constraint of the systemImage: constraint of the systemTrack & Field (Indoor)Boys7th Grade\$0,00Image: constraint of the systemImage: constraint of the systemImage: constraint of the systemTrack & Field (Outdoor)Boys7th Grade\$0,00Image: constraint of the systemImage: constraint of the systemImage: constraint of the systemVolleyballBoys7th Grade\$0,00Image: constraint of the systemImage: constraint of the systemImage: constraint of the systemWater PoloBoys7th Grade\$0,00Image: constraint of the system\$1,154.00Image: constraint of the systemImage: constraint of the systemBowlingGirlsVarsity\$1,000Image: constraint of the system\$1,154.00Image: constraint of the system\$13,948.00Conse CountryGirlsVarsity\$3,000Image: constraint of the system\$3,150.00Image: constraint of the system\$3,150.00Field HockeyGirlsVarsity\$0,00Image: constraint of the system\$3,000Image: constraint of the system\$3,150.00GolfGirlsVarsity\$0,00Image: constraint of the system\$0,000<													
Swimming and DivingBoys7th Grade\$0.00Image: state													
TennisBoys7th Grade\$0.00Image: state s													N
Track & Field (Indoor)Boys7th Grade\$0.00Image: Solar set of the set o													N
Track & Field (Outdoor)Boys7th Grade\$0.00Image: style st													N
Volleyball Boys 7th Grade \$0.00 Image: Constraint of the state of the													N
Water PoloBoys7th Grade\$0.00Image: constraint of the state of the stat													
WrestlingBoys7th Grade\$0.00Image: Second	-												
BasketballGirlsVarsity\$16,710.00\$1,154.00\$1,608.00\$1,608.00\$13,948.00BowlingGirlsVarsity\$4,140.00\$0.00\$990.00\$990.00\$3,150.00Competitive SpiritGirlsVarsity\$0.00\$100.00\$000\$300.00\$3,150.00Cross CountryGirlsVarsity\$0,00\$100.00\$100.00\$300.00\$3,150.00\$000Field HockeyGirlsVarsity\$0,00\$100.00 </th <th></th>													
BowlingGirlsVarsity\$4,140.00\$990.00\$990.00\$3,150.00Competitive SpiritGirlsVarsity\$0.00\$100.00\$300.00\$3,150.00Cross CountryGirlsVarsity\$3,550.00\$100.00\$100.00\$300.00\$3,150.00\$3,150.00Field HockeyGirlsVarsity\$0.00\$100.00\$100.00\$100.00\$300.00\$3,150.00\$100.00GolfGirlsVarsity\$0.00\$0.00\$100.00\$1	-				\$1,154.00				\$1,608.00		\$13,948.00		
Competitive SpiritGirlsVarsity\$0.00Image: Construction of the state of								\$990.00					
Cross Country Girls Varsity \$3,550.00 \$100.00 \$300.00 \$3,150.00 \$ Field Hockey Girls Varsity \$0.00 \$													
Field HockeyGirlsVarsity\$0.00Image: Constraint of the state of the sta		Girls				\$100.00			\$300.00	\$3,150.00			
Golf Girls Varsity \$0.00 Image: Constraint of the state o	-	Girls											
Gymnastics Girls Varsity \$0.00 Image: Constraint of the second sec	-	Girls											N
	Gymnastics	Girls											
	Lacrosse	Girls	Varsity	\$0.00									
Rifle Girls Varsity \$0.00	Rifle	Girls											
Soccer Girls Varsity \$11,080.00 \$200.00 \$350.00 \$1,206.00 \$8,324.00	Soccer	Girls	Varsity		\$1,000.00	\$200.00	\$350.00		\$1,206.00	\$8,324.00			N
		Girls										\$8,887.00	
Swimming and Diving Girls Varsity \$3,006.00 \$100.00 \$150.00 \$2,756.00						\$100.00					\$2,756.00		N
Tennis Girls Varsity \$3,150.00 \$3,150.00		Girls	Varsity							\$3,150.00			




2012 - 2013 School Year

School: Strong Vincent HS - 2027

Page 3 - Section 1: Financial Information

	TIC EV		DITURES
AIRLE		VE EINI'	JIIUNES

			E	SCHOOL'S ANNUAL EXPENDITURES FOR EACH TEAM									
Team	Boys/Girls	Level	Total Annual Team Expenditures	Travel ¹	Uniforms ²	Supplies and Equipment ³	Eacilities 7		Coaching Staff Compensation per Sport per Season			Co	
									Fall	Winter	Spring		
			Totals	\$16,082.00	\$2,550.00	\$5,200.00	\$990.00	\$20,422.00	\$62,656.00	\$56,804.00	\$37,909.00		
Track & Field (Indoor)	Girls	Varsity	\$0.00		4000.00	4050.00		4=00.00			40.007.00	-	
Track & Field (Outdoor)	Girls Girls	Varsity	\$9,937.00	Ć1 151 00	\$300.00	\$250.00		\$500.00	ć5 542 00		\$8,887.00	- `	
Volleyball Water Polo	Girls	Varsity	\$8,271.00	\$1,154.00	\$225.00	\$300.00		\$1,080.00	\$5,512.00			-N	
Basketball	Girls	Varsity Jr Varsity	\$0.00 \$4,499.00							\$4,499.00		-	
Bowling	Girls	Jr Varsity	\$4,499.00							\$4,499.00		-N	
Competitive Spirit	Girls	Jr Varsity	\$0.00									-	
Cross Country	Girls	Jr Varsity	\$0.00										
Field Hockey	Girls	Jr Varsity	\$0.00								<u> </u>		
Golf	Girls	Jr Varsity	\$0.00									Ż	
Gymnastics	Girls	Jr Varsity	\$0.00									N	
Lacrosse	Girls	Jr Varsity	\$0.00									Ż	
Rifle	Girls	Jr Varsity	\$0.00									Ŕ	
Soccer	Girls	Jr Varsity	\$784.00					\$784.00				N	
Softball, Fast Pitch	Girls	Jr Varsity	\$790.00					\$790.00				N	
Swimming and Diving	Girls	Jr Varsity	\$0.00									N	
Tennis	Girls	Jr Varsity	\$0.00									N	
Track & Field (Indoor)	Girls	Jr Varsity	\$0.00									N	
Track & Field (Outdoor)	Girls	Jr Varsity	\$0.00									N	
Volleyball	Girls	Jr Varsity	\$0.00									K	
Water Polo	Girls	Jr Varsity	\$0.00										
Basketball	Girls	Freshman	\$0.00									N	
Bowling	Girls	Freshman	\$0.00									N	
Competitive Spirit	Girls	Freshman	\$0.00									\mathbb{N}	
Cross Country	Girls	Freshman	\$0.00										
Field Hockey	Girls	Freshman	\$0.00									N	
Golf	Girls	Freshman	\$0.00										
Gymnastics	Girls	Freshman	\$0.00									N	
Lacrosse	Girls	Freshman	\$0.00									N	
Rifle	Girls	Freshman	\$0.00									N	
Soccer	Girls	Freshman	\$0.00									N	
Softball, Fast Pitch	Girls	Freshman	\$0.00									-N	
Swimming and Diving	Girls	Freshman	\$0.00								<u> </u>		
Tennis	Girls	Freshman	\$0.00										
Track & Field (Indoor)	Girls	Freshman	\$0.00								L	-	
Track & Field (Outdoor)	Girls	Freshman	\$0.00										
Volleyball	Girls	Freshman	\$0.00									-	
Water Polo	Girls	Freshman	\$0.00									-	
Basketball	Girls	8th Grade	\$0.00									-	
Bowling	Girls	8th Grade	\$0.00									-	
Competitive Spirit	Girls	8th Grade	\$0.00									-	
Cross Country Field Hoskey	Girls Girls	8th Grade	\$0.00									-	
Field Hockey Golf	Girls	8th Grade 8th Grade	\$0.00									-	
	Girls	8th Grade 8th Grade	\$0.00									-	
Gymnastics	Girls	8th Grade 8th Grade	\$0.00									-	
Lacrosse	Girls	8th Grade 8th Grade	\$0.00									-N	
Rifle	GILIS	our Grade	\$0.00								<u> </u>		



2012 - 2013 School Year

School: Strong Vincent HS - 2027

Page 3 - Section 1: Financial Information

ATHL	FTIC	FXPFN	NDITU	IRFS

							AINLEI					
			E			S	CHOOL'S ANNU	JAL EXPENDITU	RES FOR EACH	TEAM		
Team	Boys/Girls	Level	Total Annual Team Expenditures	Travel ¹	Uniforms ²	Supplies and Equipment ³	Facilities ⁴	Other	Coaching Staff Compensation per Sport per Season			Ca
									Fall	Winter	Spring	Т
			Totals	\$16,082.00	\$2,550.00	\$5,200.00	\$990.00	\$20,422.00	\$62,656.00	\$56,804.00	\$37,909.00	
Soccer	Girls	8th Grade	\$0.00									N
Softball, Fast Pitch	Girls	8th Grade	\$0.00									T
Swimming and Diving	Girls	8th Grade	\$0.00									ľ
Tennis	Girls	8th Grade	\$0.00									R
Track & Field (Indoor)	Girls	8th Grade	\$0.00									N
Track & Field (Outdoor)	Girls	8th Grade	\$0.00									Ъ
Volleyball	Girls	8th Grade	\$0.00									N
Water Polo	Girls	8th Grade	\$0.00									T
Basketball	Girls	7th Grade	\$0.00									ľ
Bowling	Girls	7th Grade	\$0.00									ľ
Competitive Spirit	Girls	7th Grade	\$0.00									R
Cross Country	Girls	7th Grade	\$0.00									ħ
Field Hockey	Girls	7th Grade	\$0.00									ľ
Golf	Girls	7th Grade	\$0.00									R
Gymnastics	Girls	7th Grade	\$0.00									T
Lacrosse	Girls	7th Grade	\$0.00									ľ
Rifle	Girls	7th Grade	\$0.00									k
Soccer	Girls	7th Grade	\$0.00									R
Softball, Fast Pitch	Girls	7th Grade	\$0.00									ľ
Swimming and Diving	Girls	7th Grade	\$0.00									k
Tennis	Girls	7th Grade	\$0.00									R
Track & Field (Indoor)	Girls	7th Grade	\$0.00									ħ
Track & Field (Outdoor)	Girls	7th Grade	\$0.00									ľ
Volleyball	Girls	7th Grade	\$0.00									R
Water Polo	Girls	7th Grade	\$0.00									N
Enter Additional Team(s) Below:	((((((((((((((((((((((((((((((((((((\overline{M}	VIIIII	V U U U	VIIII	$\overline{(1111)}$	MM	VIIII	VIIII	VIIII	VIIII	
			\$0.00									N
			\$0.00									R
			\$0.00									1
			\$0.00									\mathbf{h}
			\$0.00									R

¹ Travel (transportation, housing furnished during travel & per diem dining allowances).


Purchase and/or Replacement of Athletic Uniforms (clothing for practice & competition).

³ Purchase and/or Replacement of Equipment and Supplies.

⁴ Expenditures for Construction, Renovation, Maintenance, Rental, Expansion and Repair of Athletic Facilities.

Note: For a facility shared by multiple teams, calculate per team cost by dividing total facility expenditures by number of teams using facility or by using the percentage of time used by each team.

⁵ Non-school funding will be reportable in 2014 (2013 - 2014 school year).



2012 - 2013 School Year

School: Strong Vincent HS - 2027

Page 4 - Section 1: Comments

LEA: Erie City SD - 105252602

Please Provide All Applicable Comments Below
For Best Results, Compose In A Word Processor, Copy And Paste To The Formula Bar Above, Then Press Enter. Input Is Limited To 100 Characters
The following sports Travel together and costs only reflect under boys sport. Cross Country Track and Field Gwimming and Diving
The following JV/Varsity teams travel as on unit and transportation costs reflect under the varsity sport. Boys soccer Birls soccer Boys basketball Birls Basketball Boys Baseball Birls Softball
V or assistant coaches work with and coach 9th grade teams where needed. Boys Basketball Pootball